

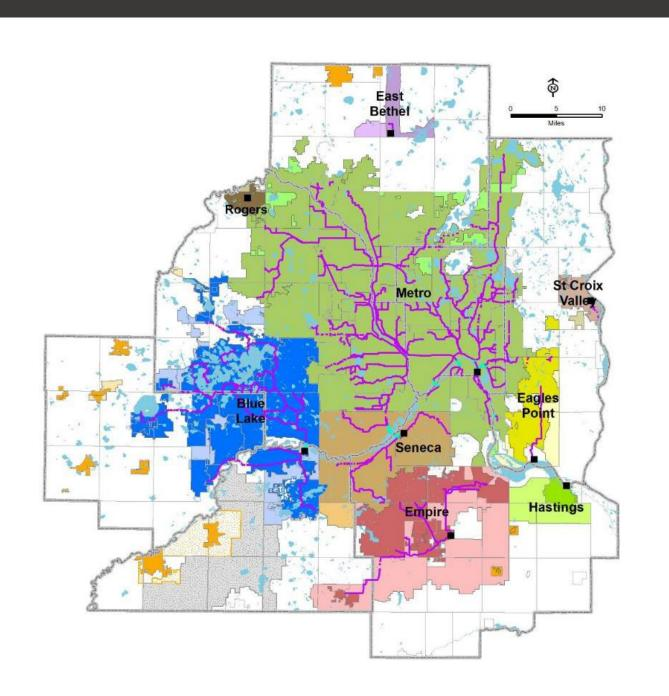
Pilot Private Property I/I Grant Program

Equity Advisory Committee

May 16, 2023



Met Council wastewater system





Protects public health and safety



Protects the environment



Fosters the economic growth of the region

WHO WE SERVE

- 7-county twin cities metro area
- 111 communities
- 2,800,000+ people

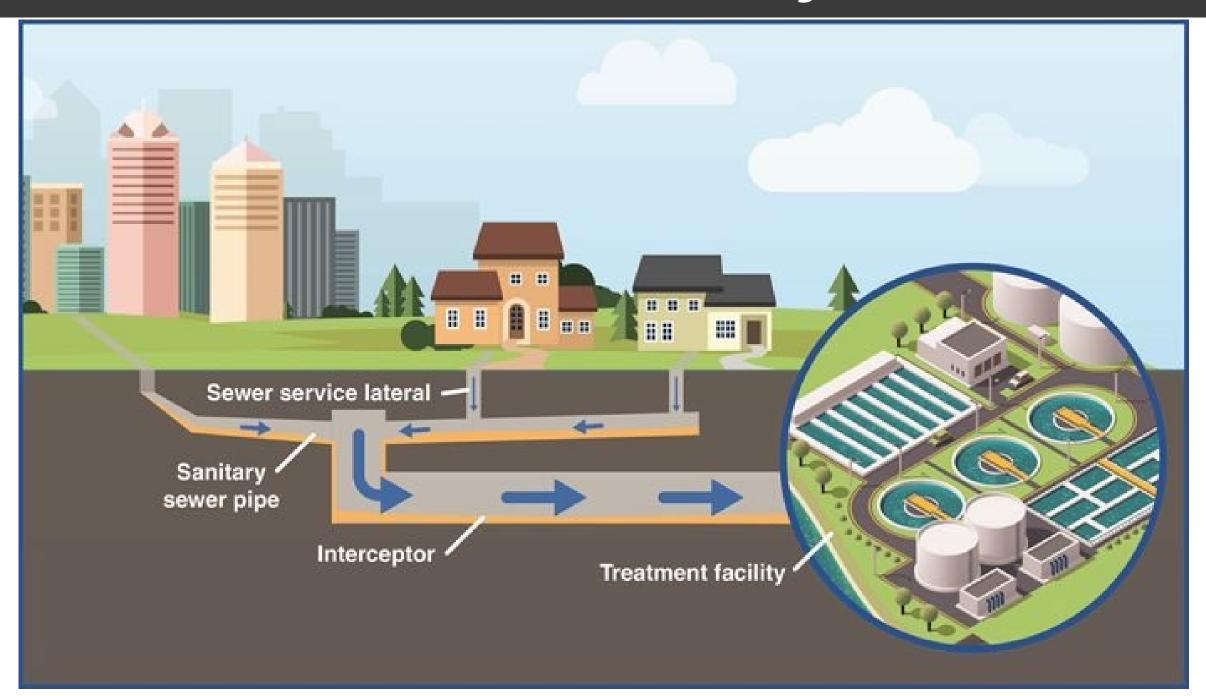
OUR FACILITIES

- 9 wastewater treatment plants
- **61** pump or lift stations
- **640** miles of interceptors
- 250 million gallons per day (avg)

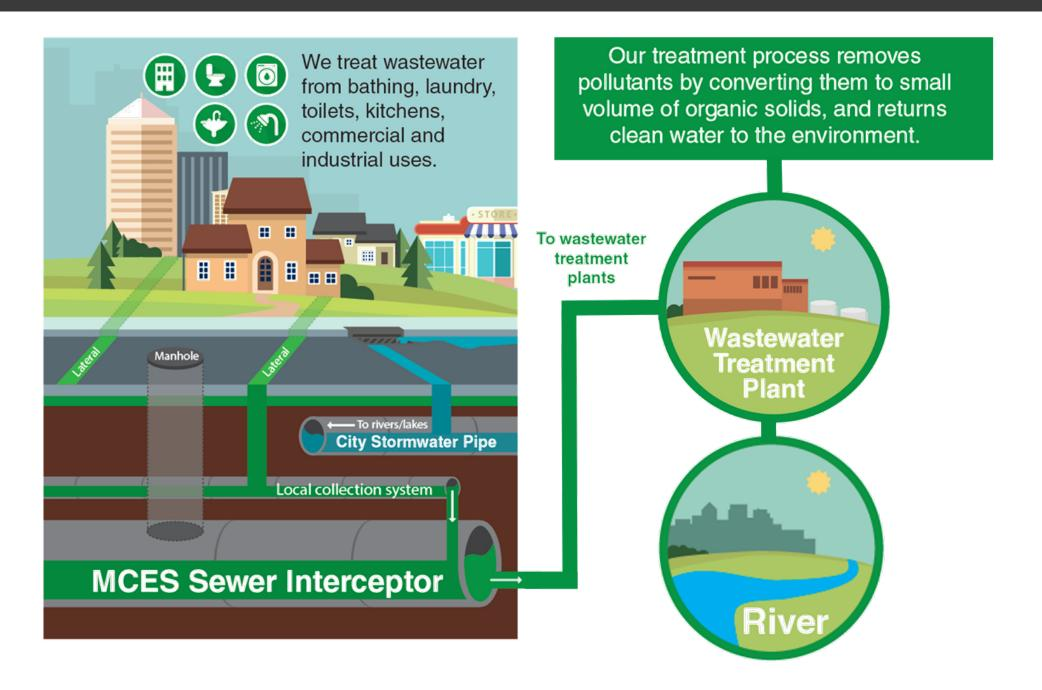
OUR ORGANIZATION

- 600+ employees
- \$7 billion in valued assets
- \$150 million/year capital program

The wastewater collection system



Regional and Local Wastewater System



Communities
Served are
Customers &
Partners

Metropolitan Council

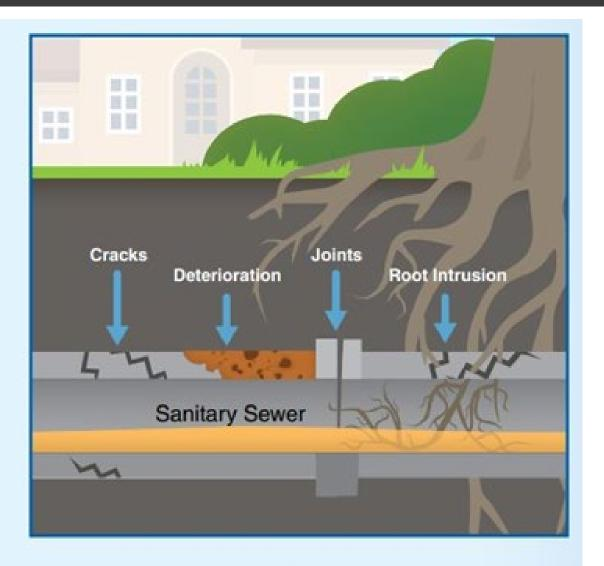
1987 Superstorm - Blue Lake Siphon Washout



What is Inflow & Infiltration?



Inflow is clear water that quickly enters the wastewater system after rainfall events from sources such as sewer cleanouts, sump pumps, gutters, building foundation drains, and broken maintenance hole covers.



Infiltration is clear water that gradually enters the wastewater system below ground through cracks and openings in sewer service lines and joints, and public sewer mains and deteriorated maintenance holes.

Metropolitan Council

How do we fix it?

Ongoing Maintenance

- Separating the wastewater system from the stormwater system (complete)
- Inspecting and repairing the regional infrastructure (ongoing)
- Inspecting and repairing city-owned infrastructure (underway since 2004 with shared funding)
- Repairing private service laterals (needs attention)



I/I Mitigation Program Results



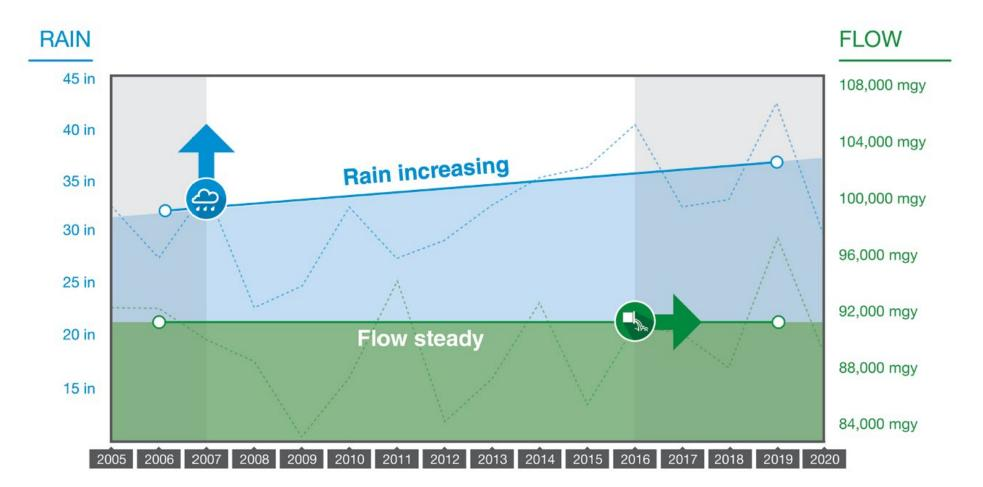
Regional population increased 12% 2005-2020

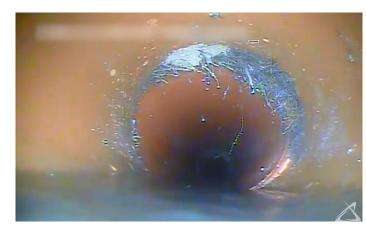


Average precipitation increased 2005-2020



Average flow steady 2005-2020







Key to public and environmental health, and wastewater affordability.

And More Results





Key Results

- Metropolitan Council has been able to defer capacity improvements, estimated at \$1B, that would have been required had I/I not been addressed.
- Regional population has increased by 12% between 2005 – 2019 which has been accommodated within the existing regional collection system, despite increase in annual precipitation.
- Wastewater rates are competitive and are below national average.



Communities Impacted By I/I*

81 COMMUNITIES

Apple Valley Arden Hills Bayport Birchwood Blaine Bloomington **Brooklyn Center** Brooklyn Park

Carver Centerville Chanhassen Chaska

Columbia Heights

Crystal Dayton Deephaven Eagan **Eden Prairie**

Fdina

Elko-New Market

Excelsion Farmington Forest Lake

Fridley

Golden Valley Greenwood

Hastings

Hopkins

Inver Grove Heights

Lakeville I auderdale Lexinaton Lilydale Lino Lakes Little Canada

Long Lake Mahtomedi Maple Grove Maple Plain

Maplewood Medicine Lake

Medina Mendota

Mendota Heights

Minneapolis Minnetonka

Minnetonka Beach

Mound

Mounds View **New Brighton**

New Hope Newport

North St. Paul Oak Park Heights

Oakdale Orono

Osseo Plymouth

Prior Lake Ramsev

Robbinsdale Rosemount

Roseville Savage

Shoreview

Shorewood South St. Paul

Spring Park

St. Anthony

St. Bonifacius St. Louis Park

St. Paul

St. Paul Park

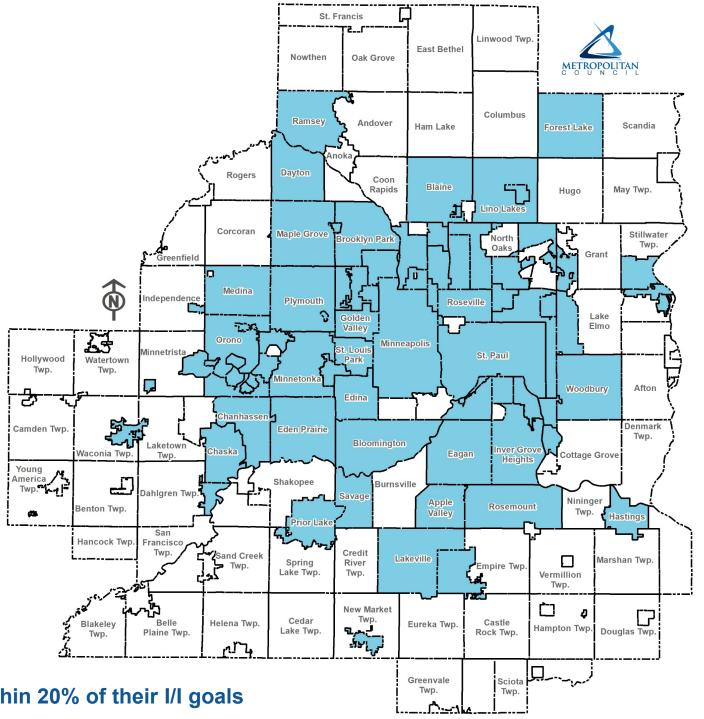
Stillwater Tonka Bay

Vadnais Heights

Waconia Wayzata West St. Paul

White Bear Township

Woodbury



^{*}Communities have either 1) Exceeded their I/I goals or 2) Come within 20% of their I/I goals

Previous PPII Grant Programs

Foundation Drain Disconnection & Service Line Repair – 2008

- \$800,000
- Funded through Metropolitan Environmental Partnership and Twin City Water Quality Initiative
- 4 participating communities

Foundation Drain Grant: 50% up to \$1000
Service Line Grant: 50% up to \$2000

Private Property Grant Program – 2013 - 2014

- \$1 million
- Funded through the Clean Water Land & Legacy Amendment
- 11 participating communities

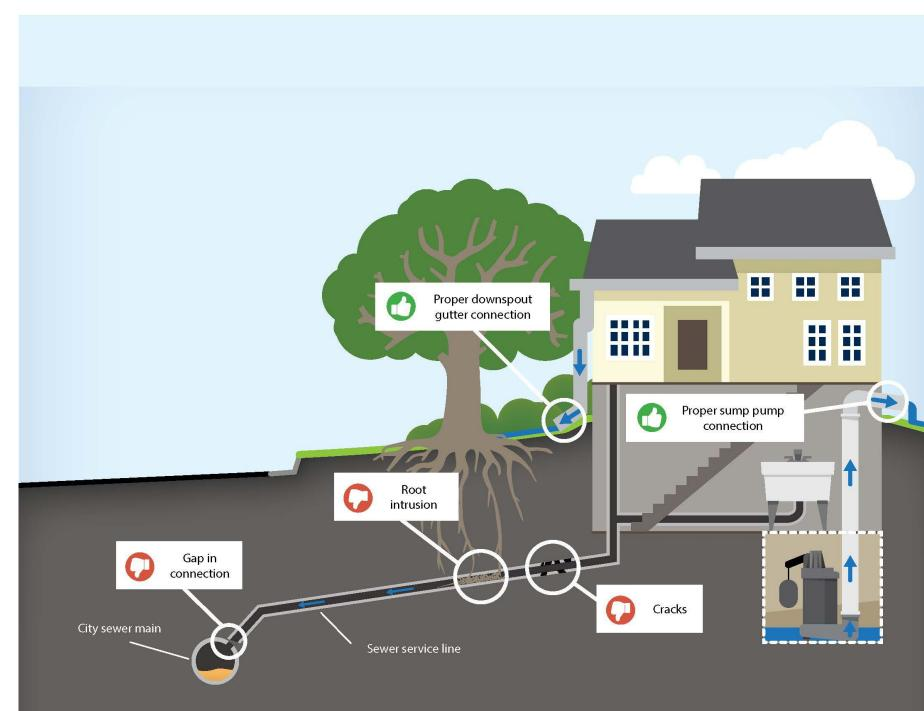
Grant:

1/3 of actual, reasonable and verifiable repair costs, limited to \$2,000/project.



A Need for Private Property I/I Funding

- Met Council previously did not have authority to use its own revenues to assist cities with private property I/I programs.
- The cost to repair or replace a private service lateral ranges can be as much as \$8,000 or more.
- State bond funds cannot be used for private property investigation nor improvements.
- Multiple attempts to obtain State Clean Water Legacy funding was only successful once in 2013, resulting in an unreliable and inconsistent funding source for property owners to investigate and repair private service laterals.



2023 Private Property Grant Program



Topics for Discussion

- Eligible work
- Reimbursement structure
- Administration processes
 - Community
 - Resident
- Tax Implications
- Equity component

Task Force Directions



Work

- Eligible Work:
 - Private lateral repair and/or replacement
 - Foundation drain disconnections & rerouting sump pump to outdoors
 - Lateral televising and cleaning costs if:
 - Applicant meets equity need
 - TV and cleaning result in repair or replacement of sewer lateral
- Reimbursement 50% of eligible costs up to \$5,000
- Cap at \$TBD

Task Force Directions, cont'd



Eligibility

 Municipalities exceeding their I/I goals or are within 20% of their goals

Taxable Income

- Goal No taxable income for resident
- Option for municipalities to pay for repair work
- Does not remove residents from other programs

Ideas for equitable distribution



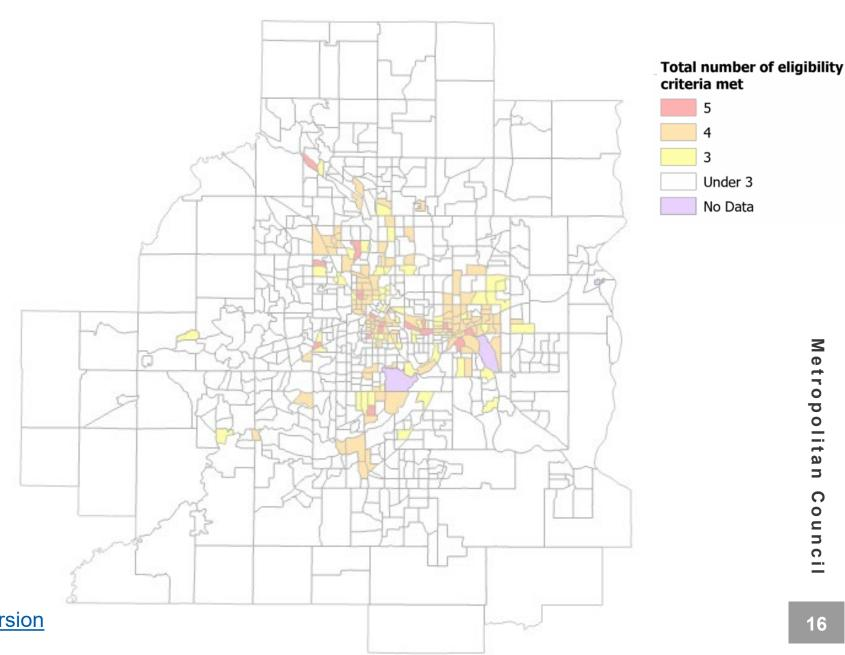
Flexibility allows participating municipalities to use funds in different ways....

- Balance goals of resident financial support and environmental benefits of I/I mitigation
- Street reconstruction/improvement projects
- Point-of-Sale assistance
- Single resident, any location within community
- Areas known for I/I or higher potential of I/I
- Sump pump disconnections
- Shared lateral/mains

HF - 1514

Affordability Criteria

- 1. 20 percent or more of the residents have income below the federal poverty thresholds:
- 2. the tract has a United States Centers for Disease Control and Prevention Social Vulnerability Index greater than 0.80;
- 3. the upper limit of the lowest quintile of household income is less than the state upper limit of the lowest quintile;
- 4. the housing vacancy rate is greater than the state average; or
- 5. the percent of the population receiving Supplemental Nutrition Assistance Program (SNAP) benefits is greater than the state average



Under 3

No Data

Communication Requests



Requests:

- Providing program details and benefits
- One-pager about the program to send to residents and post on website
- Procedure guide to explain the application process
- More general information about I/I
- Language for inclusion in a letter that clearly states the requirements
- General outreach materials and a website. Application site or forms

Next Steps - Task Force Timeline



Milestones

November 2022 Chair Recommends Membership

January 2023 First Meeting of Private Property I/I (PPII) Task Force

Late May 2023 Final Task Force Recommendation Report

June 2023 PPII Grant Program Developed

August 2023 PPII Grant Program Approved by Council

September 2023 Public Hearing

October 2023 Public Outreach and Program Notification

January 2024 PPII Grant Applications Accepted



Wendy Wulff

Council Member, District 16 Metropolitan Council

