



March 28th, 2024











### **Today's Topics**

- Project Update
- Consent Business
- Non-consent Business
- Committee Discussion
- Announcements
- Public Invitation



### **Project Office Update**

# 5th Street and K-Tel Drive at grade crossing in Hopkins/Minnetonka






# 17th Avenue Roadway and Sidewalk Construction near Shady Oak Station in Hopkins






#### Trail Overpass at Beltline Boulevard Station in St. Louis Park





## **West Vertical Circulation Tower Construction at West Lake Street Station in Minneapolis**





# **East Vertical Circulation Tower at West Lake Street Station in Minneapolis**

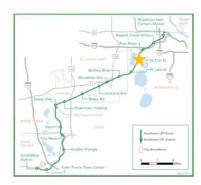





West Heading sheet injection sealing, Kenilworth LRT Tunnel

in Minneapolis






#### Shotcrete installation, Kenilworth LRT Tunnel in Minneapolis






# West Heading Leveling Slab, Kenilworth LRT Tunnel in Minneapolis

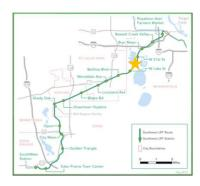




East Lift Station Excavation, Kenilworth LRT Tunnel in

**Minneapolis** 





East Heading, Kenilworth LRT Tunnel in Minneapolis





#### **OCS Shield Installation, Burnham Road Bridge in Minneapolis**





Mesh Panel Installation and Curtain Wall Construction at Bryn Mawr Station Vertical Circulation Tower in Minneapolis






Bryn Mawr Station Vertical Circulator and Pedestrian Bridge in

**Minneapolis** 







# **Vertical Circulator at Bassett Creek Valley Station in Minneapolis**





#### **Royalston Avenue/Farmers Market Station in Minneapolis**





### **Systems Contract Work**

### Opus Station signal house cable pulling and termination work in Minnetonka








#### TPSS 309 site foundation and ductbank work in Hopkins





#### **OCS assembly arm install near Shady Oak Station in Hopkins**





# **TPSS 311 foundation work under the Excelsior LRT Bridge in Hopkins**





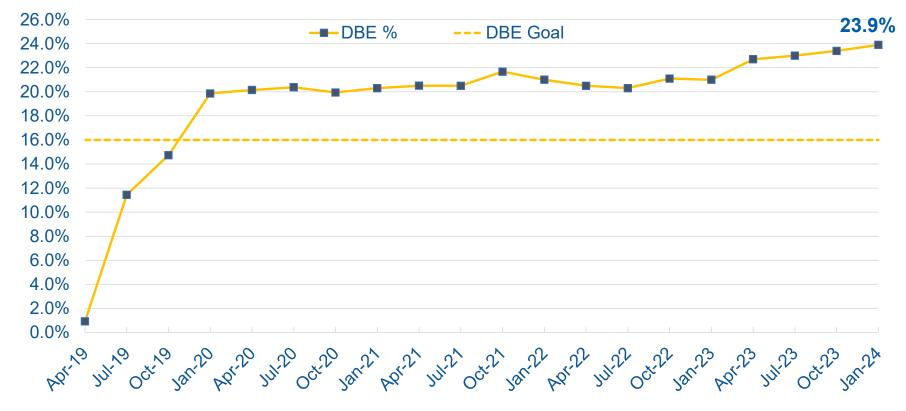
### **Consent Business**

### **DBE Achievement Report**

### DBE Achievement as of Jan 31, 2024

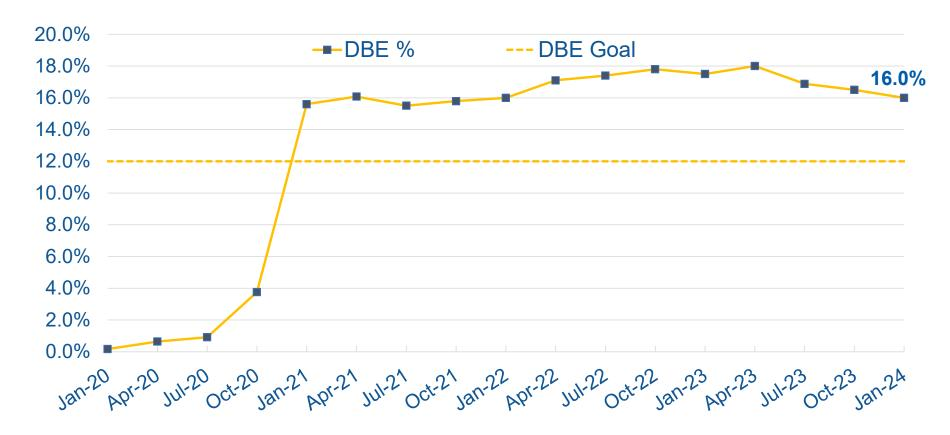
Contractor	Contract Description	Contract Amount	Contractor Billed to Date	DBE Billed to Date	% DBE to Date	As of Date
LMJV 16% Goal	Civil	\$1,043,392,388	\$963,757,910	\$230,368,304	23.9%	1/31/24
APJV 12% Goal	Systems	\$213,364,488	\$157,867,589	\$25,275,493	16.0%	1/31/24
	Closed Contracts	\$41,626,766	\$41,626,766	\$6,539,604	15.7%	
		Contract Amount	Billed to Date	DBE Billed to Date	% DBE to Date	
15% Goal		\$1,298,383,642	\$1,163,252,265	\$262,183,401	22.5%	

### Civil DBE Participation as of January 31, 2024



\*DBE Goal for the Civil Contract is 16%

### Systems DBE Participation as of January 31, 2024



\*DBE Goal for the Systems Contract is 12%

#### **Green Line Extension Construction Contracts Disaggregated\***

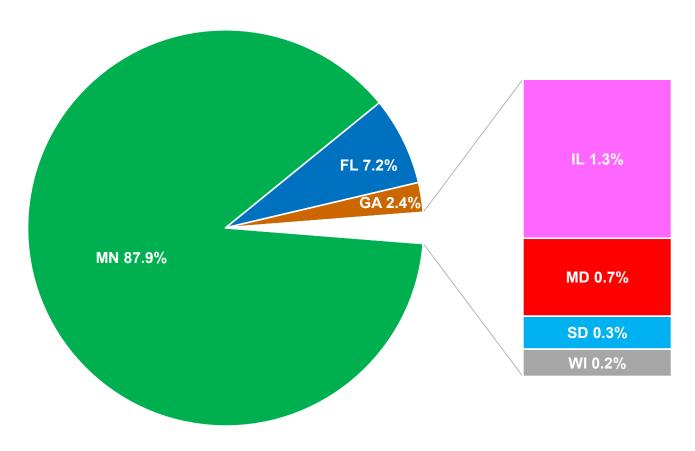
Construction Contracts Total: \$1,298,383,642

Ethnic Group		Women			Men		Total	
Asian Pacific	\$	277,743	0.02%	\$	54,503,478	4.20%	\$ 54,781,221	4.22%
Asian Subcontinent	\$	-	0.00%	\$	2,191,101	0.17%	\$ 2,191,101	0.17%
Black	\$	43,261	0.00%	\$	8,222,000	0.63%	\$ 8,265,260	0.64%
Hispanic	\$	743,372	0.06%	\$	40,007,258	3.08%	\$ 40,750,630	3.14%
Native American	\$	3,877,372	0.30%	\$	23,392,728	1.80%	\$ 27,270,100	2.10%
White Women	\$	151,914,490	11.70%				\$ 151,914,490	11.70%
DBE Contracts Total						\$ 285,172,802	21.96%	

<sup>\*</sup>Contract values are as of 1/31/2024 and include: Civil, Systems, Franklin O&M & OMF Demo

### **Disaggregated Construction DBE Data\***

State	Totals
MN	\$ 250,572,695
FL	\$ 20,500,000
GA	\$ 6,939,336
IL	\$ 3,828,024
MD	\$ 1,878,221
SD	\$ 795,000
WI	\$ 659,526

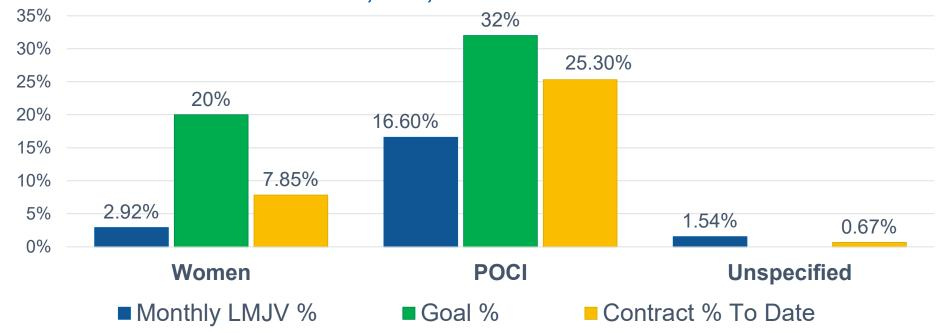


\*Contract values for Civil, Systems, Franklin O&M, and OMF Demolition as of January 31, 2024

### **Workforce Participation Report**

### **Civil Workforce Participation Percentage\***

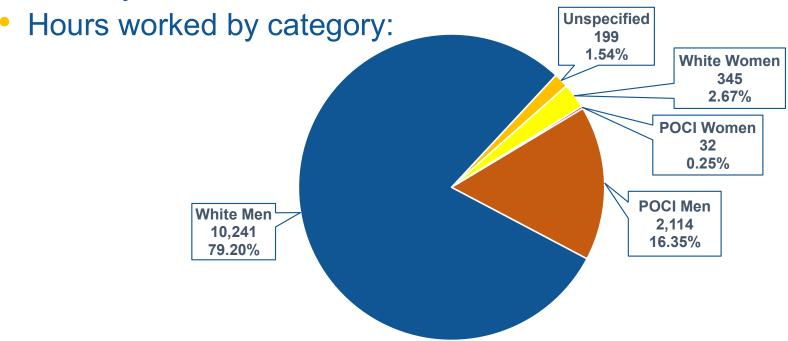
- January 2024: 12,931 hrs.
- Civil Construction Total: 3,135,394 hrs.



\*Based on MDHR Workforce Report for January 2024 (LCPtracker) People of Color/Indigenous (POCI)

### **Civil Workforce Participation\***

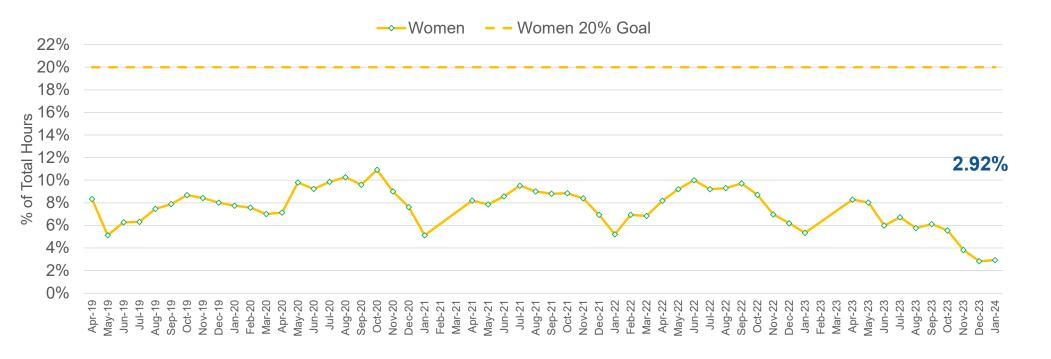
January: 12,931 hrs.



\*Based on MDHR Workforce Report for January 2024 (LCPtracker)

### **Civil Workforce Participation Cumulative\***

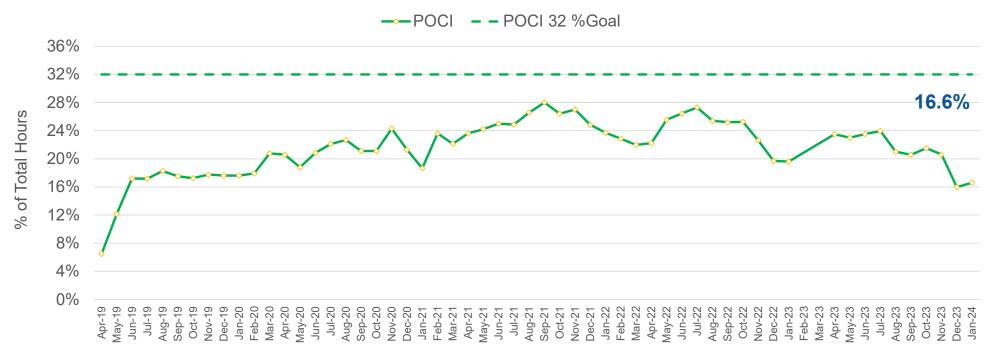
Total Women hours to date: 246,122 (7.85%)



\*Based on MDHR Workforce Reports: Project Start through January 2024 (LCPtracker)

### **Civil Workforce Participation Cumulative\***

Total POCI hours to date: 793,313 (25.30%) hrs.



\*Based on MDHR Workforce Reports: Project Start through January 2024 (LCPtracker)

### **Civil Workforce Trucking Participation\***

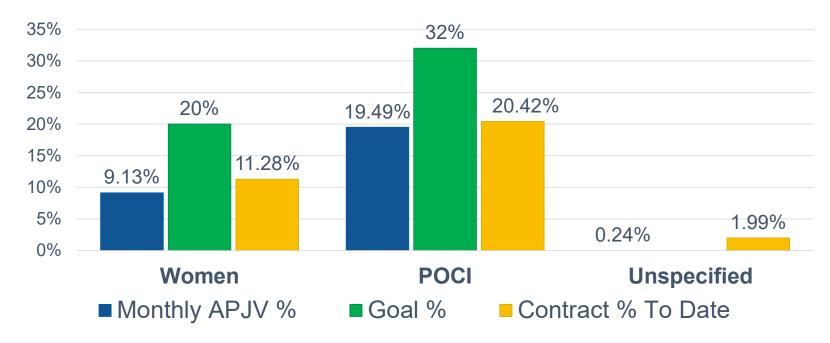
Trucking participation on Project being counted:

- MBE: 34,784 hours
- Rock-On Trucks: 5,179 hours
- ZTS: 4,647 hours (work completed)

\*Based on MDHR Workforce Reports: Project Start through January 2024 (LCPtracker)

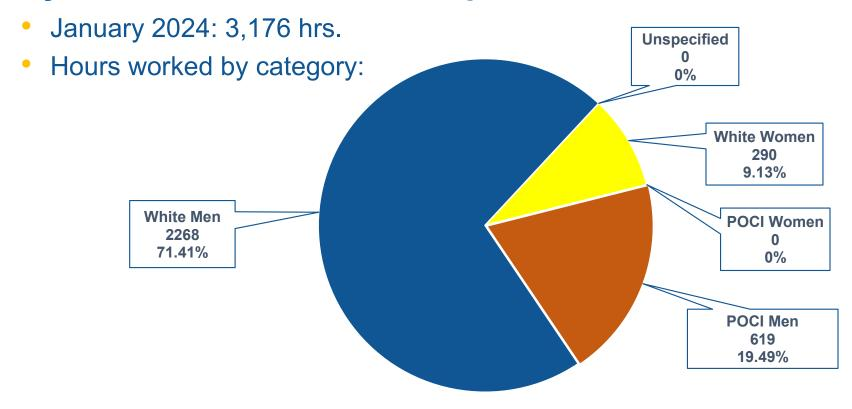
## **Systems Workforce Participation Percentage\***

- January 2024: 3,176 hrs.
- Systems Construction Total: 61,620 hrs.



\*Based on MDHR Workforce Report for January 2024 (LCPtracker) People of Color/Indigenous People (POCI)

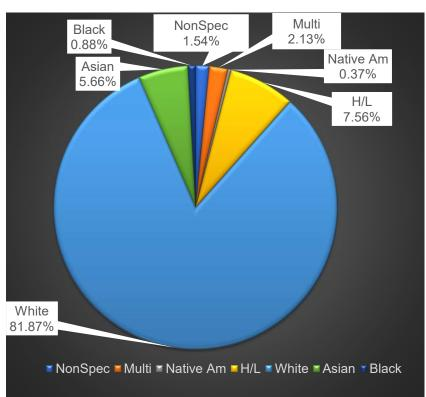
## **Systems Workforce Participation\***



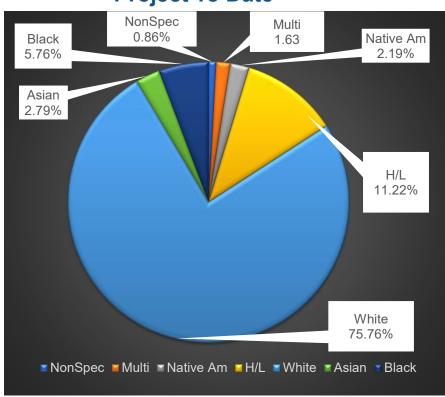
\*Based on MDHR Workforce Report for January 2024 (LCPtracker)

## **Civil Workforce Participation Disaggregated Percentages**





#### **Project To Date**



## **Civil Workforce Participation Disaggregated\***

Project Total: 3,135,394 hrs.

Total POCI: 793,313 hrs. (25.30%)

Total Women: 246,122 hrs. (7.85%)

Ethnic/Racial Group	Total Hours Women	Women Percent	Total Hours Men	Men20,9 10Perce nt	Total Hours	Total Percent
Asian Americans	2,231	0.07%	85,137	2.72%	87,368	2.79%
Black Americans	39,358	1.26%	141,165	4.50%	180,523	5.76%
Hispanic Americans	11,591	0.37%	340,058	10.85%	351,650	11.22%
Native Americans	18,821	0.60%	49,763	1.59%	68,585	2.19%
Multi-Racial	670	0.02%	50,488	1.61%	50,488	1.61%
White Americans	172,910	5.51%	2,196,126	70.04%	2,369,035	75.76%
Not Specified	512	0.12%	26,534	0.85%	27,534	0.86%

<sup>\*</sup>People of Color and Indigenous People (POCI) & Women participation from 12/1/18 – 1/31/2024

# **Non-Consent Business**

# **Civil Contract Work**

# **Civil Contract DBE Updates**



## FEBRUARY – DBEs working on project



- E&J Rebar
- Gunnar Electric
- MBE
- On Call Pavement Sweepers
- PWS
- Public Solutions Group
- Safety Signs
- Stonebrook Fence
- Sun Mechanical

# Civil Contract Workforce Achievement Updates





<b>MONTHLY TRADE PA</b>					
	Jan-	-24	Feb-24		
TRADES	Female %	POCI %	Female %	POCI %	
BrickLayers	0.00%	0.00%	0.00%	16.79%	
Carpenters	0.00%	32.46%	0.00%	41.84%	
<b>Cement Masons</b>	0.00%	41.13%	0.00%	13.56%	
Electricians	7.42%	18.70%	7.89%	21.64%	
<b>Equipment Operators</b>	4.13%	0.00%	6.02%	1.47%	
Glaziers	0.00%	0.00%	0.00%	0.00%	
Ironworkers	0.00%	1.56%	2.38%	2.23%	
Laborers	0.00%	32.79%	2.72%	31.39%	
Other (Sheetmetal)	0.00%	1.32%	0.00%	0.00%	
Painters	48.98%	100.00%	40.00%	100.00%	
Pile Drivers	4.45%	25.47%	6.91%	18.28%	
Plumbers	0.00%	3.85%	0.00%	0.73%	
Roofer	0.00%	0.00%	0.00%	0.00%	
Truck Drivers	0.00%	0.00%	0.00%	17.67%	
Totals	3.42%	18.24%	4.52%	19.76%	



IN REPORT	TOTAL	WHITE MALE	WHITE FEMALE	MINORITY MALE	MINORITY FEMALE
TRANSFERS					
REHIRE/ RETURN					
NEW HIRE	9		1		
OUT		WHITE	WHITE	MINORITY	MINORITY
REPORT	TOTAL	MALE	FEMALE	MALE	FEMALE
TRANSFERS		5			
Lay-Off					
Voluntary Leave					

#### **GOOD FAITH EFFORT – Previous**

#### **2024 Women in Construction Week**







### **GOOD FAITH EFFORT – Previous**

# Lunda/C.S. McCrossan JV

#### **2024 Women in Construction Week**

Ladies of Lunda/LMJV Lunch - ALL OFFICES



Finance & Commerce – Top Women in Construction Gala



## **GOOD FAITH EFFORT – Current**







CONSTRUCTION

JOIN OUR TEAM!

## **GOOD FAITH EFFORT – Current**



SWLRT LMJV – 2<sup>nd</sup> Talk w/ Trades for Building Strong Communities Program

40 BSC Participants

6 Union Stations – project rep & union rep

22 Surveys & 5 applications



#### **GOOD FAITH EFFORT – Future**



- Building Strong Communities
  - Mock Interviews
  - Hands On Help
  - Graduation
- Lake Street Works
  - Mock Interviews
  - Presentations
  - Graduation
- Junior Achievement
  - Spring event @ LMJV Office for TC high school
- MN Con Crew Hiring Fair
  - Event in May @ Carpenters Hall
- Goodwill Easter Seals
  - Mock Interviews
  - Graduations

# **Systems Contract Work**

## **Systems Update**

- APJV participated in Mock Interviews at Summit Academy on Friday, February 23, 2024.
- APJV participated in Aldridge Electric's celebration of Women in Construction Week. March 8, 2024.

## **Workforce Achievement Update**

**SWLRT – Systems Workforce Trade Participation by Hours** 

January 2024

TRADES	Total	Male	Female	Female %	POCI	POCI %
Carpenter	-	-	-	-	-	-
Electricians	2,902.00	2,612.00	290.00	9.99%	618.50	21.31%
Equipment Operators	245.50	245.50	-	0.00%	-	0.00%
Ironworkers		-	-	-	-	-
Laborers	-	-	-	-		-
Painters		-	-	-	-	-
Roofer		-	-	-	-	-
Sprinkler Fitters	-	-	-	-	-	-
Surveyors	-	-	-	-	-	-
Traffic Control		-	-	-		-
Truck Driver		-	-	-	-	-
TOTALS	3,147.50	2,857.50	290.00	9.21%	618.50	19.65%

# **APJV – Systems Contract, DBE with Fieldwork**

Gunnar Electric

# **Committee Discussion**

# **Announcements**

## **Public Invitation**

- Each speaker is limited to a three-minute presentation
- Pre-register as you sign in for attendance at the start of the meeting



# Closing

- Next Meeting date: April 18th, 2024, from 2:00 4:00 PM
  - Virtual
- Adjourn

#### **MORE INFORMATION**

Website: GreenLineExt.org

Email: <a href="mailto:swlrt@metrotransit.org">swlrt@metrotransit.org</a>

Twitter: @GreenLineExtMN

Instagram: @GreenLineExtMN