Regional Park Usage Among Select Communities of Color

Raintry Salk, PhD, Senior Parks Researcher

Community Development Committee March 17, 2014



Background

| 2008 Metropolitan | White or Caucasian | 88.6% 84.2% |
|--|---------------------------|------------------------------------|
| Council Survey | Asian | 4.0% 4.9% |
| Regional Parks System | Black or African American | 2.5% 6.5% |
| visitors | Hispanic | 2.3% 4.6% |
| Disparity between park | Two or more races | 0.8% 2.2% |
| users and population of | American Indian | 0.5% 0.6% |
| the region | Some other race | 0.1% 1.7% |
| Different proportion of | Refuse | 1.2% |
| users as compared to residents of the region | 0. | .0% 20.0% 40.0% 60.0% 80.0% 100.0% |
| | | |



- (Source: Metropolitan Council, 2008 Park User Survey)
- 2007 American Community Survey



Thrive Direction for Regional Parks Policy Plan

 Strengthen equitable usage of regional parks and trails by all our region's residents, such as across race, ethnicity, class, age, ability and immigrant status



Lake Elmo Park Reserve— **Washington County**



Dakota Rail Regional Trail— **Three Rivers Park District**



Research Purpose

• Explore non-utilization of regional parks and trails among distinct subpopulations within the region.

Specifically, the study sought to explore:

- Preferred outdoor recreational activities and desired amenities
- Perceived barriers that prevent use of the system
- Issues or concerns about the Regional Parks System
- Recommendations and suggestions to enhance visitation



Approach

- Partnered with five community-based organizations
 - Where appropriate, incentives provided
- Conducted focus groups October 2013-January 2014
 - Refreshments provided
 - Interpreters provided, if necessary
 - Gift cards
 - Where organizational partners deemed it appropriate
- Demographic data collected in written format
- Focus group sessions audio recorded
- Transcribed
 - Translated, if necessary
 - Third party reviewer
- Transcripts content analyzed
 - Coded
 - **Emergent Themes**



Focus Group Participation

- Total of 16 focus group sessions
 - 45 minutes-1.5 hours in length
 - Semi-structured format
 - Pre-determined questions
 - Focus group size
 - Range: 5-36 people
 - Average=16 people
 - 263 total participants





Focus Group Composition and Amount

Ē

| | Number of Focus Groups |
|--------------------------------|---------------------------|
| Mixed race/ethnicity | 5 |
| Asian Immigrant/Asian American | 4 |
| Hispanic/Latino/Latina | 3 |
| African Immigrant | 2 |
| African American | 2 |
| Total | 16 |





Participants

Demographic Information collected (n=257)

- 74.6% Female
- Age Range: 14-79 years old
 - Average age=39.6
- Children:
 - 72.4% had children under the age of 18
 - Range: 1-20 children
 - 64.2% had four or less children
- Transportation:
 - 71.3% owned a car



Participants Race/Ethnicity

| | Frequency | Percent |
|-----------------------------------|-----------|---------|
| African Immigrant | 76 | 29.6 |
| Asian Immigrant or Asian American | 74 | 28.8 |
| Hispanic/Latino/Latina | 66 | 25.7 |
| African American | 28 | 10.9 |
| Caucasian | 11 | 4.3 |
| Multi-Racial | 1 | 0.4 |
| Native American | 1 | 0.4 |
| Total | 257 | 100.0 |

• 23 distinct primary languages










Preferred Outdoor Activities

| | Top Outdoor Activities: All O |
|----|--------------------------------|
| 1 | Walk/Hike |
| 2 | Picnic/BBQ |
| 3 | Use Playground |
| 4 | Swim/Go to Lake |
| 5 | Spend Time with Friends/Family |
| 6 | Bike |
| 7 | Fish |
| 8 | View Nature |
| 9 | Rest/Relax |
| 10 | Celebrate/Party |
| | |







Preferred Outdoor Activities by Focus Group Type

Ē

| | African American Focus Groups | African Immigrant Focus Groups | Asian Immigrant or Asian American Focus Groups | Hispanic/ Latino/ Latina Focus Groups | Diverse Composition Focus Groups |
|---|--|---|---|---|---|
| 1 | Picnic/BBQ | Use Playground | Walk | Celebrate/ Party | Walk |
| 2 | Bike | Walk | Fish | Picnic/BBQ | Use Playground |
| 3 | Basketball* | Be with Family | Rest/Relax | Be with Family | Swim/Go to Lake |





Who With?


- Family
- Friends
- Very few: alone
- Number of people typically with:
 - Range: alone to 250 people
 - Most frequently noted (same relative frequency):
 - Less than 5
 - 15-20 people





"Park"

| | What comes to mind when the v is mentioned: All Grou |
|---|--|
| 1 | Nature |
| 2 | Safety/Security |
| 3 | Amenities |
| | Animals/Wildlife |
| 4 | Playground Use |
| 5 | Picnics/BBQ |
| | Walk/Hike/Trails |
| 6 | Celebrations/Fun |
| | Bonding with Friends/Family |
| 7 | Solitude/Relaxation |



Park Visitation Facilitators

47% of participants had never visited a regional park

What makes it easy to go to regional parks?

- 1. Proximity
- 2. Transportation/Automobile
- 3. Awareness
- 4. Parking





Park Visitation Barriers: All Groups

| | Why it is hard to visit a Region |
|----|--|
| 1 | Lack of Awareness |
| 2 | Time |
| 3 | Fear/Safety Concerns |
| 4 | Lack of Transportation Options |
| 5 | Language Barrier |
| 6 | Weather |
| 7 | Cost |
| 8 | Map Challenges |
| 9 | No One to Go With |
| 10 | Cultural or Religious Insensitivity/Di |
| | No Desire |
| - | Cultural or Religious Insensitivity/Di |



onal Park

iscrimination



Park Visitation Barriers: All Groups

| | Why it is hard to visit a Reg |
|----|--|
| 1 | Lack of Awareness |
| 2 | Time |
| 3 | Fear/Safety Concerns |
| 4 | Lack of Transportation Options |
| 5 | Language Barrier |
| 6 | Weather |
| 7 | Cost |
| 8 | Map Challenges |
| 9 | No One to Go With |
| 10 | Cultural or Religious Insensitivity |
| | No Desire |



ional Park

/Discrimination



Park Visitation Barriers by Focus Group Type

| | African American Focus Groups | African Immigrant Focus Groups | Asian Immigrant or Asian American Focus Groups | Hispanic/ Latino/ Latina Focus Groups | Diverse Composition Focus Groups |
|---|--|---|---|---|---|
| 1 | Lack of Awareness | Time | Lack of Awareness | Lack of Awareness | Time |
| 2 | Transportation | Lack of Awareness | Language Barriers | Time | Lack of Awareness |
| 3 | Fear/Safety Map Challenges Cultural Insensitivity/ Discrimination | Transportation | Weather | Cost | Fear/Safety |



Lack of Awareness

- a) What a regional park is b) Where regional parks are located C) How to get to regional parks d) Regional park rules e) What to do in regional parks
- f) Events occurring in regional parks

"I think visibility is also huge... I mean to be honest with you, a lot of people are not even really aware about regional parks or even, you know, like this is a regional park and what does it mean... the Met Council is just not visible to ordinary citizens" (Female African American focus group member)





Park Visitation Barriers: All Groups

| | Why it is hard to visit a Regi |
|----|--|
| 1 | Lack of Awareness |
| 2 | Time |
| 3 | Fear/Safety Concerns |
| 4 | Lack of Transportation Options |
| 5 | Language Barrier |
| 6 | Weather |
| 7 | Cost |
| 8 | Map Challenges |
| 9 | No One to Go With |
| 10 | Cultural or Religious Insensitivity/Di |
| | No Desire |
| | |



onal Park

iscrimination



Safety Explained

| | Asian or Asian American Focus Groups | African Immigrant Focus Groups | Hispanic/ Latino/ Latina Focus Groups | African American Focus Groups | Diverse Composition Focus Groups |
|-------|--|--|---|--|--|
| Fears | Snakes Bees Water-viruses Too big=lost Hunters Being alone Behavior of others (drinking) | Violent crime: rape, killing, stabbing Kids get lost Drowning Being alone Too big=lost | Water-viruses Getting Lost Darkness Crime Animals People Getting hurt | Violent crime: get jumped, shot Ran over Accidents Behavior of others* | Violent crime: kidnap Too big=lost Kids unsafe Strangers Crazy people Behavior of others (drinking, loitering) Animals |
| Needs | Security officers Ambassadors/ Guides | Security officers Cameras People around | Lighting | Security officers* Blue light callboxes People around Lighting Cameras | Security officers Ambassadors People around Lighting |

Concerns

• Safety

Ţ

- Behavior of Others
- Litter/Uncleanliness
- Lack of Information
- Dog Waste



Park Visitation Barriers: All Groups

| | Why it is hard to visit a Reg |
|----|--|
| 1 | Lack of Awareness |
| 2 | Time |
| 3 | Fear/Safety Concerns |
| 4 | Lack of Transportation Options |
| 5 | Language Barrier |
| 6 | Weather |
| 7 | Cost |
| 8 | Map Challenges |
| 9 | No One to Go With |
| 10 | Cultural or Religious Insensitivity |
| | No Desire |
| | |



ional Park

/Discrimination



Cultural or Religious Insensitivity/Discrimination

- Nuanced
 - Do regional parks benefit different cultural preferences?
 - Will I feel welcome?
 - Do they accommodate my religious needs?
 - Are the employees culturally competent?
 - Will I be stereotyped and discriminated against?





Suggestions: All Groups

| | Suggestions to increase vis |
|---|--|
| 1 | Increase Awareness |
| 2 | Address Safety |
| 3 | Enhance Capacity of Gathering S |
| | Create Ambassador Program |
| 4 | Increase and Diversify Programm |
| 5 | Provide More Events |
| 6 | Add or Enhance Playgrounds |
| 7 | Enhance Nature Quality |
| | Address Dog and Goose Waste |
| 8 | Clean Restrooms/Facilities |
| | |



sitation

Spaces

ning

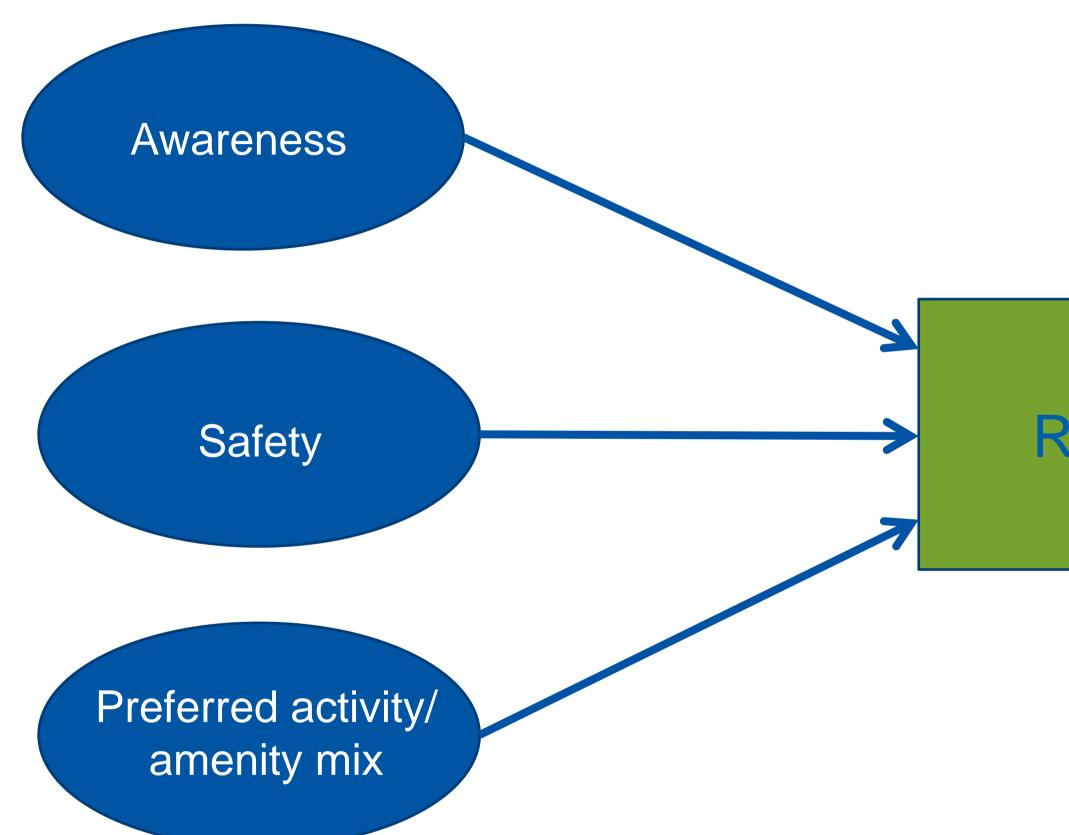


Suggestions by Focus Group Туре

| | African American Focus Groups | African Immigrant Focus Groups | Asian or Asian American Focus Groups | Hispanic/ Latino/ Latina Focus Groups | Diverse Composition Focus Groups |
|---|---|---|--|--|---|
| 1 | Increase Awareness | Address Safety | Create Ambassador Program | Increase Awareness | Increase Awareness |
| 2 | Increase/ Diversify Programming | Increase Awareness Clean Restrooms Add/Enhance Playgrounds | Address Safety | <section-header><section-header></section-header></section-header> | <section-header></section-header> |
| 3 | Enhance Capacity of Gathering Spaces | Enhance Capacity of Gathering Spaces | Enhance Capacity of Gathering Spaces | Address Dog Waste | Address Safety |



Summary: Influential Factors





Visit Regional Parks



Important Considerations

- Role of the Metropolitan Council in the Regional Park System
 - Park Implementing Agencies
- Metropolitan Council provides:
 - Funding assistance—
 - Non-competitive grants
 - Development
 - Acquisition
 - Parks and Trails Legacy Fund approved expenditures
 - Pass through grants (Operations & Maintenance)
 - Long-range planning of the entire system
 - Policy Plan
 - Permissible activities
 - Nature-based system
 - Master plan requirements
 - Agencies individual master plan



ved expenditures Maintenance)

