## Economic Value Atlas: Introduction

November 19, 2020

Land Use Advisory Committee



# Today's Overview

- What is the Economic Value Atlas?
- Why are we doing this?
- Who is involved?
- Discussion: opportunities for LUAC



### What is the Economic Value Atlas?

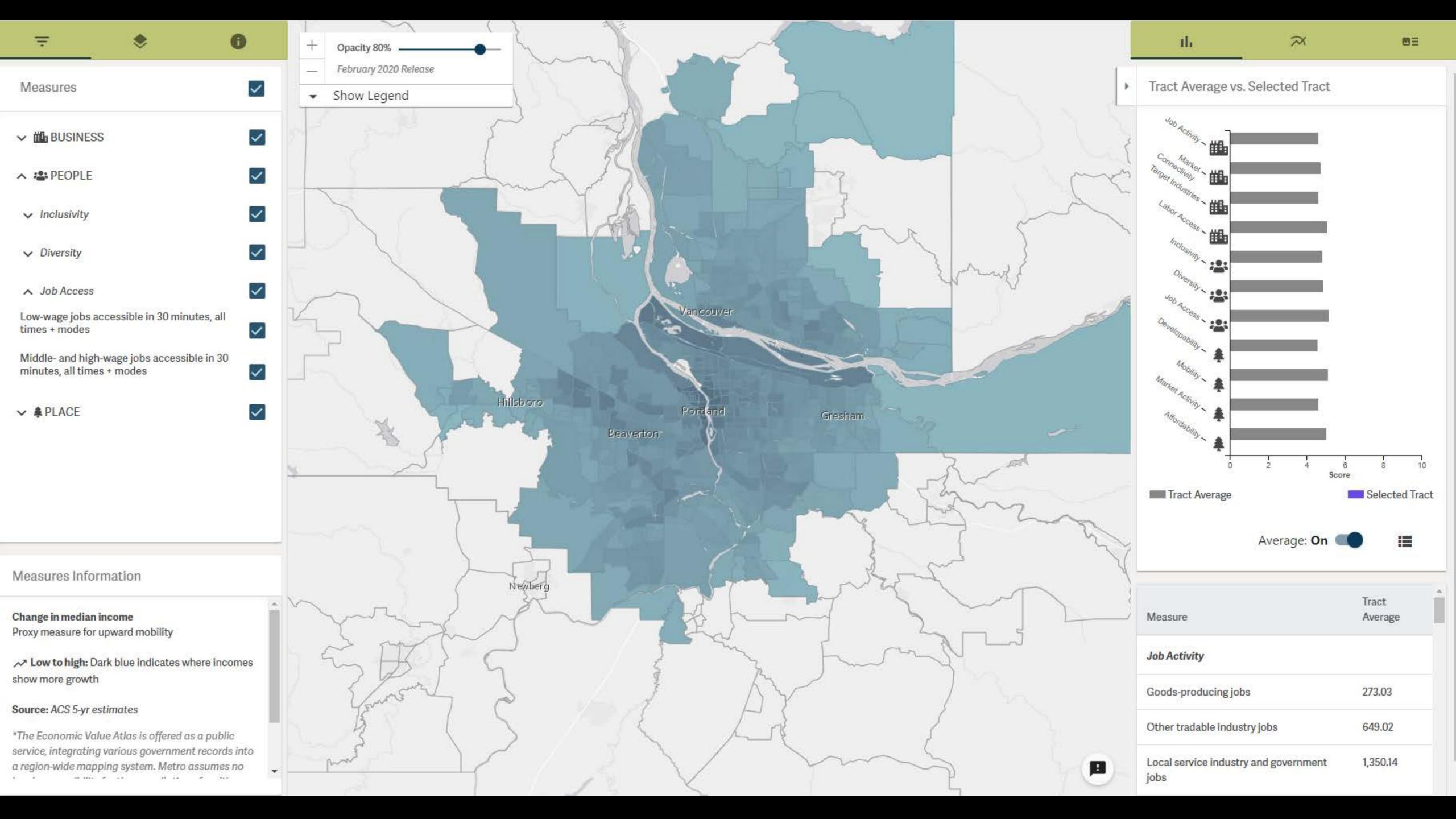
- An online interactive tool that brings economic feedback into discussions about regional land use and infrastructure investments
- An engagement process to foster shared understanding and decisionmaking that supports regional values (such as equity)



## Economic Value Atlas v1.0: Portland Metro

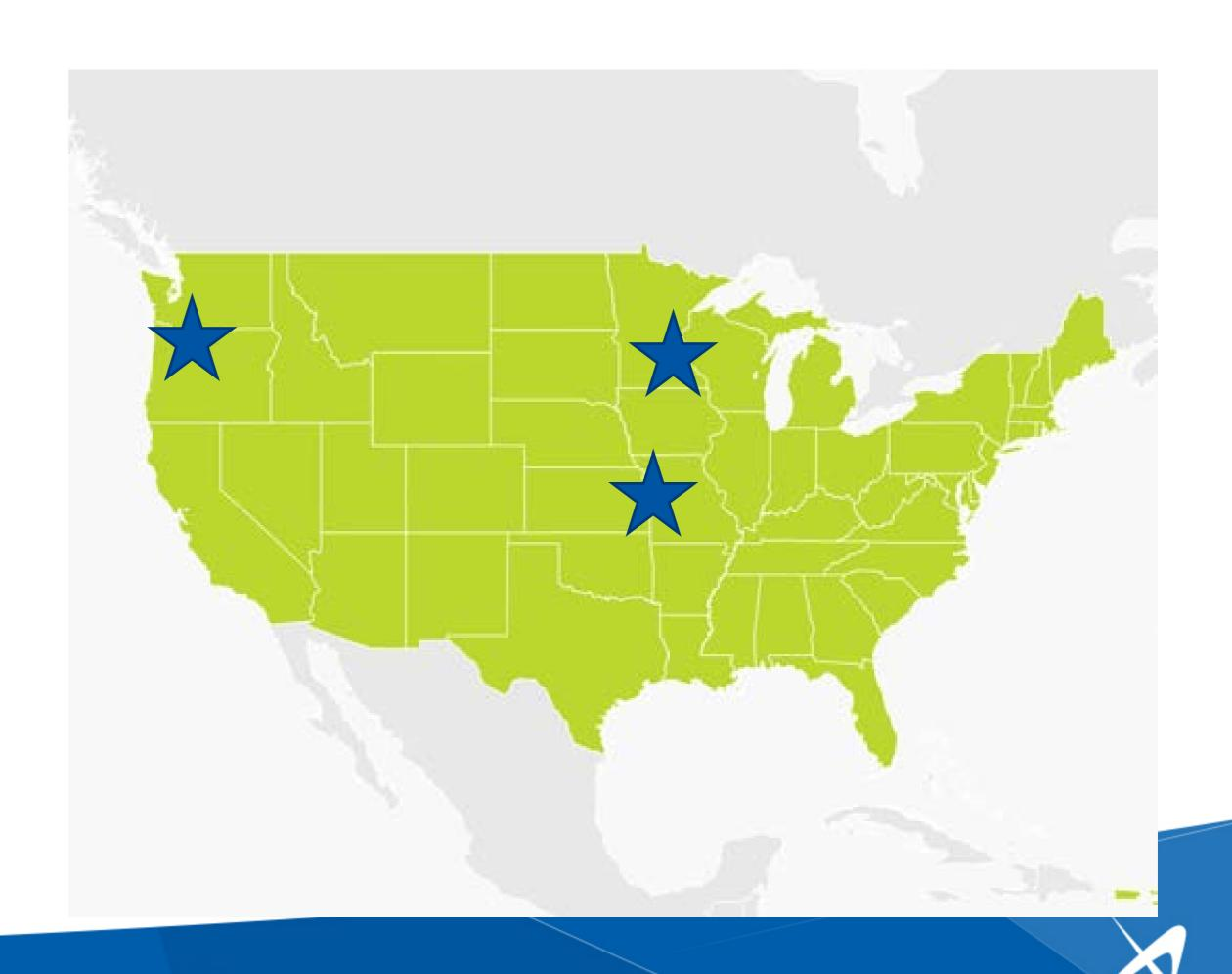
- 2018-2019: Partnership between the Brookings Institution and Portland Metro
- Provides a data picture to support alignment between planning, infrastructure, and economic development to help build agreement on investments to strengthen their regional economy.





## Economic Value Atlas v2.0: National Cohort

- 2019-2021: Brookings
   Institution is working with a cohort of regional agencies to adapt and evolve the Atlas.
  - Metropolitan Council
  - Mid-America Regional Council (Kansas City)
  - Portland Metro





#### Potential Uses

#### Evaluate funding proposals such as:

- Regional Solicitation for Transportation Funding
- Livable Communities Program

#### Inform Council operations such as:

- Transit
- Regional sewer

#### Explore regional policy options

2050 regional plans

Information for others



# Participants

Start with partnerships and content in the Regional Economic Framework, add others to include:

- Met Council
- Greater MSP
- Center for Economic Inclusion
- Brookings Institution
- Regional partners
- Stakeholders





# Steps

#### Fall 2020

- Project planning
- Identify teams: Values and Technical
- Identify stakeholders
- Inventory existing efforts
- Kickoff meeting for local teams

#### Winter 2020

- Begin coordination with other regions
- Finalize stakeholder partnerships
- Draft regional economic values and measures
- Collect and organize data

## Spring 2020

- Finalize list of economic values and indicators
- Develop policy goals
- Continue data development
- Begin online software application

# Summer/Fall 2021

- Test software
- Create use cases
- Develop policy applications

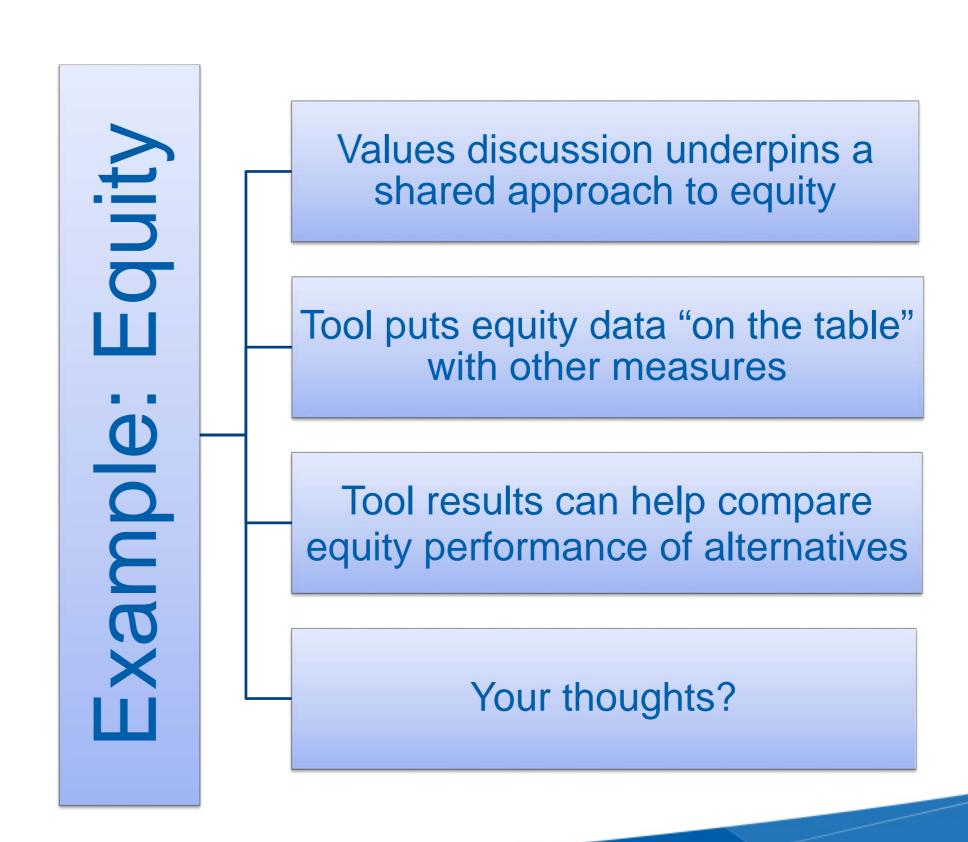
# Fall/Winter 2021-2022

- Policy explorations
- Policy implementation
- Present findings to regional stakeholders and national cohort.



### Discussion

- What questions come to mind?
- What potential do you see?
- Any lurking concerns?
- What role would you like to play?







Dan Marckel dan.marckel@metc.state.mn.us

Thank you!