Metropolitan Council 2015 Internship Programs



Luis E. Martinez – Internship Project Manager Luis Morales – Senior OEO Consultant



History and Objective

History

- Began summer of 2007 with 14 Internships
- Today 95 internships

Goals and Visions

- Support Workforce Planning
- Employer of Choice
- Example of a Great Working Environment
- Positively Impact Work of the Council
- Valuable Work of the Council
- Interns See Potential Public Sector Career



Internship Program Growth

Year	Total Interns
2007	14
2008	30
2009	21
2010	37
2011	56
2012	85
2013	86
2014	94
2015	95

Program Components

Manager Training Orientations Tours Workshops **Social Activities** Mentoring Post Evaluation



Requests & Outreach Efforts

Internship Requests – Total of 103

- Regular internships 80 positions
- Urban Scholars 11 positions
- Right Track 4 positions
- Step-Up 8 positions

Outreach Efforts

- Internship Fairs 7 Internship fairs
- Schools visited Over 27 schools
- School Programs reached Over 30 school programs
- Student Affinity Groups
- Multi-Cultural Affairs Offices



Applicant and Hire Demographics

Applicants by Ethnicity

Ethnicity	Count	%
Unknown	38	3%
American Indian or Alaskan Native	15	1%
Asian or Pacific Islander	233	18%
Black	223	17%
Hispanic	86	7%
White	706	54%
Grand Total	1301	100%

Unknown

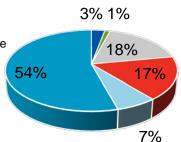
American Indian or Alaskan Native

- Asian or Pacific Islander

Black

Hispanic

White



Hires by Ethnicity

Ethnicity	Count	%
Unknown	5	6%
American Indian or Alaskan Native	2	2%
Asian or Pacific Islander	12	14%
Black	8	10%
Hispanic	3	4%
White	54	64%
Grand Total	84	100%

Unknown

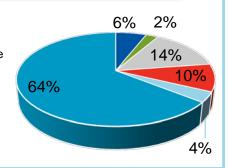
American Indian or Alaskan Native

Asian or Pacific Islander

Black

Hispanic

White



Applicants by Gender

Gender	# App.	%
Female	626	48%
Male	656	50%
Unknown	19	2%
Grand Total	1301	100%

Hires by Gender

Gender	Count	%
Female	41	49%
Male	43	51%
Grand Total	84	100%

Urban Scholars Components

What is Urban Scholars?

Internship Placement

COMPONENTS

Public Speaking (Toastmasters Int.)

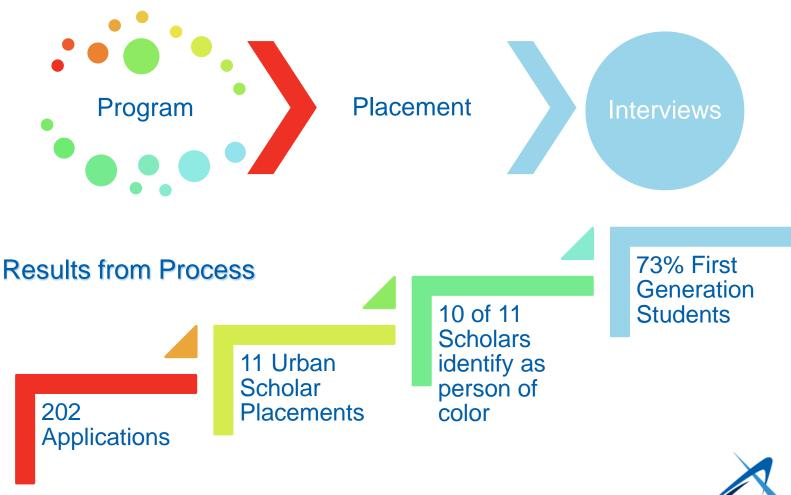
Leadership Development

Engagement & Leadership



Urban Scholars Selection Process

Urban Scholar Selection Process



Urban Scholars Projects

Urban Scholar Projects

Drafting Council's Online Document Accessibility Policy

Developing Tools & Resources for Local Housing Planners

Creating A Written and Oral History of Metro Transit

Providing Metro Mobility Quality Assurance Auditing

Assisting with Outreach Support for A – Line Construction

Assisting ES – Administration with Asset Management Analysis



Interns On Board

Internship Summary	# of positions	
High School Internship	12 \$1	PIP RIGHT TRACK
Regular Internships	73	METROPOLITAN C O U N C INTERNATION Internships
Urban Scholars	11	NETROPOLITA COURCE S C H O L A R S
Total	96	

We currently have a total of 96 interns Council wide for the summer of 2015



Interns On Board

















26 Internship Orientation*

7 Interns first day*

Metro Plant Tour Group 1 9:00am – 10:30am

- Heywood Pick up/drop off 8am/11:30am
- Robert St. Pick up/drop off 8:30am/11am

Mini-Golf*
Science Museum
7:00pm
(own transportation)

15 Metro Plant Tour Group 2 9:00am – 10:30am

- •Heywood Pick up/drop off 8am/11:30am
- Robert St. Pick up/drop off 8:30am/11am

10 Light Rail Tour Group 1 8:30am – 12:30pm

- Robert St. Pick up/drop off 7:30am/1:10pm
- Heywood Pick up/drop off 8:00am/12:40pm

Light Rail Tour Group 2 8:30am – 12:30pm

- Robert St. Pick up/drop off 7:30am/1:10pm
- Heywood Pick up/drop off 8:00am/12:40pm

(own transportation)

Bowling: Sun Ray Lanes*
7:00pm

lce Cream Social*

14

Robert St. Room LLB

Urban ScholarsPresentation to the Met Council

Notes:

^{*}Regular and Urban Scholar Internships Only