Management Committee

2023 Operating Budget Levies and General Fund





July 27,2022

metrocouncil.org

Metropolitan Council

Council Budget Development



Unified Budget

Operating Budget

- Operations
- Pass-through
- Debt Service
- OPEB

Capital Program

- Authorized Projects
- Planned (6-year)
- Annual Spending

May-July

Aug 24 (before Sept 1)

Oct 12

Oct 26

Dec 14 (before Dec 20)

Staff
Council
Council
Council
Council
Council
Adopt Preliminary Budget/Levies

Capital Program Presentation

Adopt Public Comment Draft Budget

Adopt Final Budget/Levies

Our Levy Strategy



Strategy

Levy Givens:

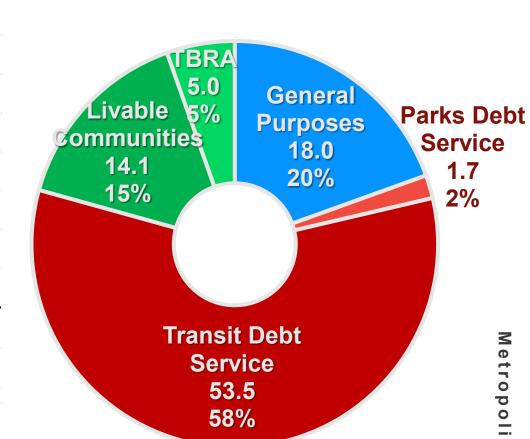
- Transit and Parks Debt Service Needs
- Statutory Fiscal Disparities Levy \$5M to Tax Base Revitalization Account

Strategy Decisions:

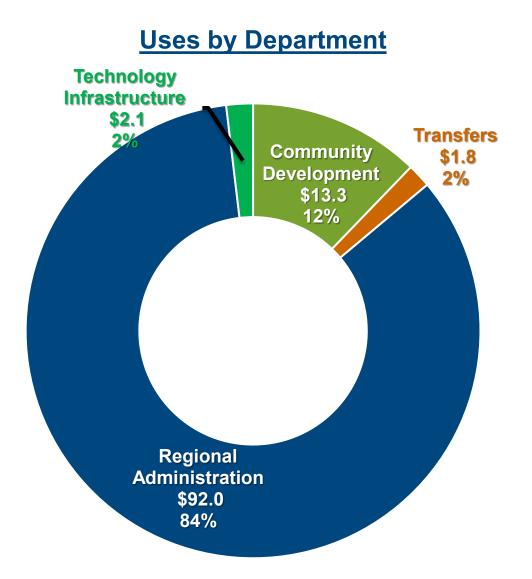
- Maximize General Purpose Levy
- Maximize the Livable Communities Demonstration Account Levy
- History 2% overall increase
- History no levy for Highway Right of Way Program (sufficient reserves)

Proposed 2023 Property Tax Levies - \$92.3M

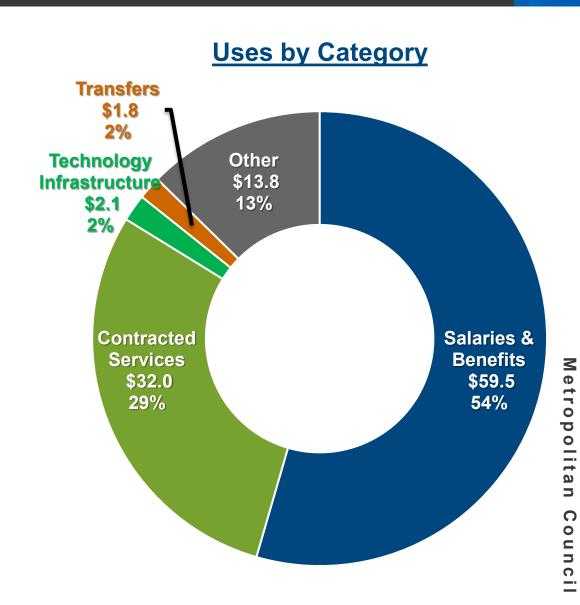
	Certified		Proposed				
	2022		2023		Pct Chg Limit		Limit
Non-Debt Service Levies	_						
General Purposes	\$	16.6	\$	18.0	8.5%	\$	18.0
Highway Right of Way	\$	-	\$	-	0.0%	\$	4.8
Livable Communities:							
- Demonstration Acct	\$	13.0	\$	14.1	8.5%	\$	14.1
- Tax Base Revitalization	\$	5.0	\$	5.0	0.0%	\$	5.0
Total Non-Debt Levies	\$	34.6	\$	37.1	7.2%	\$	41.9
Levy as Pct of limit				88.5%			1
Debt Service levies	_						
Parks	\$	3.5	\$	1.7	-51.1%		
Transit	\$	52.4	\$	53.5	2.0%		
Total Debt Levies	\$	55.9	\$	55.2	-1.3%		
Total All Levies	\$	90.5	\$	92.3	2.0%		



General Fund Operations - \$109.2M







General Fund Unassigned Operating Reserve

