

Metropolitan Council Meeting May 24, 2017

Brad Utecht
Investment Planning Director



MnDOT Family of Plans



What are we trying to achieve?

Statewide Multimodal Transportation Plan

How are we going to achieve it?

Modal and System Plans

What does that mean for each type of transportation?

< Considered by the State Highway Investment Plan >



Greater Minnesota Transit Investment Plan



Pedestrian Plan



Bicycle Plan



State
Highway
Investment
Plan



Freight System Plan



viation Plan



Rail Plan




Ports & Waterways Plan

< Considered by the Freight System Plan >

Minnesota's State Highway Investment Plan

- Fiscally constrained, 20-year plan
- Directs capital investments for the state highway network
- Part of MnDOT's Family of Plans
- Updated every four years
- Not project specific



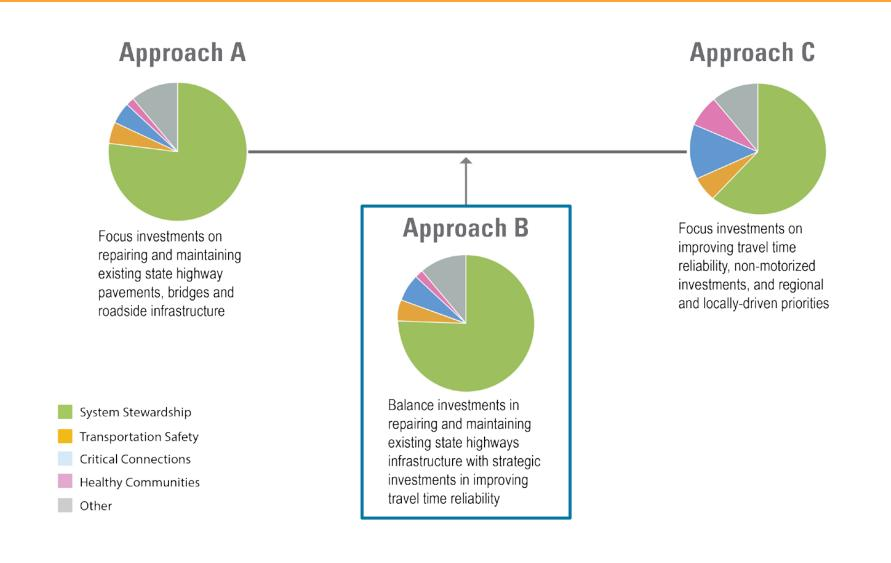
Investment Categories

System	Transportation	Critical	Healthy	Other
Stewardship	Safety	Connections	Communities	
 Pavement Condition Bridge Condition Roadside Infrastructure Condition Facilities Jurisdictional Transfer 	• Traveler Safety	 Twin Cities Mobility Greater MN Mobility Freight Bicycle Infrastructure Accessible Pedestrian Infrastructure 	 Regional + Community Improvement Priorities 	 Project Delivery Small Programs

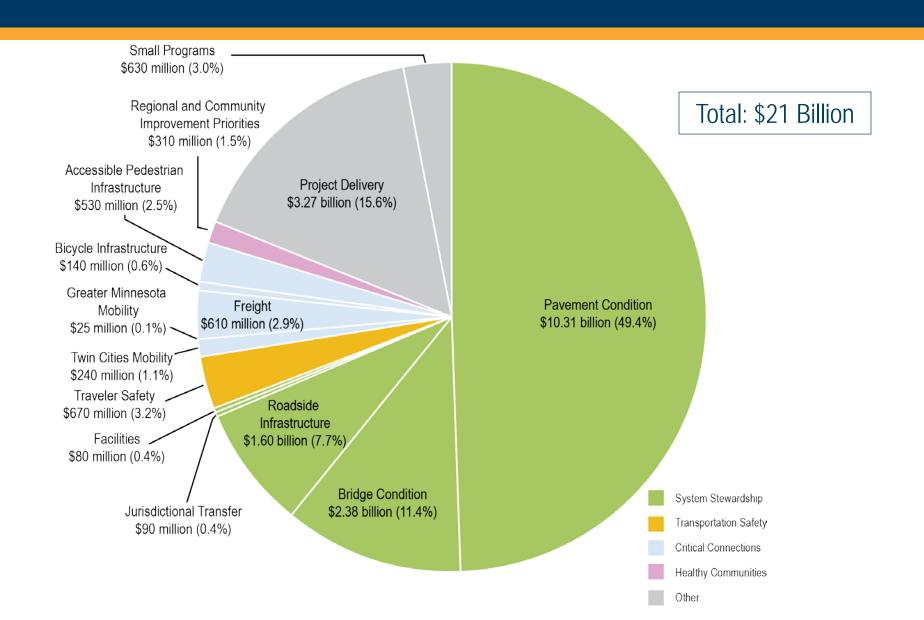
Twin Cities Mobility

- Includes strategies to improve travel time reliability in the Twin Cities region
- Follows investment strategies established in 2040 Transportation Policy
 Plan
 - Active traffic management
 - Spot mobility improvements
 - MnPASS express lanes
 - Major capacity investments

Which investment scenario do you prefer?



20-Year Investment Direction



Plan Implications

What to expect from future projects:

- Continued focus on the National Highway System
- Majority preservation projects, little expansion
- Twin Cities Mobility projects limited to spot mobility fixes and MnPASS build-out (only through 2023)
- Increased focus on ADA compliance
 - Substantially compliant by 2037
- Focus on lower-cost/high-benefit new safety improvements
- Limited bicycle investments
- Continued use of new technology and innovation

Pavement and Bridge Outcomes


	System	Targets	2015	2037
Pavement Condition	Interstate	2% poor	2.1% poor	4% poor
	Remaining NHS	4% poor	2.7% poor	8% poor
	Non-NHS	10% poor	5.1% poor	18% poor
Bridge Condition	NHS	2% poor	3.0% poor	6% poor
	Non-NHS	8% poor	3.1% poor	7-8% poor

Priorities for Additional Revenue

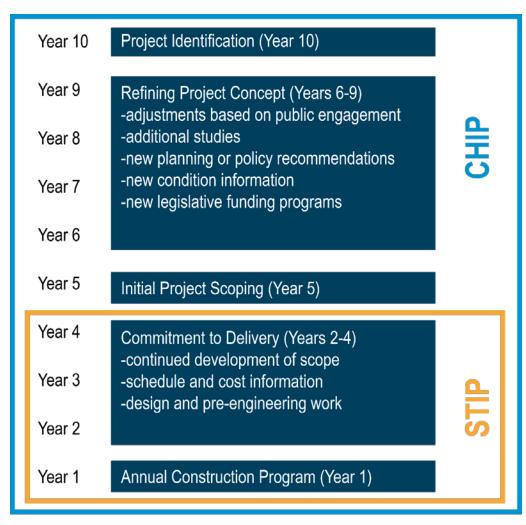
- Maintain and repair assets on the state highway system
 - Limit number of bridges, roadside infrastructure elements and miles of pavement in poor condition
- Strategically improve mobility and reliability
 - Twin Cities Mobility strategies; Focus on low-cost/high benefit improvements in Greater MN
- Reconstruct Main Streets

10-year Capital Highway Investment Plan

- Details MnDOT capital investments over the next 10 years on the state highway network
 - Project-specific
 - Fiscally constrained
 - Updated every year
 - Sets MnDOT Districts' capital budgets



Project Development Timeline



Project Let and Constructed

Brad Utecht Investment Planning Director

Bradley.utecht@state.mn.us

MnSHIP Website:

www.MinnesotaGO.org

CHIP Website:

http://www.dot.state.mn.us/planning/10yearplan/