
# **APS Pole Mounting Adaptor**



#### When Signal Poles are used for Push Buttons





#### "Saddle Adaptor" on Pedestal Pole




#### Used on existing pedestal poles.



# Button in middle of sidewalk





# ADA compliance isn't enough



Locate push buttons (PB) 6' min. from obstructions whenever possible to allow an adequate MAR.



Move PB to the back of landing when a 6' MAR can't be achieved.



### Minnesota's Sidewalks



# Total system consists of over 600 miles of sidewalk on MnDOT right of way.



## Minnesota's Sidewalks



# Of that 600 miles only 263.5 miles are considered fully compliant.



# GIS Inventory

MnMAP: MnDOT's Collaborative GIS Information Site

Available for any roadway segment Contact Dick Chng











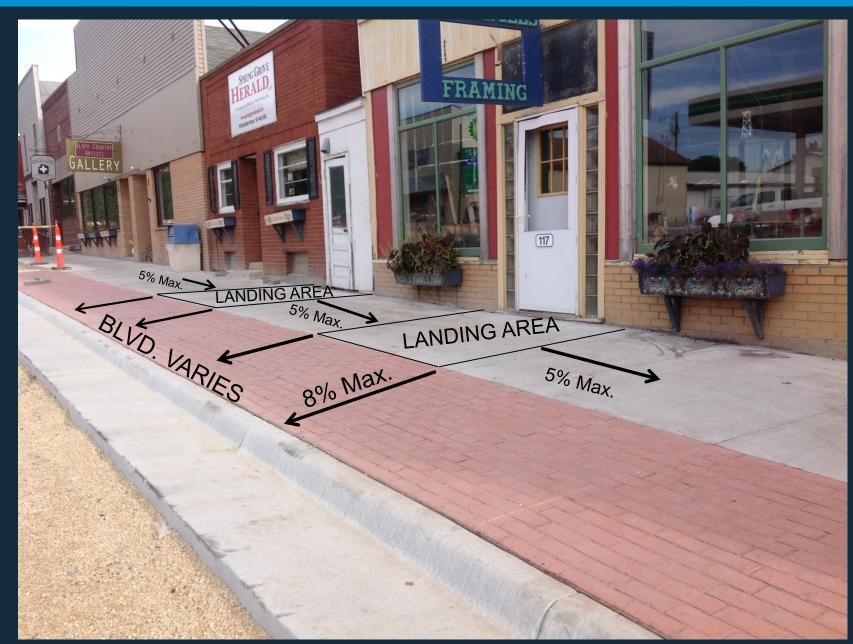






# **Typical Doorway Landings**





# **ADA Sidewalk Construction**




#### **Construction Oversight Projects**



# **Architectural Details**










11










#### Standalone vs. Mill and Overlay Project





#### Standalone vs. Mill and Overlay Project



