# **Counties Transit** Improvement Board's 2016 Program of Projects Investment Strategy

October 5, 2016

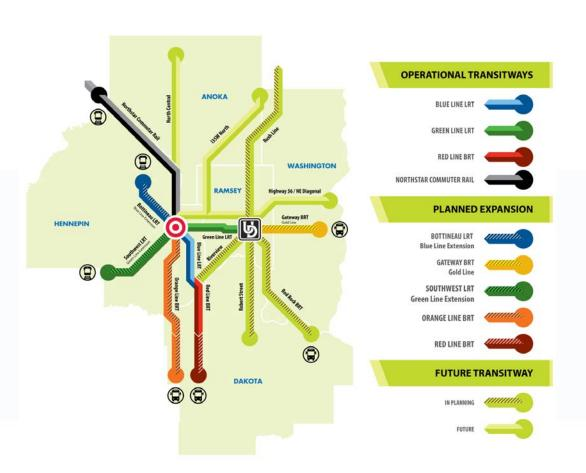


#### **CTIB's Regional Vision for Transitways**

Catalytic economic development

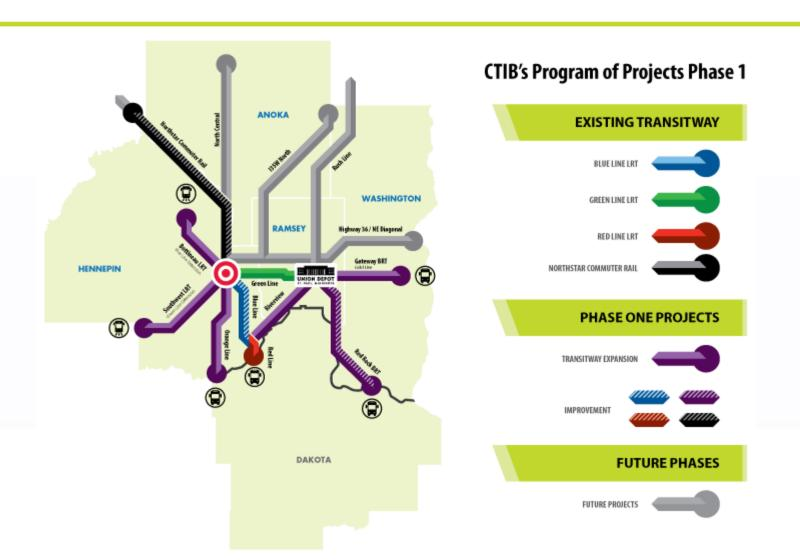
Increased system-wide ridership

Further transit expansion





#### CTIB's Program of Projects: Phase 1



#### CTIB Key Fiscal Policies

- 1. Achieve regional balance & connectivity
- Maximize availability & use of federal funding
- 3. Fiscal discipline & stewardship of tax dollars
- 4. Responsible planning & execution of financial commitments
- 5. Reliable funding partner



# Funding Priorities and Commitments



# Funding Priorities

- 1. Debt Service
- 2. Funding commitments: capital & operating
- 3. Completion of PoP Phase 1
  - CTIB Transitways
  - Transitway Improvement Projects
  - Operating Subsidies



#### **Debt Service**

 Senior Sales Tax Revenue Note, Series 2010A

Original amount: \$102,810,000

Currently outstanding: \$87,755,000

Annual debt service: ~\$8,300,000

Final maturity: December 2030

#### Capital Commitments

(in \$millions)

Corridor	PD	Eng.	Full	CTIB Funding Committed	Grants Awarded or Paid to Date	Remaining
METRO Green Line LRT	-	-	\$300,000	\$ 283,950	\$283,950	-
METRO Red Line BRT	-	-	17,700	17,700	17,700	-
Southwest LRT	\$88,600	TBD	516,500	516,500	97,700	\$418,800
Bottineau LRT	27,500	TBD	463,760	463,760	18,300	445,460
METRO Orange Line BRT	6,000	n/a	30,000	30,000	3,000	27,000
TOTAL				\$1,281,910	\$420,650	\$891,260

#### 50% Net Operating Costs

- Hiawatha LRT
- Northstar Commuter Rail
- Cedar Avenue BRT
- I-35W South BRT
- Central Corridor LRT
- Southwest LRT (funding commitment)
- Bottineau LRT (funding commitment)

# 2016 Investment Strategy

# Purpose of the Investment Strategy

- Identify specific projects eligible for funding from existing sales tax resources;
- 2. Examine opportunities for acceleration;
- 3. Track future demand and unmet needs;
- 4. Serve as a 5-year financial plan; and
- 5. Inform funding commitment decisions and annual grant solicitation.



#### Sales Tax Assumptions

#### 2016 PoP IS

- 2016 (2015 actual+2%)
- -2017 + 2%
- 2018 and beyond

\$119,000,000

\$121,380,000

+3.50%

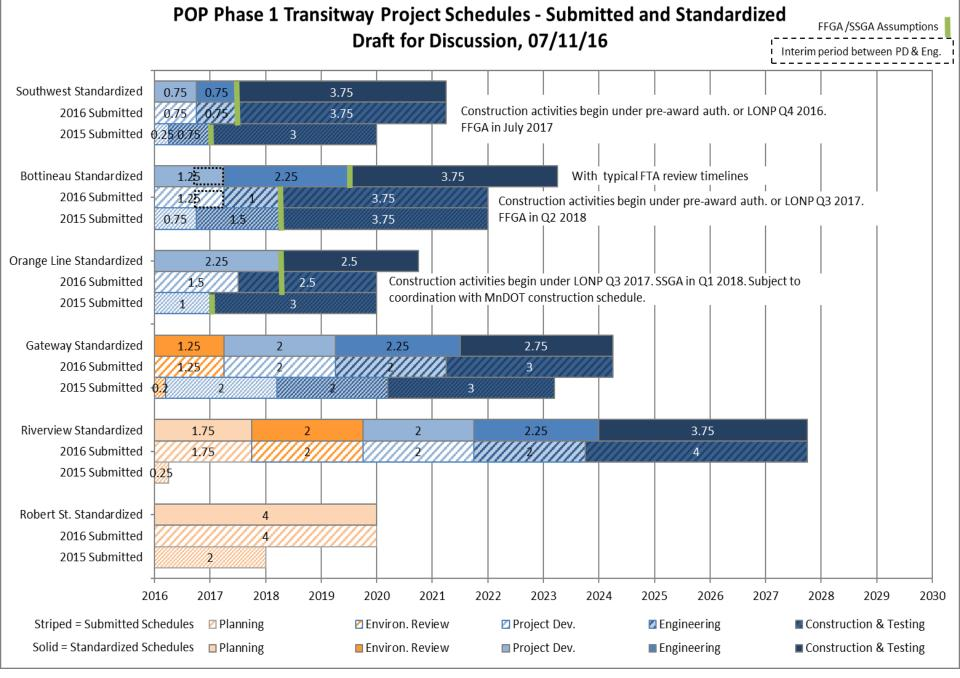




#### Capital Grants

- Eligibility determined by technical readiness and financial capacity
- Lack of state funding continues to be a challenge





Counties Transit Improvement Board



#### **Operating Costs**

- Since 2008, assumed standard annual increase of 3.15%
- Actual increases greater
- Grant requests anticipate an increase of 5.24% for 2017





# Operating Costs – CTIB grants

(\$\$ in millions)

	2015	<u>2016</u> 9	<u>% Change</u>
Blue/Green LRT	\$23,194	\$24,500	5.63%
Northstar Commuter	6,755	7,000	3.62%
Red Line BRT	1,570	1,625	3.47%
Cedar Express bus	171	175	2.89%
I35W S Express bus	_286	353	23.46%
Total	\$31,977	\$33,653	5.24%



# 2016 PoP Phase 1 Projects and Capital Shares

#### Adopted 2016 PoP Phase 1

#### **CTIB Transitways**

- Southwest LRT
- Bottineau LRT
- Orange Line BRT
- Gateway BRT
- Riverview as LRT

#### **Transitway Improvements**

- Blue Line vehicles
- Mall of America Station
- Northstar safety –
   Armstrong & Hanson
- Red Rock BRT

50% Net operating subsidy grants for designated transitways and transitway improvements

#### Assumed Funding Shares

<u>Transitway</u>	<u>2015 %</u>	<u>2015 \$</u>	<u>2016 %</u>	<u>2016 \$</u>
Southwest LRT	30%	\$496 M	27.8%	\$517 M
Bottineau LRT	31%	311 M	31.0%	464 M
Orange Line BRT	30%	45 M	19.9%	30 M
Gateway BRT	35%	170 M	35.0%	170 M
Riverview LRT	80%	836 M	31.0%	420 M

#### 2016 Grant Solicitations



# Grant-Eligible Capital Projects

Southwest LR I	\$137.9 M
Bottineau LRT	66.0 M

I35W South BRT 12.0 M

Total Transitways \$215.9 M

Washington Co Guarantee \$ 1.0 M



# Grant-Eligible Operating Projects

Red Line	\$ 1.6 M
Cedar Ave Express bus	0.2 M
Blue/Green LRT	24.5 M
I-35W South Express bus	0.4 M
Northstar Commuter	<u>7.0 M</u>
Total Transitways	\$33.7 M



#### 2017 Approved Grant Solicitation

.9 M	/
)	5.9 N

Washington County 1.0 M

Net Operating Subsidy 33.7 M

Total Transitways \$250.6 M

Recommendation \$252.0 M



#### Questions?

