BETTER **BUS** STOPS 2018 highlights



Transportation Committee, November 26, 2018 Paul Lamb and Berry Farrington Engineering & Facilities



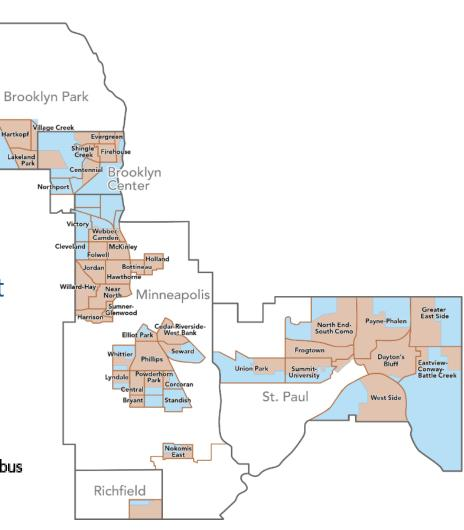
Better Bus Stops Project Goals

- Improve bus stops that enhance access to employment, education, and opportunity
 - Add up to 150 new shelters
 - Replacing up to 100 old shelters
 - Add light and in some cases, heat at up to 75 existing shelters
- Community engagement

Neighborhoods being considered for bus stop improvements



Priority areas for investment





Better Bus Stops Progress

Improvement	2014-2017	2018	Subtotal	Project Goal
Shelters Added	102	23	125	150
- w/ Light			24	
- w/ Heat and Light			11	
Existing Shelters	43	21	64	75
Improved				
- w/ Light			28	
- w/ Heat and Light			36	
Additional shelters				
Existing shelters				
0		50	100	150
	<mark>■</mark> prog	ress ∎go	bal	



Construction





2018 system-wide improvements

- Completed update of all 12,000 Metro Transit bus stops signs
- In shelters starting December 2018 Redesigned schedule information
- 32 aged advertising shelters replaced in 2018, 107 to-date
- ADA pads



5



Community Engagement (2016-2017)



An estimated **7,000 people** participated in community engagement

STREETS**BLOG USA**

How Can Transit Agencies Get Bus Stops Right? The Good: Minneapolis

The Twin Cities' Metro Transit is an example of an agency that is being thoughtful about how to ensure bus riders have a safe and comfortable place to wait. The agency, TransitCenter reports, takes responsibility for bus stops



Shelter Placement Guidelines

Shelter Improvement	Criteria	
Consider adding a shelter: highest priority	100+ daily boardings and priority location*	
Consider adding a shelter: high priority	100+ daily boardings	
Consider adding a shelter: medium priority	30+ daily boardings and priority location	
Consider adding a shelter: lower priority	30+ daily boardings	
Replace shelter	At least 15 daily boardings	
Remove shelter	Fewer than 15 daily boardings	
Consider adding light to shelter	Not a standard shelter feature. Prioritized based on boardings from sunset to sunrise, personal security concerns, and site factors	
Consider adding heat to shelter	Not a standard shelter feature. Considered where there are 100+ daily boardings	

*Priority locations include areas where more households do not have cars, near hospitals, healthcare clinics, social service providers, housing for people with disabilities or older adults, and major transit transfer points.

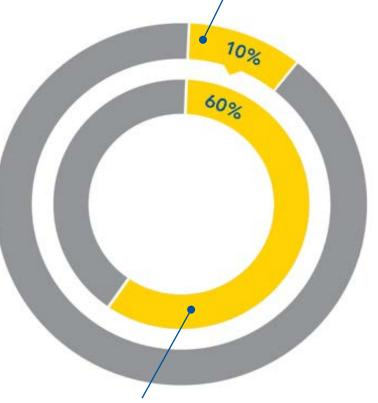
metrotransit.org/ shelter-guidelines



Upcoming 2019


- Achieve goals for 150 additional shelters, improve 75 existing shelters
- Continue replacing older shelters
- More ADA compliant bus stops
- Grow the availability of transit shelters for customers

10% of Metro Transit's 12,000+ bus stops have shelter.



60% of transit customer boardings occur where shelter is available.





Engineering & Facilities

- Gayle Gartner (612) 349-7426
- Paul Lamb (612) 349-7653
- Berry Farrington (612) 349-7378

Transit Information

• Barrett Clausen (612) 349-7115

