

Orange Line Connecting Bus Study Concept Plan

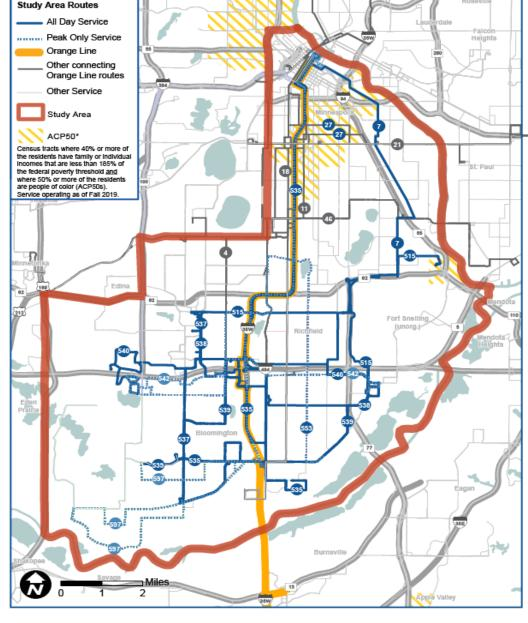
January 25, 2021 Transportation Committee

Cyndi Harper and John Dillery Metro Transit Service Development



Project Goals

- Link Orange Line with significant number of residents, jobs, services
- Retain existing riders and grow ridership in an equitable way
- Simplify route network
- Enhance mobility and connectivity of the transit network
- Complement existing commuter express service in the corridor



Existing Routes



Concept Plan

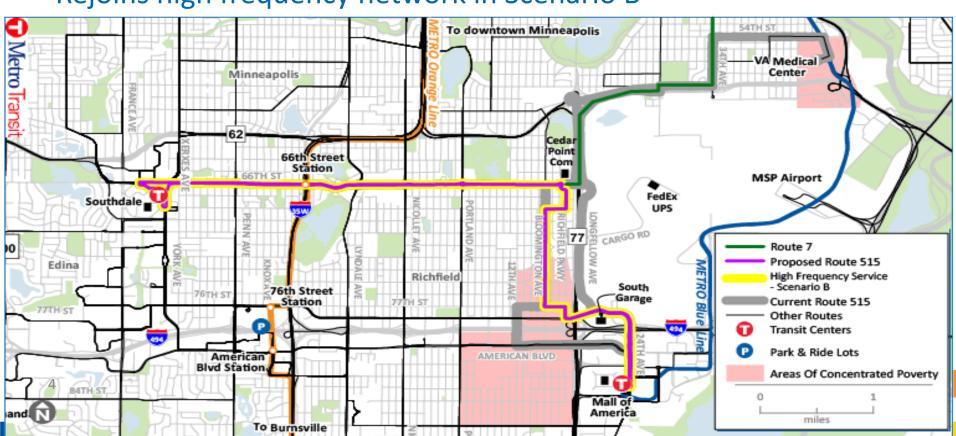
- Scenario A
 - Fall 2020 resources
 - Replace routes 535, 597
 - Provides access to suburban jobs and schools
 - Simplified Routes 515, 540
- Scenario B
 - Fall 2019 resource level
 - Additions to scenario A
 - Route 537
 - Add weekend service on routes 534, 542
 - Improve frequency on routes 515, 538, 540, 542, 547
- Most commuter routes continue to be suspended

January 2021 LEGEND ==== Rush hour or limited service trips METRO Orange Line Local routes connecting with Orange Line Other local routes Park & Ride Transit Center Minneapolis If additional resources are available, higher frequency service, and/or weekend improvements may be added to routes 515, 534, 538, 540, 542, 547. Burnsville

METRO Orange Line Connecting Bus Study Concept Plan

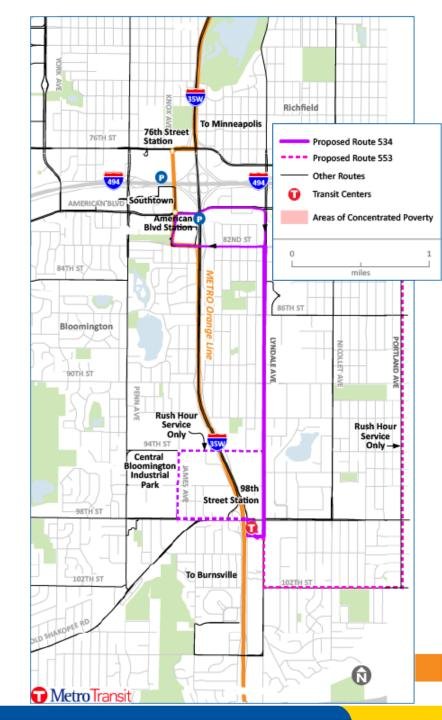
Routes 7 and 515

- Route 515 simplified to one pattern
- Route 515E branch eliminated (other options available)
- Route 515B and C branches combined
- No service on Longfellow Ave.
- Rejoins high frequency network in Scenario B



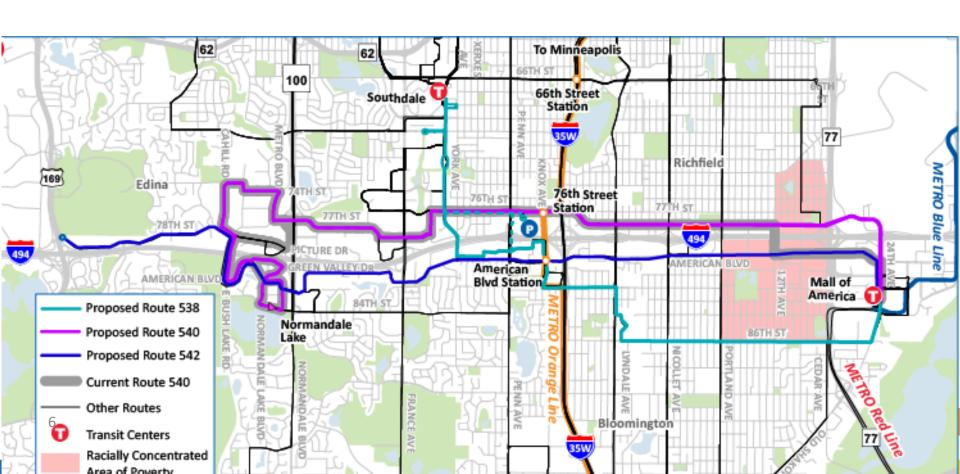
Routes 534 and 553

- Replace Route 535 local service
- New Route 534
 - 98th St., Lyndale Ave. and American Blvd.
 - Select trips via 94th/James Ave (Central Bloomington Industrial Park)
 - Scenario A: Every 20 min. in the peak and 30 min. in the off-peak on weekdays
 - Scenario B adds service on weekends
- Route 553 extension to 98th St. Station



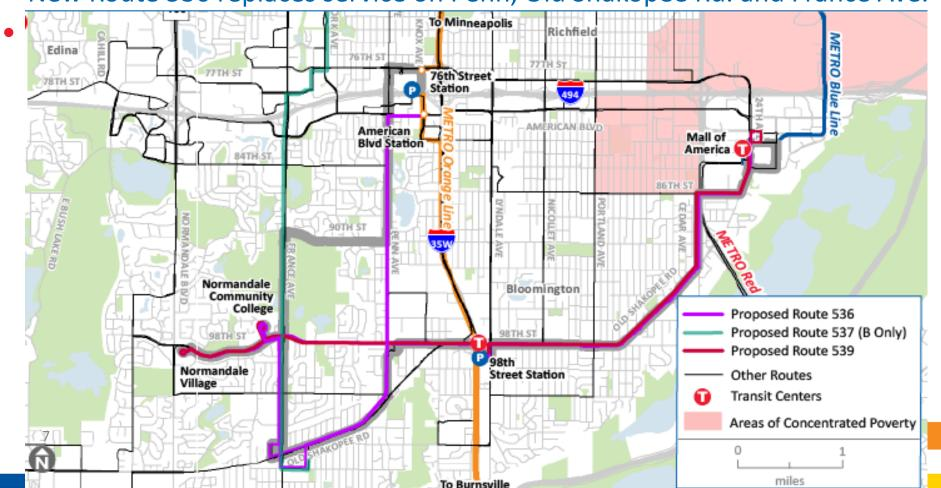
Routes 538, 540 and 542: I-494 Corridor

- Replace Route 535 local service on 76th/ 77th St, American Blvd
- Route 540 simplified to one pattern
- Restore Route 542- extended to Hwy 169 and streamlined to stay south of I-494



Route 536, 537 and 539

- Replace Route 535 local service on 98th St
- Route 539
 - Direct link between Orange Line and Normandale College via 98th St
 - No service on 90th St.
- New Route 536 replaces service on Penn, Old Shakopee Rd. and France Ave.



Routes 547, 548 and 597

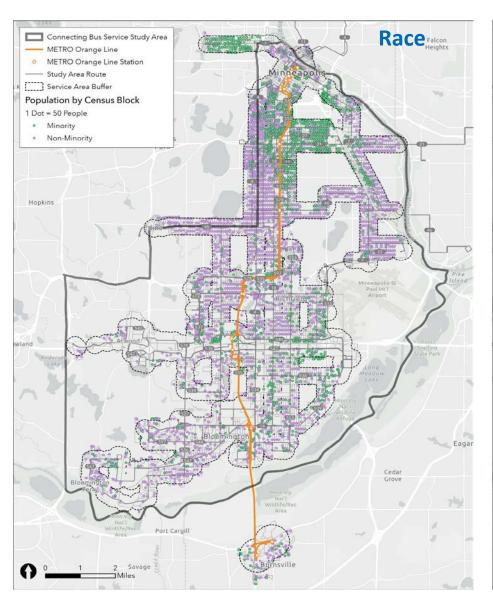
Orange Line replaces Route 597 express service

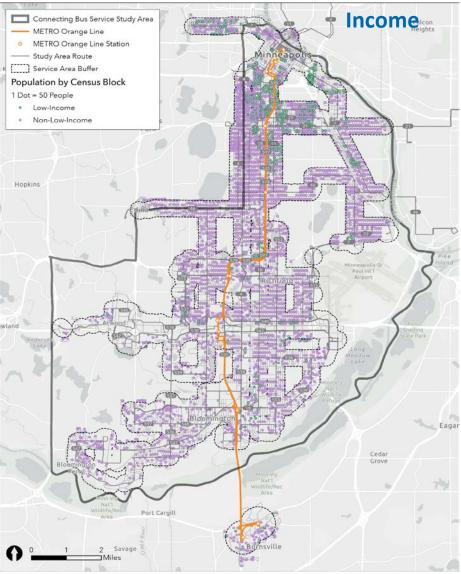
 New local routes make timed connections with Orange Line - New Route 547 replaces Route 597C, E local branches To Minneapolis Bloomington Street Station W OLD SHAKOPEE RD Proposed Route 547 PM Proposed Route 548 ₹ 111TH ST Other Routes SW Bloomington Industrial Area AM Transit Centers Park & Ride Lots

miles

To Burnsville

Equity Considerations







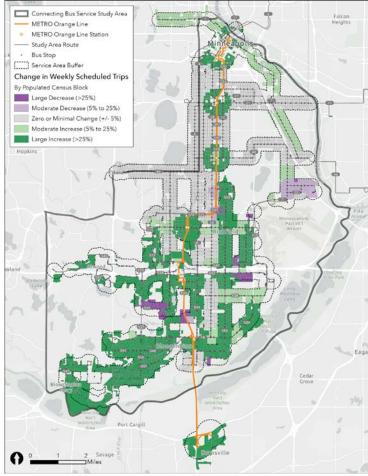
FTA Title VI Service Equity Analysis

Methodology

- Based on residential demographics
- Measures percent increase in weekly trips

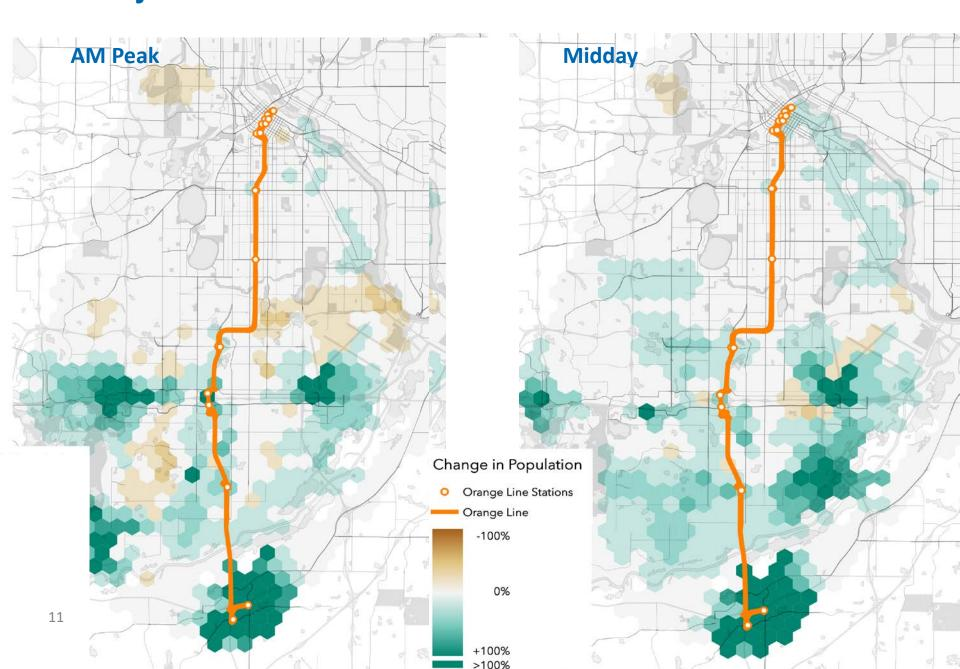
Results

- Increase in service for average resident
- Minorities receive 82% of the benefits nonminorities experience
- Low-income groups see 80% of the benefits non-low income people receive
- Does not reflect access to jobs, other important destinations
- Percentages include suspended routes

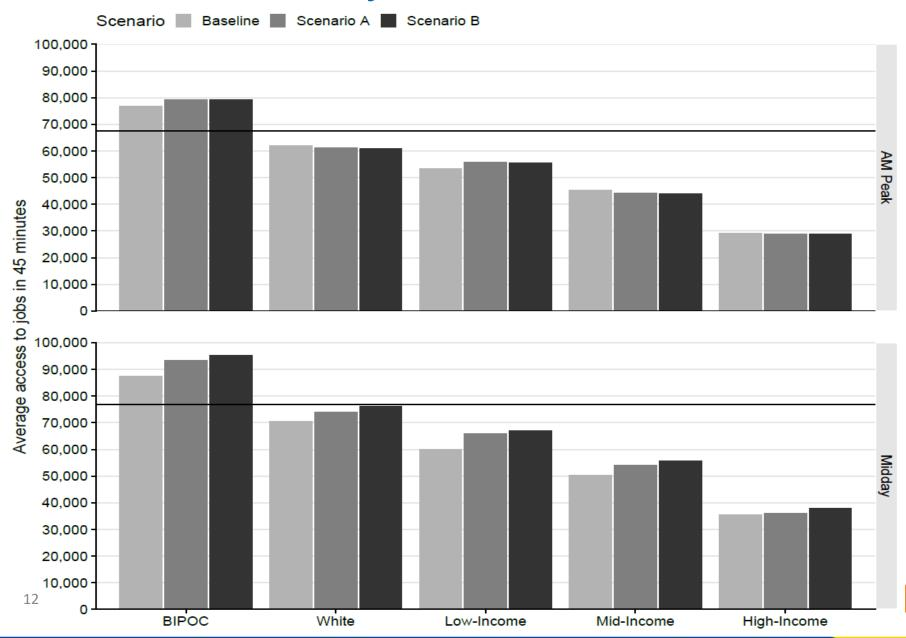


	Population	% Population	Trips Change	
Minority	113,665	38.6%	24.3%	
Non- Minority	180.984	61.4%	29.7%	
Low Income	43,295	14.7%	22.9%	
Non-Low Income	243,943	82.8%	28.6%	
Total	294,649	100.0%	27.6%	

Which jobs can be accessed in 45 minutes?



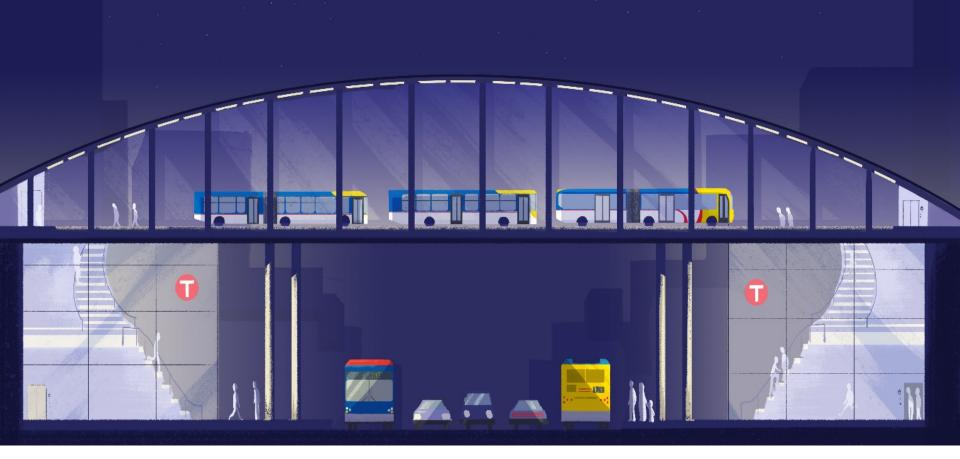
Who can access these jobs?



Key Outreach and Engagement StrategiesPublic Comment Period: January 25-February 22, 2021

- Website
 - Concept Plan Report
 - Video presentation
 - Map-based survey to guide feedback
- In-person intercepts
- Postcard mailer
- Target ethnic and local media
- Invite to virtual meetings
 - Public hearing on Feb. 10
 - Community meetings on Feb. 6 and 9
- Partner with community organizations, college, employers
- Internal outreach





www.metrotransit.org/metro-orange-lineconnecting-bus-service



Scenario A vs B Operating Budget Comparison

	Fall 2019	Fall 2020	Scenario A	Scenario B
Revenue Hours				
Weekday	478	378	369	423
Saturday	219	206	233	274
Sunday	175	168	184	227
WK Equivalent	553	453	452	523
Peak Buses	47	32	34	39

Orange Line

	Opening Day
Revenue Hours	
Weekday	110
Saturday	92
Sunday	92
WK Equivalent	147
Peak Buses	10



