ANNUAL USE ESTIMATE OF THE METROPOLITAN REGIONAL PARKS SYSTEM FOR 2012

BASED ON A FOUR-YEAR AVERAGE OF VISIT DATA FROM 2009 THROUGH 2012





July 2013



Metropolitan Council Members

	Susan Haigh	Chair	
Roxanne Smith	District 1	Edward Reynoso	District 9
Lona Schreiber	District 2	John Đoàn	District 10
Jennifer Munt	District 3	Sandra Rummel	District 11
Gary Van Eyll	District 4	Harry Melander	District 12
Steven Elkins	District 5	Richard Kramer	District 13
James Brimeyer	District 6	Jon Commers	District 14
Gary L. Cunningham	District 7	Steven T. Chávez	District 15
Adam Duininck	District 8	Wendy Wulff	District 16

The mission of the Metropolitan Council is to foster efficient and economic growth for a prosperous metropolitan region. Our priorities are to create a financially sustainable 21st century transportation system, promote dynamic housing opportunities for all, and leverage investments that drive regional economic development.

General phone	651-602-1000
Regional Data Center	651-602-1140
TTY	651-291-0904
Metro Info Line	651-602-1888
E-mail	data.center@metc.state.mn.us
Council Web site	www.metrocouncil.org

On request, this publication will be made available in alternative formats to people with disabilities. Please call the Metropolitan Council Data Center at 651-602-1140 or TTY 651-291-0904.

Printed on recycled paper with a minimum of 20% post-consumer waste.

Report prepared by: Raintry Salk, PhD Senior Parks Researcher Metropolitan Council

Publication No. 78-13-021

Table of Contents

Introduction	1
Table 1: 2012 Visitation Estimate	5
Table 2: Special event counts for 2012	11
Table 3: Comparison of 2011 and 2012 visitation	27
Table 4: Comparison of 2011 and 2012 park vs. trail visitation	27
Table 5: Most-visited regional parks and trails - 2012	28
Table 6: Urban parks visitation - 2012	28
Table 7: Como visitation – park and zoo/conservatory special recreation feature	28
Table 8: Visitation estimates by agency for operations and maintenance formula	
purposes	29
purposes Table 9: Regional Parks System units sample counted 2012	
	30
Table 9: Regional Parks System units sample counted 2012	30 31
Table 9: Regional Parks System units sample counted 2012Table 10: Comparison of estimated visits at the agency level from 2006 to 2012	30 31 32
Table 9: Regional Parks System units sample counted 2012Table 10: Comparison of estimated visits at the agency level from 2006 to 2012Table 11: Top activities in the Regional Park System - 2012	30 31 32 33

Introduction

The seven-county Twin Cities metropolitan area is home to a system of regional parks and trails that are nationally renowned for their beauty, size and variety of features. With 51 parks and reserves, more than 300 miles of interconnected trails, and seven special recreation features, the system provides a wealth of opportunities for recreation, exercise and just plain fun. It also preserves significant green space and wildlife habitat.

The Regional Parks System draws more than 45 million visits every year—more than the Mall of America—and makes communities in the region more vital and attractive.


The Regional Parks System

The Regional Parks System consists of approximately 59,000 acres. The Regional Parks System is operated by 10 partner agencies, including cities, counties, and special park districts, which work with the Council to protect natural resources and provide outdoor recreation for public enjoyment.

Highlights of the 2012 Report

The Metropolitan Council produces a Regional Parks System visit estimate on an annual basis. This report highlights the estimated number of visits to the Metropolitan Regional Parks System for 2012. Visit data is collected within Careach unit, 96 park and trails overall, and extrapolated to produce an annual estimate. A few highlights are as follows:

- An estimated **45,843,800 visits** were made to the Metropolitan Regional Parks System in 2012.
- Annual visits increased 4% from 2011 to 2012.
- Since 2004, annual visits have increased 38%.



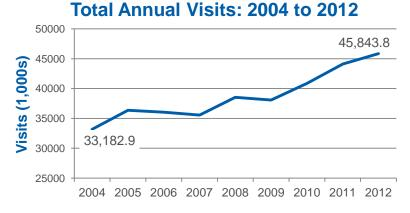
Cedar Lake Farm Regional Park, Scott County

45,843,800

Visits to the Regional Parks System in 2012



Como Regional Park & Special Recreation Feature, St. Paul



- Overall, 25% of all visits in 2012 were to regional trails and 75% were visits to regional parks, park reserves and special recreation features.
 - Although Anoka County Riverfront, Minneapolis Chain of Lakes, and Mississippi Gorge are regional parks, the majority of visits to these parks are for trail use. If the trail visits to these regional parks were included in the trail totals, almost 40% of all 2012 visits were to regional trails.
- Approximately 54% of all estimated visits occurred in regional parks and trails in Minneapolis and St. Paul.



Mississippi Gorge Regional Park, St. Paul

- The share of visits to Minneapolis and St. Paul parks and trails in the regional system has decreased over time (approx. -9% since 2000). The decrease is likely due to the addition of park and trail facilities and population growth occurring outside these two cities.
- Park visits increased most significantly in Carver County's regional parks, wherein visits increased 31.2% from the preceding year.



Minnehaha Regional Park, Minneapolis Park & Recreation Board

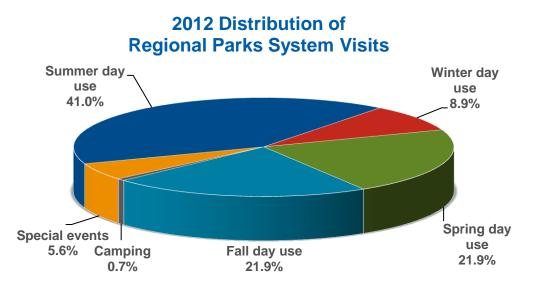
• The City of Bloomington saw the most significant decline in visits to their regional park during the same timeframe, followed by Scott County's regional parks (- 9.4% and -9.3% respectively).

• In 2012, the **Minneapolis Chain of Lakes Regional Park was the most frequently visited** regional park, with over 5.3 million visits. The table below illustrates the five most-visited regional parks, trails and special recreation features in 2012.

The Top-Five Most Frequently Visited Parks in Regional Parks System

Park/Reserve/Trail	2012 Visits
1. Minneapolis Chain of Lakes Regional Park	5,361,200
Como Regional Park, Zoo and Conservatory Special Recreation Feature	4,482,100
3. Mississippi Gorge Regional Park	2,567,600
4. Central Mississippi Riverfront Regional Park	1,827,000
5. Phalen-Keller Regional Park	1,565,600

• The most popular time to visit regional parks is during the summer months (41%).



• Based on the <u>Metropolitan Council Regional Parks and Trails Survey 2008</u>, 55% of all visits to regional parks and trails are considered "local" visits. A local visit is defined as a visit to a park or trail by a person who lives within the jurisdiction of the park agency that owns or operates that park or trail. Conversely, 45% of all visits to regional parks and trails are "non-local" visits, which demonstrate that the system serves a regional audience.

How the Annual Use Estimate is Calculated

Use estimates are reported in "visits." One person entering the park represents one visit. Therefore, if a person visits a particular park once each week for a year, that represents 52 visits to that park.

The annual use estimate is based on the average of four years (2009 – 2012) of summer counts of bikers, pedestrians, horse-riders, boats, vehicles and charter buses that enter the park through recognized park entrances. People in vehicles and buses are not counted individually. To determine the number of people entering in vehicles or

buses, a person-per-vehicle average is multiplied by the number of vehicles or buses in each sample count. The person-per-vehicle averages come from the <u>Metropolitan Council Regional</u> <u>Parks and Trails Survey 2008</u>.

Counts are taken in two-hour samples between Memorial Day and Labor Day. Two-hour samples begin at 8 a.m., 10 a.m., 12 p.m., 2 p.m., 4 p.m. and 6 p.m. The entrances and times are randomly chosen, with the samples split evenly between weekdays and weekends. To



Lebanon Hills Regional Park, Dakota County

accurately estimate summer use, at least 25 samples on weekends and 25 samples on weekdays in each park and trail are necessary, but it is cost-prohibitive to do 50 samples per park and trail every year. Therefore, the samples for the current year and the three previous years are combined to determine the annual use for each park and trail. For each year, at least 16 samples are drawn for each park and trail. The four-year approach results in a minimum of 32 samples on weekends and 32 samples on weekdays, which meets the statistical requirements for estimated visits.



Baker Park Reserve, Three Rivers Park District

The four-year approach reduces the effect of extreme weather or other anomalies on each park's estimated visitation. It reduces the effects of a temporary closure of a popular facility and from road construction to the facility. The four-year average also somewhat underestimates increased visitation associated with a major new facility such as a swim pond or play structure. By the fourth year of the facility's existence, its visitation is fully represented in the data. The annual estimate makes no attempt to correct for

overestimates for temporary closures or underestimates for facility additions. All agencies in the regional system are adding desirable facilities and experiencing temporary closures of facilities that are being redeveloped. Therefore, it is believed that the four-year average has negligible effects when comparing visitation across agencies.

Summer visitation is calculated by taking the total number of people entering the park during each sample and multiplying it by the number of entrances and time slots that sample represents. Winter, spring and fall seasonal visitation estimates are then calculated from the summer visitation using seasonal multiplier data derived from the <u>Metropolitan Council</u> Regional Parks and Trails Survey 2008.

Camping visits are also added to the annual estimate. A camping visit is defined as a camper in the park for any part of a day, so a family of four who camped one night would be counted as 8 total visits. Special events are also added to the annual use estimate when the attendance was greater than 300 people and the event did not take place during the sample counts. If sample counts occurred during a special event, counts were not included in the estimate. Camping and special event data are not averaged across four years since the implementing agencies have records reflecting those types of visits on an annual basis.



Lake Byllesby Regional Park, Dakota County

The Regional Parks System Annual Use Estimate has been calculated since 1995

	Summer	Wir	nter	Sprin	g/Fall	Oth	ner [*]		
Agency/Park	visits (1,000's)	use multiplier	visits (1,000's)	use multiplier	visits (1,000's)	Camping (1,000's)	Special Events (1,000's)	Total Visits (1,000's)	O & M Grant Adjustments
ANOKA COUNTY:									-
Anoka Co. Riverfront RP ¹	106.8	0.245	26.1	1.054	112.5	0.0	0.0	245.5	
Bunker Hills RP	160.1	0.178	28.5	0.957	153.2	34.1	241.8	617.6	
Bunker Hills-Chain of Lakes RT ^B	29.4	0.306	9.0	1.317	38.8	0.0	0.0	77.2	
Central Anoka RT	22.4	0.306	6.9	1.317	29.5	0.0	0.0	58.7	
Coon Creek RT ^B	37.4	0.306	11.4	1.317	49.3	0.0	0.0	98.1	
Coon Rapids Dam RP	211.9	0.178	37.7	0.957	202.8	0.0	18.4	470.8	
East Anoka County RT ^B	20.8	0.306	6.4	1.317	27.4	0.0	0.0	54.6	
Lake George RP	117.4	0.178	20.9	0.957	112.3	0.0	6.3	256.9	
Martin-Island-Linwood Lakes RP	54.4	0.178	9.7	0.957	52.1	0.0	4.6	120.8	
Mississippi River RT	32.1	0.306	9.8	1.317	42.2	0.0	0.0	84.1	
Mississippi West RP ^A	74.4	0.178	13.2	0.957	71.2	0.0	0.0	158.8	
Rice Creek Chain of Lakes PR	124.9	0.178	22.2	0.957	119.6	24.2	50.0	340.9	
Rice Creek North RT	33.9	0.306	10.4	1.317	44.6	0.0	0.0	88.8	
Rice Creek West RT	136.3	0.306	41.7	1.317	179.5	0.0	1.3	358.7	
Rum River RT ^B	19.1	0.306	5.8	1.317	25.1	0.0	0.0	50.0	
Rum River Central RP	33.1	0.178	5.9	0.957	31.6	0.0	0.0	70.6	
RP/PR/SRF subtotals	882.9		164.3		855.3	58.3	321.0	2,281.8	
RT subtotals	331.3		101.4		436.3	0.0	1.3	870.3	
Subtotal:	1,214.2		265.7		1,291.6	58.3	322.3	3,152.0	3,152.0
		Wir	nter	Sprin	g/Fall	Oth	er		
					J , · · ····		_	—	
Annual (Bash							Special Events	Total Visits	O & M Grant
Agency/Park	visits (1,000's)	use multiplier	visits (1,000's)	use multiplier	visits (1,000's)	(1,000's)	(1,000's)	(1,000's)	Adjustments
BLOOMINGTON:		-		-					Adjustments
	visits (1,000's) 309.1	0.178	visits (1,000's) 55.0	0.957	visits (1,000's) 295.9	(1,000's)	(1,000's) 55.1	(1,000's) 715.1	Adjustments
BLOOMINGTON:		-		-					Adjustments 715.1
BLOOMINGTON: Bush and Normandale Lakes RP	309.1	-	55.0 55.0	0.957	295.9	0.0	55.1	715.1	-
BLOOMINGTON: Bush and Normandale Lakes RP	309.1 309.1	0.178	55.0 55.0	0.957	295.9 295.9	0.0 0.0 Oth	55.1	715.1	-
BLOOMINGTON: Bush and Normandale Lakes RP	309.1 309.1	0.178 Wir	55.0 55.0	0.957 Sprin	295.9 295.9	0.0 0.0 Oth	55.1 55.1	715.1 715.1	715.1
BLOOMINGTON: Bush and Normandale Lakes RP Subtotal:	309.1 309.1 Summer	0.178 Wir	55.0 55.0	0.957 Sprin	295.9 295.9 g/Fall	0.0 0.0 Oth Camping	55.1 55.1 er Special Events	715.1 715.1 715.1 Total Visits	715.1
BLOOMINGTON: Bush and Normandale Lakes RP Subtotal: Agency/Park	309.1 309.1 Summer	0.178 Wir	55.0 55.0	0.957 Sprin	295.9 295.9 g/Fall	0.0 0.0 Oth Camping	55.1 55.1 er Special Events	715.1 715.1 715.1 Total Visits	715.1
BLOOMINGTON: Bush and Normandale Lakes RP Subtotal: Agency/Park CARVER COUNTY:	309.1 309.1 Summer visits (1,000's)	0.178 Wir use multiplier	55.0 55.0 nter visits (1,000's)	0.957 Sprin use multiplier	295.9 295.9 g/Fall visits (1,000's)	0.0 0.0 Oth Camping (1,000's)	55.1 55.1 ser Special Events (1,000's)	715.1 715.1 Total Visits (1,000's)	715.1
BLOOMINGTON: Bush and Normandale Lakes RP Subtotal: Agency/Park CARVER COUNTY: Baylor RP	309.1 309.1 Summer visits (1,000's)	0.178 Wir use multiplier 0.178	55.0 55.0 ter visits (1,000's) 5.3	0.957 Sprin use multiplier 0.957	295.9 295.9 g/Fall visits (1,000's) 28.2	0.0 0.0 Oth Camping (1,000's) 20.3	55.1 55.1 ser Special Events (1,000's) 8.2	715.1 715.1 Total Visits (1,000's) 91.5	715.1
BLOOMINGTON: Bush and Normandale Lakes RP Subtotal: Agency/Park CARVER COUNTY: Baylor RP Dakota Rail RT ^B Lake Minnewashta RP Lake Waconia RP	309.1 309.1 Summer visits (1,000's) 29.5 39.7	0.178 Wir use multiplier 0.178 0.000	55.0 55.0 tter visits (1,000's) 5.3 0.0	0.957 Sprin use multiplier 0.957 1.317	295.9 295.9 g/Fall visits (1,000's) 28.2 28.2 52.3	0.0 0.0 Oth Camping (1,000's) 20.3 0.0	55.1 55.1 Special Events (1,000's) 8.2 0.0	715.1 715.1 Total Visits (1,000's) 91.5 92.1	715.1
BLOOMINGTON: Bush and Normandale Lakes RP Subtotal: Agency/Park CARVER COUNTY: Baylor RP Dakota Rail RT ^B Lake Minnewashta RP	309.1 309.1 Summer visits (1,000's) 29.5 39.7 79.3	0.178 Wir use multiplier 0.178 0.000 0.178	55.0 55.0 tter visits (1,000's) 5.3 0.0 14.1	0.957 Sprin use multiplier 0.957 1.317 0.957	295.9 295.9 g/Fall visits (1,000's) 28.2 28.2 52.3 75.8	0.0 0.0 Oth Camping (1,000's) 20.3 0.0 0.0	55.1 55.1 special Events (1,000's) 8.2 0.0 5.0	715.1 715.1 Total Visits (1,000's) 91.5 92.1 174.2	715.1
BLOOMINGTON: Bush and Normandale Lakes RP Subtotal: Agency/Park CARVER COUNTY: Baylor RP Dakota Rail RT ^B Lake Minnewashta RP Lake Waconia RP	309.1 309.1 Summer visits (1,000's) 29.5 39.7 79.3 47.9	0.178 Wir use multiplier 0.178 0.000 0.178 0.178	55.0 55.0 tter visits (1,000's) 5.3 0.0 14.1 8.5	0.957 Sprin use multiplier 0.957 1.317 0.957 0.957	295.9 295.9 g/Fall visits (1,000's) 28.2 52.3 75.8 45.8	0.0 0.0 0th Camping (1,000's) 20.3 0.0 0.0 0.0	55.1 55.1 Special Events (1,000's) 8.2 0.0 5.0 13.1	715.1 715.1 Total Visits (1,000's) 91.5 92.1 174.2 115.3	715.1
BLOOMINGTON: Bush and Normandale Lakes RP Subtotal: Agency/Park CARVER COUNTY: Baylor RP Dakota Rail RT ^B Lake Minnewashta RP Lake Waconia RP Minnesota River Bluffs RT ^A	309.1 309.1 Summer visits (1,000's) 29.5 39.7 79.3 47.9 47.3	0.178 Wir use multiplier 0.178 0.000 0.178 0.178	55.0 55.0 55.0 tter visits (1,000's) 5.3 0.0 14.1 8.5 0.0	0.957 Sprin use multiplier 0.957 1.317 0.957 0.957	295.9 295.9 g/Fall visits (1,000's) 28.2 52.3 75.8 45.8 62.2	0.0 0.0 0th Camping (1,000's) 20.3 0.0 0.0 0.0 0.0 0.0	55.1 55.1 55.1 Special Events (1,000's) 8.2 0.0 5.0 13.1 0.0	715.1 715.1 715.1 715.1 715.1 715.1 91.5 92.1 174.2 115.3 109.5	715.1
BLOOMINGTON: Bush and Normandale Lakes RP Subtotal: Agency/Park CARVER COUNTY: Baylor RP Dakota Rail RT ^B Lake Minnewashta RP Lake Waconia RP Minnesota River Bluffs RT ^A RP/PR/SRF subtotals	309.1 309.1 Summer visits (1,000's) 29.5 39.7 79.3 47.9 47.9 47.3	0.178 Wir use multiplier 0.178 0.000 0.178 0.178	55.0 55.0 55.0 tter visits (1,000's) 5.3 0.0 14.1 8.5 0.0 27.9	0.957 Sprin use multiplier 0.957 1.317 0.957 0.957	295.9 295.9 g/Fall visits (1,000's) 28.2 52.3 75.8 45.8 62.2 149.9	0.0 0.0 0th Camping (1,000's) 20.3 0.0 0.0 0.0 0.0 0.0 0.0 0.0 0.0	55.1 55.1 55.1 Special Events (1,000's) 8.2 0.0 5.0 13.1 0.0 26.2	715.1 715.1 Total Visits (1,000's) 91.5 92.1 1774.2 115.3 109.5 381.0	715.1
BLOOMINGTON: Bush and Normandale Lakes RP Subtotal: Agency/Park CARVER COUNTY: Baylor RP Dakota Rail RT ⁸ Lake Minnewashta RP Lake Waconia RP Minnesota River Bluffs RT ^A RP/PR/SRF subtotals RT subtotals	309.1 309.1 Summer visits (1,000's) 29.5 39.7 79.3 47.9 47.3 156.6 87.0	0.178 Wir use multiplier 0.178 0.000 0.178 0.178	55.0 55.0 55.0 visits (1,000's) 5.3 0.0 14.1 8.5 0.0 27.9 0.0	0.957 Sprin use multiplier 0.957 1.317 0.957 0.957	295.9 295.9 g/Fall visits (1,000's) 28.2 52.3 75.8 45.8 62.2 149.9 114.6	0.0 0.0 0th Camping (1,000's) 20.3 0.0 0.0 0.0 0.0 0.0 0.0 0.0	55.1 55.1 55.1 Special Events (1,000's) 8.2 0.0 5.0 13.1 0.0 26.2 0.0	715.1 715.1 Total Visits (1,000's) 91.5 92.1 1774.2 115.3 109.5 381.0 201.6	715.1 O & M Grant Adjustments
BLOOMINGTON: Bush and Normandale Lakes RP Subtotal: Agency/Park CARVER COUNTY: Baylor RP Dakota Rail RT ^B Lake Minnewashta RP Lake Waconia RP Minnesota River Bluffs RT ^A RP/PR/SRF subtotals RT subtotals Subtotal: Notes: All visits are listed in units of 1,000 (i.e., "50.5" i	309.1 309.1 Summer visits (1,000's) 29.5 39.7 79.3 47.9 47.3 156.6 87.0 243.7 s equivalent to 50,500 vis	0.178 Wir use multiplier 0.178 0.000 0.178 0.178 0.000	55.0 55.0 55.0 visits (1,000's) 5.3 0.0 14.1 8.5 0.0 27.9 0.0	0.957 Sprin use multiplier 0.957 1.317 0.957 0.957	295.9 295.9 g/Fall visits (1,000's) 28.2 52.3 75.8 45.8 62.2 149.9 114.6	0.0 0.0 0th Camping (1,000's) 20.3 0.0 0.0 0.0 0.0 0.0 0.0 0.0	55.1 55.1 55.1 Special Events (1,000's) 8.2 0.0 5.0 13.1 0.0 26.2 0.0	715.1 715.1 Total Visits (1,000's) 91.5 92.1 1774.2 115.3 109.5 381.0 201.6	715.1 O & M Grant Adjustments
BLOOMINGTON: Bush and Normandale Lakes RP Subtotal: Agency/Park CARVER COUNTY: Baylor RP Dakota Rail RT ^B Lake Minnewashta RP Lake Minnewashta RP Lake Waconia RP Minnesota River Bluffs RT ^A RP/PR/SRF subtotals RT subtotals Subtotal: Notes: All visits are listed in units of 1,000 (i.e., "50.5" i RP = Regional Park; PR = Park Reserve; RT = Reg	309.1 309.1 309.1 Summer visits (1,000's) 29.5 39.7 79.3 47.9 47.3 47.9 47.3 156.6 87.0 243.7 s equivalent to 50,500 vis gional Trail; SRF = Special	0.178 Wir use multiplier 0.178 0.000 0.178 0.178 0.000	55.0 55.0 55.0 1ter visits (1,000's) 5.3 0.0 14.1 8.5 0.0 27.9 0.0 27.9	0.957 Sprin use multiplier 0.957 1.317 0.957 1.317	295.9 295.9 g/Fall visits (1,000's) 28.2 52.3 75.8 45.8 62.2 149.9 114.6 264.5	0.0 0.0 0th Camping (1,000's) 20.3 0.0 0.0 0.0 0.0 0.0 0.0 0.0 0.0 0.0	55.1 55.1 55.1 Special Events (1,000's) 8.2 0.0 5.0 13.1 0.0 26.2 0.0 26.2	715.1 715.1 715.1 715.1 715.1 715.1 91.5 92.1 174.2 115.3 109.5 381.0 201.6 582.6	715.1 O & M Grant Adjustments 582.6
BLOOMINGTON: Bush and Normandale Lakes RP Subtotal: Agency/Park CARVER COUNTY: Baylor RP Dakota Rail RT ^B Lake Minnewashta RP Lake Maconia RP Minnesota River Bluffs RT ^A RP/PR/SRF subtotals RT subtotals Subtotal: Notes: All visits are listed in units of 1,000 (i.e., "50.5" i	309.1 309.1 309.1 Summer 29.5 39.7 79.3 47.9 47.3 47.9 47.3 243.7 s equivalent to 50,500 viss jional Trail; SRF = Special I visit is one person in the participation of the parti	0.178 Wir use multiplier 0.178 0.000 0.178 0.178 0.000	55.0 55.0 55.0 1ter visits (1,000's) 5.3 0.0 14.1 8.5 0.0 27.9 0.0 27.9	0.957 Sprin use multiplier 0.957 1.317 0.957 1.317	295.9 295.9 g/Fall visits (1,000's) 28.2 52.3 75.8 45.8 62.2 149.9 114.6 264.5	0.0 0.0 0th Camping (1,000's) 20.3 0.0 0.0 0.0 0.0 0.0 0.0 0.0 0.0 0.0	55.1 55.1 55.1 Special Events (1,000's) 8.2 0.0 5.0 13.1 0.0 26.2 0.0 26.2	715.1 715.1 715.1 715.1 715.1 715.1 91.5 92.1 174.2 115.3 109.5 381.0 201.6 582.6	715.1 O & M Grant Adjustments 582.6
BLOOMINGTON: Bush and Normandale Lakes RP Subtotal: Agency/Park CARVER COUNTY: Baylor RP Dakota Rail RT ^B Lake Minnewashta RP Lake Waconia RP Minnesota River Bluffs RT ^A RP/PR/SRF subtotals RT subtotals Subtotal: Notes: All visits are listed in units of 1,000 (i.e., "50.5" i RP = Regional Park; PR = Park Reserve; RT = Reg * OTHER: Camping is in "visitor-days," where each	309.1 309.1 309.1 Summer visits (1,000's) 29.5 39.7 79.3 47.9 47.3 156.6 87.0 243.7 s sequivalent to 50,500 vis gional Trail; SRF = Special I visit is one person in the parts	0.178 Wir use multiplier 0.178 0.000 0.178 0.178 0.000 0.178 0.000 0.178 0.000 0.178 0.178 0.000 0.178 0.178 0.000 0.178 0.178 0.000 0.178 0.178 0.178 0.000 0.178 0.178 0.000 0.178 0.000 0.178 0.178 0.1000 0.178 0.178 0.1000 0.178 0.1000 0.178 0.000 0.178 0.1000 0.178 0.000 0.178 0.000 0.178 0.000 0.178 0.000 0.178 0.000 0.178 0.000 0.178 0.000 0.178 0.000 0.178 0.000 0.178 0.0000 0.0000 0.0000 0.00000 0.00000 0.0000 0.0000 0.0000 0.000000 0.00000 0.0000	55.0 55.0 55.0 1ter visits (1,000's) 5.3 0.0 14.1 8.5 0.0 27.9 0.0 27.9 0.0 27.9	0.957 Sprin use multiplier 0.957 1.317 0.957 0.957 1.317 0.957 1.317	295.9 295.9 g/Fall visits (1,000's) 28.2 52.3 75.8 45.8 62.2 149.9 114.6 264.5	0.0 0.0 0th Camping (1,000's) 20.3 0.0 0.0 0.0 0.0 0.0 0.0 0.0 0.0 0.0	55.1 55.1 55.1 Special Events (1,000's) 8.2 0.0 5.0 13.1 0.0 26.2 0.0 26.2	715.1 715.1 715.1 715.1 715.1 715.1 91.5 92.1 174.2 115.3 109.5 381.0 201.6 582.6	715.1 O & M Grant Adjustments 582.6
BLOOMINGTON: Bush and Normandale Lakes RP Subtotal: Agency/Park CARVER COUNTY: Baylor RP Dakota Rail RT ^B Lake Minnewashta RP Lake Waconia RP Minnesota River Bluffs RT ^A RP/PR/SRF subtotals RT subtotals Subtotal: Notes: All visits are listed in units of 1,000 (i.e., "50.5" i RP = Regional Park; PR = Park Reserve; RT = Reg * OTHER: Camping is in "visitor-days," where each Special events and situations are detailed in Table 2	309.1 309.1 309.1 Summer visits (1,000's) 29.5 39.7 79.3 47.9 47.3 156.6 87.0 243.7 s sequivalent to 50,500 vis gional Trail; SRF = Special I visit is one person in the parts	0.178 Wir use multiplier 0.178 0.000 0.178 0.178 0.000 0.178 0.000 0.178 0.000 0.178 0.178 0.000 0.178 0.178 0.000 0.178 0.178 0.000 0.178 0.178 0.178 0.000 0.178 0.178 0.000 0.178 0.000 0.178 0.178 0.1000 0.178 0.178 0.1000 0.178 0.1000 0.178 0.000 0.178 0.1000 0.178 0.000 0.178 0.000 0.178 0.000 0.178 0.000 0.178 0.000 0.178 0.000 0.178 0.000 0.178 0.000 0.178 0.000 0.178 0.0000 0.0000 0.0000 0.00000 0.00000 0.0000 0.0000 0.0000 0.000000 0.00000 0.0000	55.0 55.0 55.0 1ter visits (1,000's) 5.3 0.0 14.1 8.5 0.0 27.9 0.0 27.9 0.0 27.9	0.957 Sprin use multiplier 0.957 1.317 0.957 0.957 1.317 0.957 1.317	295.9 295.9 g/Fall visits (1,000's) 28.2 52.3 75.8 45.8 62.2 149.9 114.6 264.5	0.0 0.0 0th Camping (1,000's) 20.3 0.0 0.0 0.0 0.0 0.0 0.0 0.0 0.0 0.0	55.1 55.1 55.1 Special Events (1,000's) 8.2 0.0 5.0 13.1 0.0 26.2 0.0 26.2	715.1 715.1 715.1 715.1 715.1 715.1 91.5 92.1 174.2 115.3 109.5 381.0 201.6 582.6	715.1 O & M Grant Adjustments 582.6

	Summer	Wir	nter	Sprin	g/Fall	Oth	ner		
Agency/Park	visits (1,000's)	use multiplier	visits (1,000's)	use multiplier	visits (1,000's)	Camping (1,000's)	Special Events (1,000's)	Total Visits (1,000's)	O & M Grant Adjustments
DAKOTA COUNTY:									-
Big Rivers RT	42.5	0.306	13.0	1.317	55.9	0.0	0.0	111.4	
Lake Byllesby RP	48.2	0.178	8.6	0.957	46.1	19.2	0.0	122.0	
Lebanon Hills RP	228.7	0.178	40.7	0.957	218.9	33.4	22.5	544.2	
Miesville Ravine PR	27.2	0.178	4.8	0.957	26.1	0.0	0.0	58.1	
Mississippi River RT	15.4	0.306	4.7	1.317	20.2	0.0	1.4	41.7	
North Urban RT	7.7	0.306	2.4	1.317	10.2	0.0	0.0	20.3	
Spring Lake PR	43.1	0.178	7.7	0.957	41.3	0.0	44.3	136.4	
RP/PR/SRF subtotals	347.2		61.8		332.3	52.6	66.8	860.7	
RT subtotals	65.5		20.1		86.3	0.0	1.4	173.3	
Subtotal:	412.8		81.9		418.6	52.6	68.2	1,034.0	1,034.0
	Summer	Wir	nter	Sprin	g/Fall	Oth	ner		
Agency/Park	visits (1,000's)	use multiplier	visits (1,000's)	use multiplier	visits (1,000's)	Camping (1,000's)	Special Events (1,000's)	Total Visits (1,000's)	O & M Grant Adjustments
MPLS. PARK & RECREATION BOARD:		doo manphor	1010 (1,000 0)			(1,000 0)	(1,000 0)	(1,000 3)	Aujustinentis
Cedar Lake RT	159.4	0.306	48.8	1.317	210.0	0.0	0.5	418.7	
Central Mississippi Riverfront RP	754.4	0.306	134.3	0.957	721.9	0.0	216.5	1,827.0	
Columbia Parkway RT	28.7	0.306	8.8	1.317	37.8	0.0	0.0	75.2	
Kenilworth RT	216.2	0.306	66.2	1.317	284.8	0.0	0.0	567.2	
Luce Line RT	51.0	0.306	15.6	1.317	67.1	0.0	0.0	133.6	
Minneapolis Chain-of-Lakes RP ¹	2,266.1	0.245	555.2	1.054	2,388.5	0.0	151.5	5,361.2	
Minnehaha Parkway RT	512.9	0.306	157.0	1.317	675.5	0.0	11.7	1,357.1	
Minnehaha RP	626.1	0.178	111.4	0.957	599.1	0.0	24.6	1,361.2	
Mississippi Gorge RP	403.1	0.306	123.3	1.317	530.9	0.0	24.1	1,081.4	
Northeast Diagonal RT	67.5	0.306	20.6	1.317	88.9	0.0	0.0	177.0	
Nokomis-Hiawatha RP	606.7	0.178	108.0	0.957	580.6	0.0	42.5	1,337.7	
North Mississippi RP	90.3	0.178	16.1	0.957	86.4	0.0	4.4	197.1	
Ridgeway Parkway RT	7.1	0.306	2.2	1.317	9.3	0.0	0.0	18.5	
St. Anthony Parkway RT	87.4	0.306	26.7	1.317	115.1	0.0	0.0	229.3	
Shingle Creek RT ^C	44.6	0.306	13.6	1.317	58.7	0.0	0.0	116.9	
Theodore Wirth RP	174.4	0.178	31.0	0.957	166.9	0.0	6.1	378.5	
Victory (Wirth) Memorial Parkway RT	222.1	0.306	68.0	1.317	292.5	0.0	3.7	586.3	
RP/PR/SRF subtotals	4,920.9		1,079.4		5,074.3	0.0	469.6	11,544.1	
RT subtotals	1,396.8		427.4		1,839.6	0.0	15.9	3,679.8	
Subtotal:	6,317.8		1,506.8		6,913.9	0.0	485.5	15,223.9	15,223.9
Notes:							İ		
All visits are listed in units of 1,000 (i.e., "50.5"	is equivalent to 50,500 vis	its).							
RP = Regional Park; PR = Park Reserve; RT = Re									
* OTHER: Camping is in "visitor-days," where each Special events and situations are detailed in Table		ark for one day. A f	amily of four staying	one night would ha	ve 8 visitor-days.	Special events inclu	ide events over 300 a	and any unusual park-sp	ecific situations.
¹ In this park the vast majority of users are trail use	rs. The multipliers were adj	usted to reflect the	mix of trail and park	use.					
^c 3rd year sampled									

	Summer	Wir	nter	Sprin	g/Fall	Oth	ner [*]		
Agency/Park	visits (1,000's)	use multiplier	visits (1,000's)	use multiplier	visits (1,000's)	Camping (1,000's)	Special Events (1,000's)	Total Visits (1,000's)	O & M Grant Adjustments
RAMSEY COUNTY									-
Bald Eagle-Otter Lake RP	125.5	0.178	22.3	0.957	120.1	0.0	82.8	350.8	
Battle Creek RP	295.2	0.178	52.5	0.957	282.5	0.0	8.5	638.8	
Birch Lake RT	38.2	0.306	11.7	1.317	50.3	0.0	1.5	101.6	
Bruce Vento RT	128.6	0.306	39.4	1.317	169.4	0.0	0.3	337.7	
Grass-Vadnais-Snail Lake RP	301.7	0.178	53.7	0.957	288.8	0.0	0.6	644.8	
Highway 96 RT	205.4	0.306	62.9	1.317	270.5	0.0	1.0	539.7	
Keller RP	223.3	0.178	39.7	0.957	213.7	0.0	0.9	477.6	
Long Lake RP	187.3	0.178	33.3	0.957	179.2	0.0	27.2	427.1	
Rice Creek North RT	82.3	0.306	25.2	1.317	108.4	0.0	0.0	216.0	
Rice Creek West RT	64.7	0.306	19.8	1.317	85.2	0.0	0.9	170.6	
Tony Schmidt RP	137.4	0.178	24.5	0.957	131.5	0.0	3.0	296.4	
Trout Brook RT	34.3	0.306	10.5	1.317	45.2	0.0	0.3	90.3	
RP/PR/SRF subtotals	1,270.4		226.1		1,215.8	0.0	123.2	2,835.5	
RT subtotals	553.5		169.4		729.0	0.0	4.1	1,456.0	
Subtotal:	1,823.9		395.5		1,944.8	0.0	127.3	4,291.5	4,291.5
	Summer	Wir	nter	Sprin	g/Fall	Oth	ner [*]		
Agency/Park	visits (1,000's)	use multiplier	visits (1,000's)	use multiplier	visits (1,000's)	Camping (1,000's)	Special Events (1,000's)	Total Visits (1,000's)	O & M Grant Adjustments
		aco manpion				(.,)	(.,)		rajaotinonto
0 .								(, ,	
CITY OF ST. PAUL	80.0	0.306	27.5	-	118 /	0.0	0.0	235.0	
CITY OF ST. PAUL Bruce Vento RT	89.9	0.306	27.5	1.317	118.4	0.0	0.0	235.9 447.3	
CITY OF ST. PAUL Bruce Vento RT Cherokee Heights RP	209.5	0.178	37.3	1.317 0.957	200.5	0.0	0.0	447.3	
CITY OF ST. PAUL Bruce Vento RT Cherokee Heights RP Como RP, Zoo & Conservatory SRF	209.5 1,843.6	0.178 0.178	37.3 328.2	1.317 0.957 0.957	200.5 1,764.4	0.0	0.0 545.9	447.3 4,482.1	
CITY OF ST. PAUL Bruce Vento RT Cherokee Heights RP Como RP, Zoo & Conservatory SRF Hidden Falls-Crosby Farm RP	209.5 1,843.6 221.5	0.178 0.178 0.178	37.3 328.2 39.4	1.317 0.957 0.957 0.957	200.5 1,764.4 212.0	0.0 0.0 0.0	0.0 545.9 9.4	447.3 4,482.1 482.3	
CITY OF ST. PAUL Bruce Vento RT Cherokee Heights RP Como RP, Zoo & Conservatory SRF Hidden Falls-Crosby Farm RP Indian Mounds RP	209.5 1,843.6 221.5 137.1	0.178 0.178 0.178 0.178 0.178	37.3 328.2 39.4 24.4	1.317 0.957 0.957	200.5 1,764.4 212.0 131.2	0.0	0.0 545.9 9.4 3.3	447.3 4,482.1	
CITY OF ST. PAUL Bruce Vento RT Cherokee Heights RP Como RP, Zoo & Conservatory SRF Hidden Falls-Crosby Farm RP Indian Mounds RP Lilydale-Harriet Island RP	209.5 1,843.6 221.5	0.178 0.178 0.178	37.3 328.2 39.4	1.317 0.957 0.957 0.957 0.957 0.957	200.5 1,764.4 212.0	0.0 0.0 0.0 0.0	0.0 545.9 9.4	447.3 4,482.1 482.3 296.0	
CITY OF ST. PAUL Bruce Vento RT Cherokee Heights RP Como RP, Zoo & Conservatory SRF Hidden Falls-Crosby Farm RP Indian Mounds RP	209.5 1,843.6 221.5 137.1 246.5	0.178 0.178 0.178 0.178 0.178 0.178	37.3 328.2 39.4 24.4 43.9	1.317 0.957 0.957 0.957 0.957 0.957	200.5 1,764.4 212.0 131.2 235.9	0.0 0.0 0.0 0.0 0.0	0.0 545.9 9.4 3.3 308.4	447.3 4,482.1 482.3 296.0 834.5	
CITY OF ST. PAUL Bruce Vento RT Cherokee Heights RP Como RP, Zoo & Conservatory SRF Hidden Falls-Crosby Farm RP Indian Mounds RP Lilydale-Harriet Island RP Mississippi Gorge RP	209.5 1,843.6 221.5 137.1 246.5 548.8	0.178 0.178 0.178 0.178 0.178 0.178 0.306	37.3 328.2 39.4 24.4 43.9 167.9	1.317 0.957 0.957 0.957 0.957 0.957 0.957 1.317	200.5 1,764.4 212.0 131.2 235.9 722.8	0.0 0.0 0.0 0.0 0.0 0.0 0.0	0.0 545.9 9.4 3.3 308.4 46.7 52.8	447.3 4,482.1 482.3 296.0 834.5 1,486.2	
CITY OF ST. PAUL Bruce Vento RT Cherokee Heights RP Como RP, Zoo & Conservatory SRF Hidden Falls-Crosby Farm RP Indian Mounds RP Lilydale-Harriet Island RP Mississippi Gorge RP Phalen RP	209.5 1,843.6 221.5 137.1 246.5 548.8 485.0	0.178 0.178 0.178 0.178 0.178 0.178 0.306 0.178	37.3 328.2 39.4 24.4 43.9 167.9 86.3	1.317 0.957 0.957 0.957 0.957 0.957 0.957 1.317 0.957	200.5 1,764.4 212.0 131.2 235.9 722.8 464.2	0.0 0.0 0.0 0.0 0.0 0.0 0.0 0.0	0.0 545.9 9.4 3.3 308.4 46.7 52.8 0.0	447.3 4,482.1 482.3 296.0 834.5 1,486.2 1,088.3	
CITY OF ST. PAUL Bruce Vento RT Cherokee Heights RP Como RP, Zoo & Conservatory SRF Hidden Falls-Crosby Farm RP Indian Mounds RP Lilydale-Harriet Island RP Mississippi Gorge RP Phalen RP Samuel Morgan RT	209.5 1,843.6 221.5 137.1 246.5 548.8 485.0 136.4	0.178 0.178 0.178 0.178 0.178 0.178 0.306 0.178	37.3 328.2 39.4 24.4 43.9 167.9 86.3 41.7	1.317 0.957 0.957 0.957 0.957 0.957 0.957 1.317 0.957	200.5 1,764.4 212.0 131.2 235.9 722.8 464.2 179.6	0.0 0.0 0.0 0.0 0.0 0.0 0.0 0.0 0.0	0.0 545.9 9.4 3.3 308.4 46.7 52.8 0.0 966.6	447.3 4,482.1 482.3 296.0 834.5 1,486.2 1,088.3 357.8	
CITY OF ST. PAUL Bruce Vento RT Cherokee Heights RP Como RP, Zoo & Conservatory SRF Hidden Falls-Crosby Farm RP Indian Mounds RP Lilydale-Harriet Island RP Mississippi Gorge RP Phalen RP Samuel Morgan RT RP/PR/SRF subtotals	209.5 1,843.6 221.5 137.1 246.5 548.8 485.0 136.4 3,692.0	0.178 0.178 0.178 0.178 0.178 0.178 0.306 0.178	37.3 328.2 39.4 24.4 43.9 167.9 86.3 41.7 727.4	1.317 0.957 0.957 0.957 0.957 0.957 0.957 1.317 0.957	200.5 1,764.4 212.0 131.2 235.9 722.8 464.2 179.6 3,730.8	0.0 0.0 0.0 0.0 0.0 0.0 0.0 0.0 0.0 0.0	0.0 545.9 9.4 3.3 308.4 46.7 52.8 0.0 966.6	447.3 4,482.1 482.3 296.0 834.5 1,486.2 1,088.3 357.8 9,116.8	9,710.5
CITY OF ST. PAUL Bruce Vento RT Cherokee Heights RP Como RP, Zoo & Conservatory SRF Hidden Falls-Crosby Farm RP Indian Mounds RP Lilydale-Harriet Island RP Mississippi Gorge RP Phalen RP Samuel Morgan RT RP/PR/SRF subtotals RT subtotals	209.5 1,843.6 221.5 137.1 246.5 548.8 485.0 136.4 3,692.0 226.3	0.178 0.178 0.178 0.178 0.178 0.178 0.306 0.178	37.3 328.2 39.4 24.4 43.9 167.9 86.3 41.7 727.4 69.3	1.317 0.957 0.957 0.957 0.957 0.957 0.957 1.317 0.957	200.5 1,764.4 212.0 131.2 235.9 722.8 464.2 179.6 3,730.8 298.1	0.0 0.0 0.0 0.0 0.0 0.0 0.0 0.0 0.0 0.0	0.0 545.9 9.4 3.3 308.4 46.7 52.8 0.0 966.6 0.0	447.3 4,482.1 482.3 296.0 834.5 1,486.2 1,088.3 357.8 9,116.8 593.7	9,710.5
CITY OF ST. PAUL Bruce Vento RT Cherokee Heights RP Como RP, Zoo & Conservatory SRF Hidden Falls-Crosby Farm RP Indian Mounds RP Lilydale-Harriet Island RP Mississippi Gorge RP Phalen RP Samuel Morgan RT RP/PR/SRF subtotals RT subtotals Subtotal: Notes: All visits are listed in units of 1,000 (i.e., "50.5"	209.5 1,843.6 221.5 137.1 246.5 548.8 485.0 136.4 3,692.0 226.3 3,918.3 is equivalent to 50,500 vis	0.178 0.178 0.178 0.178 0.178 0.306 0.178 0.306	37.3 328.2 39.4 24.4 43.9 167.9 86.3 41.7 727.4 69.3	1.317 0.957 0.957 0.957 0.957 0.957 0.957 1.317 0.957	200.5 1,764.4 212.0 131.2 235.9 722.8 464.2 179.6 3,730.8 298.1	0.0 0.0 0.0 0.0 0.0 0.0 0.0 0.0 0.0 0.0	0.0 545.9 9.4 3.3 308.4 46.7 52.8 0.0 966.6 0.0	447.3 4,482.1 482.3 296.0 834.5 1,486.2 1,088.3 357.8 9,116.8 593.7	9,710.5
CITY OF ST. PAUL Bruce Vento RT Cherokee Heights RP Como RP, Zoo & Conservatory SRF Hidden Falls-Crosby Farm RP Indian Mounds RP Lilydale-Harriet Island RP Mississippi Gorge RP Phalen RP Samuel Morgan RT RP/PR/SRF subtotals RT subtotals Subtotal: Notes:	209.5 1,843.6 221.5 137.1 246.5 548.8 485.0 136.4 3,692.0 226.3 3,918.3 is equivalent to 50,500 vis gional Trail; SRF = Special	0.178 0.178 0.178 0.178 0.306 0.306 0.178 0.306 0.306	37.3 328.2 39.4 24.4 43.9 167.9 86.3 41.7 727.4 69.3 796.7	1.317 0.957 0.957 0.957 0.957 0.957 1.317 0.957 1.317	200.5 1,764.4 212.0 131.2 235.9 722.8 464.2 179.6 3,730.8 298.1 4,028.9	0.0 0.0 0.0 0.0 0.0 0.0 0.0 0.0 0.0 0.0	0.0 545.9 9.4 3.3 308.4 46.7 52.8 0.0 966.6 0.0 966.6	447.3 4,482.1 482.3 296.0 834.5 1,486.2 1,088.3 357.8 9,116.8 593.7 9,710.5	· · · · · · · · · · · · · · · · · · ·

	Summer	Wir	nter	Sprin	ig/Fall	Oth	ner [*]		
Agency/Park	visits (1,000's)	use multiplier	visits (1,000's)	use multiplier	visits (1,000's)	Camping (1,000's)	Special Events (1,000's)	Total Visits (1,000's)	O & M Grant Adjustments
SCOTT COUNTY									
Cedar Lake Farm RP ¹	14.5	0.000	0.0	0.160	2.3	1.3	2.9	21.0	
Scott County RT	102.6	0.306	31.4	1.317	135.1	0.0	0.0	269.0	
RP/PR/SRF subtotals	14.5		0.0		2.3	1.3	2.9	21.0	
RT subtotals	102.6		31.4		135.1	0.0	0.0	269.0	
Subtotal:	117.0		31.4		137.4	1.3	2.9	290.0	290.0
	Summer	Wir	nter	Sprin	g/Fall	Oth	ner		
Agency/Park	visits (1,000's)	use multiplier	visits (1,000's)	use multiplier	visits (1,000's)	Camping (1,000's)	Special Events (1,000's)	Total Visits (1,000's)	O & M Grant Adjustments
THREE RIVERS SCOTT COUNTY									
Cleary Lake RP	120.0	0.178	21.4	0.957	114.8	12.8	2.9	271.8	
Murphy-Hanrehan PR	26.0	0.178	4.6	0.957	24.9	0.5	0.7	56.7	
RP/PR/SRF subtotals	145.9		26.0		139.7	13.3	3.6	328.5	
RT subtotals	0.0		0.0		0.0	0.0	0.0	0.0	
Three Rivers - Scott Subtotal:	145.9		26.0		139.7	13.3	3.6	328.5	328.5
Notes:									
All visits are listed in units of 1,000 (i.e., "50.5"									
RP = Regional Park; PR = Park Reserve; RT = Re	egional Trail; SRF = Special	Recreation Feature							
				مطالعات ويتباط والمتعار	ave 8 visitor dave S	pacial events inclu	ide events over 300	and any unusual park-sp	ecific situations.
* OTHER: Camping is in "visitor-days," where each Special events and situations are detailed in Table		ark for one day. A fa	amily of four staying	one night would ha	ave o visitor-days. C	pecial events inclu			

	Summer	Wi	nter	Sprin	g/Fall	Oth	ier [*]		
Agency/Park	visits (1,000's)	use multiplier	visits (1,000's)	use multiplier	visits (1,000's)	Camping (1,000's)	Special Events (1,000's)	Total Visits (1,000's)	O & M Grant Adjustments
THREE RIVERS PARK DISTRICT									
Baker PR	186.5	0.178	33.2	0.957	178.5	88.4	15.8	502.4	
Bassett Creek RT ^C	40.5	0.306	12.4	1.317	53.4	0.0	0.0	106.3	
Bryant Lake RP	177.1	0.178	31.5	0.957	169.5	0.0	0.6	378.8	
Carver PR	118.6	0.178	21.1	0.957	113.5	28.4	22.7	304.2	
Cedar Lake LRT RT	179.6	0.306	55.0	1.317	236.5	0.0	0.0	471.0	
Clifton French RP	260.7	0.178	46.4	0.957	249.5	0.0	10.8	567.4	
Coon Rapids Dam RP	177.0	0.178	31.5	0.957	169.4	0.0	8.7	386.5	
Crow-Hassan PR	14.4	0.178	2.6	0.957	13.8	5.7	0.1	36.5	
Dakota Rail RT	177.0	0.000	0.0	1.317	233.1	0.0	0.9	410.9	
Eagle Lake RP	33.2	0.178	5.9	0.957	31.8	0.0	0.1	71.1	
Elm Creek PR	362.3	0.178	64.5	0.957	346.7	2.3	135.7	911.5	
Fish Lake RP	139.2	0.178	24.8	0.957	133.2	0.0	8.1	305.2	
Gale Woods SRF	35.7	0.178	6.4	0.957	34.2	0.0	26.5	102.8	Downhill ski
Hyland Lake PR	269.4	0.178	47.9	0.957	257.8	2.8	202.8	780.7	-165.7
Lake Independence RT	17.6	0.306	5.4	1.317	23.1	0.0	0.0	46.0	
Lake Minnetonka RP	132.1	0.178	23.5	0.957	126.5	0.0	0.5	282.7	
Lake Minnetonka Islands RP ¹	65.0	n/a	0.0	n/a	0.0	0.0	0.0	65.0	
Lake Minnetonka LRT RT	145.4	0.306	44.5	1.317	191.5	0.0	3.7	385.0	
Lake Rebecca PR	90.6	0.178	16.1	0.957	86.7	6.7	2.8	203.0	
The Landing ^{2, B}	1.9	n/a	0.0	n/a	0.0	0.0	21.0	22.9	
Luce Line RT	160.3	0.306	49.1	1.317	211.2	0.0	0.0	420.6	
Medicine Lake RT	192.2	0.306	58.8	1.317	253.1	0.0	2.0	506.1	
Minnesota River Bluffs LRT RT	100.2	0.306	30.7	1.317	132.0	0.0	0.9	263.8	
Noerenberg Gardens SRF	26.3	0.000	0.0	0.957	25.2	0.0	0.1	51.6	
North Cedar Lake RT	174.9	0.306	53.5	1.317	230.3	0.0	1.5	460.3	
North Mississippi RP	20.9	0.178	3.7	0.957	20.0	0.0	9.4	54.1	
Northeast Diagonal RT	20.6	0.306	6.3	1.317	27.2	0.0	0.0	54.2	
Rush Creek RT	141.5	0.306	43.3	1.317	186.4	0.0	1.0	372.3	
Shingle Creek RT	53.9	0.306	16.5	1.317	70.9	0.0	0.0	141.2	
Silverwood SRF Twin Lakes RT ^B		0.178	20.1	0.957	108.0	0.0	12.6	253.6	
	29.4	0.306	9.0	1.317	38.8	0.0	0.0	77.2	
RP/PR/SRF subtotals	2,224.0		379.3		2,064.3	134.3	478.3	5,280.2	
RT subtotals	1,433.1		384.4		1,887.4	0.0	10.0	3,714.9	
Three Rivers Subtotal:	3,657.1		763.7		3,951.8	134.3	488.3	8,995.1	8,829.4
Three Rivers-Scott & Three Rivers Park									
District Subtotal:	3,803.1		789.6		4,091.4	147.6	491.9	9,323.6	9,157.9
Notes:	.,				,			- , - = = = = =	.,
All visits are listed in units of 1,000 (i.e., "50.5"	is equivalent to 50,500 vis	its).							
RP = Regional Park; PR = Park Reserve; RT = Reg	gional Trail; SRF = Special	Recreation Feature							
* OTHER: Camping is in "visitor-days," where each Special events and situations are detailed in Table :		ark for one day. A f	amily of four staying) one night would ha	ave 8 visitor-days. S	Special events inclu	de events over 300 a	and any unusual park-sp	ecific situations.
¹ Lake Minnetonka Islands total annual visitation da	ta is provided from Three R	ivers and is not bas	ed on the Metropoli	tan Council sample					
² The Landing total annual visitation is provided fror accounted for through the park's reservation system	n Three Rivers and is not b	ased on the Metrop	olitan Council samp			or's Center, where	staff records the nun	nber of visitors. Special	events are
^B 2nd year sampled			eperiodi						
^c 3rd year sampled	1	1	I						

							÷		
	Summer	Wii	nter	Sprin	g/Fall	Oth	ner		
Agency/Park	visits (1,000's)	use multiplier	visits (1,000's)	use multiplier	visits (1,000's)	Camping (1,000's)	Special Events (1,000's)	Total Visits (1,000's)	O & M Grant Adjustments
WASHINGTON COUNTY									
Big Marine PR	138.8	0.178	24.7	0.957	132.8	0.0	1.1	297.3	
Cottage Grove Ravine RP	36.6	0.178	6.5	0.957	35.0	0.0	1.5	79.6	
Hardwood Creek RT	137.4	0.306	42.0	1.317	180.9	0.0		363.8	
Lake Elmo PR	205.4	0.178	36.6	0.957	196.5	24.2		473.3	
Pine Point RP	41.3	0.178	7.3	0.957	39.5	0.0	1.0	89.1	
Square Lake SRF St. Croix Bluffs RP	34.1 60.8	0.000	0.0	0.957 0.957	32.6 58.2	0.0	2.6 3.6	69.3 148.2	
		0.178		0.957		-		-	
RP/PR/SRF subtotals	516.9		85.9 42.0		494.7 180.9	39.0 0.0		1,156.9 363.8	
RT subtotals	137.4		42.0		180.9	0.0	3.5	363.8	
Subtotal:	654.3		128.0		675.6	39.0	23.9	1,520.7	1,520.
REGIONAL TOTALS						L			
	Summer	Wii	nter	Sprin	g/Fall	Oth	ner		
Agency/Park	visits (1,000's)		visits (1,000's)		visits (1,000's)	Camping (1,000's)	Special Events (1,000's)	Total Visits (1,000's)	O & M Grant Adjustments
RP/PR/SRF subtotals	14,480.6		2,833.1		14,355.2	319.1	2,533.6	34,521.5	
RT subtotals	4,333.6		1,245.3		5,707.3	0.0	36.1	11,322.3	
REGIONAL TOTALS	18.814.1		4.078.4		20.062.5	319.1	2.569.7	45,843,8	45,678.
	10,014.1		,,,,,,,,,,,,,,,,,,,,,,,,,,,,,,,,,,,,,,,		20,002.0	010.1	2,000.1	10,0-1010	10,010.
Notes: All visits are listed in units of 1,000 (i.e., "50.									
RP = Regional Park; PR = Park Reserve; RT =	•								
* OTHER: Camping is in "visitor-days," where e Special events and situations are detailed in Tal		ark for one day. A f	amily of four staying	one night would ha	ve 8 visitor-days.	Special events inclu	ide events over 300	and any unusual park-sp	ecific situations.

		Visits
Agency/Park Date ANOKA COUNTY:	Event	(1,000s)
Anoka Co. Riverfront RP	None	-
Bunker Hills RP	TOTAL:	241.8
Apr 6	North Suburban Striders	0.6
May 4	DeLany Memorial	0.4
May 26	Memorial Day Event	0.4
May 26	Veteran's Memorial Day Event	0.5
Jun 10	Baby Angels	0.3
Jun 18	Girl Scout Council Of Greater MplsSimmons	0.3
Jul 29	Pure Romance Family Picnic	0.3
Jul 15	Tomanskwski Wedding	0.4
Aug 1	Girl Scout Of MN And WI River Valley	0.3
Aug 7	Justins Gift	0.7
Aug 25	Eckberg Wedding	0.3
Sep 14	Bunker Prairie Festival	1.0
Sep 23	DFL Fall Festival Event-Activity Center Alexandra House Walk	0.3
Sep 29 Oct 13	Markel Wedding	0.6 0.3
Oct 29	Andover Outdoor Adventures-Maple Activity Center Training	0.3
Nov 6	City of Andover General Elections	1.5
May-July	Natural Resources Workshop	6.0
Winter	Cross Country Ski Team Meets	1.7
Summer Long	Bunker Beach Visitation	128.5
Summer Long	Bunker Park Stables Usage (entrance not part of regular counts)	26.1
Year Long	Activity Center Usage (entrance not part of regular counts)	50.0
Year Long	Archery Center Use (entrance not part of regular counts)	21.0
Bunker Hills-Chain of Lakes RT	None	
		-
Central Anoka County RT	None	-
Coon Creek RT	None	-
Coon Rapids Dam RP	TOTAL:	18.4
Apr 21	Anoka Hennepin Education Foundation	1.0
May 5	Kids Fishing Clinic	1.6
May 5	Randy Bauer Run	0.3
Jan 14	Trout Opener	0.6
Jun 7	Concert in the Park	2.1
Jun 14	Concert in the Park	2.0
Jun 28	Concert in the Park	1.9
Jun 30	Du at the Dam	0.3
Jul 19	Concert in the Park	1.5
Jul 26	Concert in the Park Concert in the Park	1.7
Aug 2	Concert in the Park	1.6
Aug 9	Boston Scientific	1.8 0.3
Aug 17 Sep 8	Missing Grace	1.5
Sep 30	St. Stephen's School Marathon	0.3
·		0.5
East Anoka County RT	None	-
Lake George RP	TOTAL:	6.3
May 7	St Francis High School	0.4
May 14	St Francis High School	0.4
Jun 30	Minneman Triathlon	1.0
Jul 10	YMCA Event	1.5
Jul 24	YMCA Event	0.4
Summer Long	YMCA Camps	1.7
Winter	Snowmobile Use through park	1.0
Martin-Island-Linwood Lakes RP	TOTAL:	4.6
Winter	Snowmobile Use through park	1.0
Year Long	Camp Salie Usage	3.6
Mississippi River RT	None	-
Mississippi West RP	None	-
Rice Creek Chain PR	TOTAL:	50.0
Jan 28	Snow Day	1.2
Apr 21	Earth Day	0.4
Aug 7	Centerville Park and Rec Event	0.5
Nov 10	Diva Dash	1.0
Nov 11	Orienteering Skills Project	0.5

cy/Park Date	Event	(1,00
KA COUNTY: continued Rice Creek Chain PR, continued		
Winter	Snowmobile Use through park	:
Summer Long	YMCA Day Camp	
Year Long	Wargo Nature Center Attendance	4
Four Eorig	Warge Watare Conter / Mondanee	
Rice Creek North RT	None	-
Rice Creek West RT (Locke)	TOTAL:	1
Jul 21	Yang Family Reunion	1
Sep 9	Art At Rice Creek	
Rum River RT	None	-
Rum River Central RP	None	-
OMINGTON:		
Bush and Normandale Lakes	TOTAL:	55
Apr 7	Spring Egg at Normandale	0
Jun 12	Normandale Lake Bandshell Concert	0
Jun 14	Normandale Jazz Concert	0
Jun 19	Normandale Lake Bandshell Concert	0
Jun 21	Celtic Solstice Blockbuster Show	0
Jun 28	Suburban Country Blockbuster Show	0
Jul 1	Sandcastles Event (Bush Lake)	0
Jul 3	Summer Fete	40
Jul 12	Latin Music Blockbuster Show	1
Jul 14	Make a Wish Foundation Walk -rental	1
Jul 17	Normandale Lake Bandshell Concert	C
Jul 19	80's Music Explosion Blockbuster Show	1
Jul 26	Blues and Bar B Q Blockbuster Show	2
Jul 31	Normandale Lake Bandshell Concert	C
Aug 2	Bloomington Jazz Festival	C
Aug 15	Bandshell Rental Charity Walk	0
Aug 25	Energy for Life Walk Half Marathon	C
Aug 26	Glow Run	C
Sep 1	PKD Walk	C
Sep 15	Iron Girl Duathlon	1
Sep 23 Sep 29	Canvas Health Walk	0
Oct 6	Pacer Center Walk	C
VER COUNTY:		
	TOTAL:	8
Baylor RP		
	Winter Splash	C
Baylor RP		
Baylor RP Mar 10	Winter Splash	C
Baylor RP Mar 10 Aug 25	Winter Splash NYA Cross Country Meet	0 2
Baylor RP Mar 10 Aug 25 Sep 11	Winter Splash NYA Cross Country Meet NYA Cross Country Meet	0 2 0
Baylor RP Mar 10 Aug 25 Sep 11 Oct 11	Winter Splash NYA Cross Country Meet NYA Cross Country Meet NYA Cross Country Meet	() 2 2 2 2
Baylor RP Mar 10 Aug 25 Sep 11 Oct 11 Year Long	Winter Splash NYA Cross Country Meet NYA Cross Country Meet NYA Cross Country Meet Onan Observatory (late evening use)	0 2 0 4
Baylor RP Mar 10 Aug 25 Sep 11 Oct 11 Year Long Year Long	Winter Splash NYA Cross Country Meet NYA Cross Country Meet NYA Cross Country Meet Onan Observatory (late evening use) School Groups	
Baylor RP Mar 10 Aug 25 Sep 11 Oct 11 Year Long Year Long Dakota Rail RT	Winter Splash NYA Cross Country Meet NYA Cross Country Meet NYA Cross Country Meet Onan Observatory (late evening use) School Groups	0 2 4 0 -
Baylor RP Mar 10 Aug 25 Sep 11 Oct 11 Year Long Year Long Dakota Rail RT Lake Minnewashta RP	Winter Splash NYA Cross Country Meet NYA Cross Country Meet NYA Cross Country Meet Onan Observatory (late evening use) School Groups None TOTAL:	0 2 4 0 - 5 0
Baylor RP Mar 10 Aug 25 Sep 11 Oct 11 Year Long Year Long Dakota Rail RT Lake Minnewashta RP May 19	Winter Splash NYA Cross Country Meet NYA Cross Country Meet NYA Cross Country Meet Onan Observatory (late evening use) School Groups None TOTAL: Tonka Waters West Girl Scout Camp	0 2 4 0 - 5 0 1
Baylor RP Mar 10 Aug 25 Sep 11 Oct 11 Year Long Year Long Year Long Dakota Rail RT Lake Minnewashta RP May 19 Jul 4	Winter Splash NYA Cross Country Meet NYA Cross Country Meet NYA Cross Country Meet Onan Observatory (late evening use) School Groups None TOTAL: Tonka Waters West Girl Scout Camp Fireworks	0 2 4 0 - 5 0 1 1
Baylor RP Mar 10 Aug 25 Sep 11 Oct 11 Year Long Year Long Year Long Dakota Rail RT Lake Minnewashta RP May 19 Jul 4 Jul 23-26	Winter Splash NYA Cross Country Meet NYA Cross Country Meet NYA Cross Country Meet Onan Observatory (late evening use) School Groups None TOTAL: Tonka Waters West Girl Scout Camp Fireworks River Bluff Girl Scout Jamboree Week 1 (380/day)	0 2 4 0 - 5 0 0 1 1 1
Baylor RP Mar 10 Aug 25 Sep 11 Oct 11 Year Long Year Long Dakota Rail RT Lake Minnewashta RP May 19 Jul 4 Jul 23-26 Jul 29-Aug 2	Winter Splash NYA Cross Country Meet NYA Cross Country Meet NYA Cross Country Meet Onan Observatory (late evening use) School Groups None TOTAL: Tonka Waters West Girl Scout Camp Fireworks River Bluff Girl Scout Jamboree Week 1 (380/day) River Bluff Girl Scout Jamboree Week 2 (340/day)	- - - - - - - - - - - - - - - - - - -
Baylor RP Mar 10 Aug 25 Sep 11 Oct 11 Year Long Year Long Dakota Rail RT Lake Minnewashta RP May 19 Jul 4 Jul 23-26 Jul 29-Aug 2 Sep 8	Winter Splash NYA Cross Country Meet NYA Cross Country Meet NYA Cross Country Meet Onan Observatory (late evening use) School Groups None TOTAL: Tonka Waters West Girl Scout Camp Fireworks River Bluff Girl Scout Jamboree Week 1 (380/day) River Bluff Girl Scout Jamboree Week 2 (340/day) Nordic Fest TOTAL:	0 2 4 4 0 - 5 0 1 1 1 1 1 1 1 1 1 3
Baylor RP Mar 10 Aug 25 Sep 11 Oct 11 Year Long Year Long Year Long Dakota Rail RT Lake Minnewashta RP May 19 Jul 4 Jul 23-26 Jul 29-Aug 2 Sep 8 Lake Waconia RP Jan 28	Winter Splash NYA Cross Country Meet NYA Cross Country Meet NYA Cross Country Meet Onan Observatory (late evening use) School Groups None TOTAL: Tonka Waters West Girl Scout Camp Fireworks River Bluff Girl Scout Jamboree Week 1 (380/day) River Bluff Girl Scout Jamboree Week 2 (340/day) Nordic Fest TOTAL: Vintage Snowmobile Snowrunners	0 2 4 4 0 - 5 0 1 1 1 1 1 1 1 2 1 3 4
Baylor RP Mar 10 Aug 25 Sep 11 Oct 11 Year Long Year Long Year Long Dakota Rail RT Lake Minnewashta RP May 19 Jul 4 Jul 23-26 Jul 29-Aug 2 Sep 8 Lake Waconia RP Jan 28 Jan 29	Winter Splash NYA Cross Country Meet NYA Cross Country Meet NYA Cross Country Meet Onan Observatory (late evening use) School Groups None TOTAL: Tonka Waters West Girl Scout Camp Fireworks River Bluff Girl Scout Jamboree Week 1 (380/day) River Bluff Girl Scout Jamboree Week 2 (340/day) Nordic Fest TOTAL: Vintage Snowmobile Snowrunners Vintage Snowmobile Snowrunners	0 2 4 4 0 - 5 0 1 1 1 1 1 1 2 0 1 3 4 3 3
Baylor RP Mar 10 Aug 25 Sep 11 Oct 11 Year Long Year Long Year Long Dakota Rail RT Lake Minnewashta RP May 19 Jul 4 Jul 23-26 Jul 29-Aug 2 Sep 8 Lake Waconia RP Jan 28	Winter Splash NYA Cross Country Meet NYA Cross Country Meet NYA Cross Country Meet Onan Observatory (late evening use) School Groups None TOTAL: Tonka Waters West Girl Scout Camp Fireworks River Bluff Girl Scout Jamboree Week 1 (380/day) River Bluff Girl Scout Jamboree Week 2 (340/day) Nordic Fest TOTAL: Vintage Snowmobile Snowrunners	0 2 4 4 0 5 0 0 1 1 1 1 1 0 1 3 4 3 0 0
Baylor RP Mar 10 Aug 25 Sep 11 Oct 11 Year Long Year Long Year Long Dakota Rail RT Lake Minnewashta RP May 19 Jul 4 Jul 23-26 Jul 29-Aug 2 Sep 8 Lake Waconia RP Jan 28 Jan 29 May 12	Winter Splash NYA Cross Country Meet NYA Cross Country Meet NYA Cross Country Meet Onan Observatory (late evening use) School Groups None TOTAL: Tonka Waters West Girl Scout Camp Fireworks River Bluff Girl Scout Jamboree Week 1 (380/day) River Bluff Girl Scout Jamboree Week 2 (340/day) Nordic Fest TOTAL: Vintage Snowmobile Snowrunners Vintage Snowmobile Snowrunners Governor's Fishing Opener Luncheon	0 2 4 4 0 - 5 0 0 1 1 1 1 1 1 0 0 1 3 4 4 3 0 0 1
Baylor RP Mar 10 Aug 25 Sep 11 Oct 11 Year Long Year Long Dakota Rail RT Lake Minnewashta RP May 19 Jul 4 Jul 23-26 Jul 29-Aug 2 Sep 8 Lake Waconia RP Jan 28 Jan 29 May 12 Jun 24	Winter Splash NYA Cross Country Meet NYA Cross Country Meet NYA Cross Country Meet Onan Observatory (late evening use) School Groups None TOTAL: Tonka Waters West Girl Scout Camp Fireworks River Bluff Girl Scout Jamboree Week 1 (380/day) River Bluff Girl Scout Jamboree Week 2 (340/day) Nordic Fest TOTAL: Vintage Snowmobile Snowrunners Vintage Snowmobile Snowrunners Governor's Fishing Opener Luncheon Triathlon	0 2 4 4 0 - 5 0 0 1 1 1 1 1 1 0 0 1 3 4 4 3 0 0 1
Baylor RP Mar 10 Aug 25 Sep 11 Oct 11 Year Long Year Long Year Long Dakota Rail RT Lake Minnewashta RP May 19 Jul 4 Jul 23-26 Jul 29-Aug 2 Sep 8 Lake Waconia RP Jan 28 Jan 29 May 12 Jun 24 Jul 4 Minnesota River Bluffs RT DTA COUNTY:	 Winter Splash NYA Cross Country Meet NYA Cross Country Meet NYA Cross Country Meet Onan Observatory (late evening use) School Groups None TOTAL: Tonka Waters West Girl Scout Camp Fireworks River Bluff Girl Scout Jamboree Week 1 (380/day) River Bluff Girl Scout Jamboree Week 2 (340/day) Nordic Fest TOTAL: Nitage Snowmobile Snowrunners Vintage Snowmobile Snowrunners Governor's Fishing Opener Luncheon Triathlon 4th of July Celebration None	0 2 4 4 0 - 5 0 0 1 1 1 1 1 1 0 0 1 3 4 4 3 0 0 1
Baylor RP Mar 10 Aug 25 Sep 11 Oct 11 Year Long Year Long Takota Rail RT Lake Minnewashta RP May 19 Jul 4 Jul 23-26 Jul 29-Aug 2 Sep 8 Lake Waconia RP Jan 28 Jan 29 May 12 Jun 24 Jul 24 Jul 4	Winter Splash NYA Cross Country Meet NYA Cross Country Meet NYA Cross Country Meet Onan Observatory (late evening use) School Groups None TOTAL: Tonka Waters West Girl Scout Camp Fireworks River Bluff Girl Scout Jamboree Week 1 (380/day) River Bluff Girl Scout Jamboree Week 2 (340/day) Nordic Fest TOTAL: Vintage Snowmobile Snowrunners Governor's Fishing Opener Luncheon Triathlon 4th of July Celebration	0 0 2 0 4 0 - 5 0 1 1 1 1 1 1 1 1 1 3 0 0 1 3 3 0 1 3 3 0 1 2 - - - - - - - - - - - - - - - - - -
Baylor RP Mar 10 Aug 25 Sep 11 Oct 11 Year Long Year Long Year Long Dakota Rail RT Lake Minnewashta RP May 19 Jul 4 Jul 23-26 Jul 29-Aug 2 Sep 8 Lake Waconia RP Jan 28 Jan 29 May 12 Jun 24 Jul 4 Minnesota River Bluffs RT DTA COUNTY:	 Winter Splash NYA Cross Country Meet NYA Cross Country Meet NYA Cross Country Meet Onan Observatory (late evening use) School Groups None TOTAL: Tonka Waters West Girl Scout Camp Fireworks River Bluff Girl Scout Jamboree Week 1 (380/day) River Bluff Girl Scout Jamboree Week 2 (340/day) Nordic Fest TOTAL: Nitage Snowmobile Snowrunners Vintage Snowmobile Snowrunners Governor's Fishing Opener Luncheon Triathlon 4th of July Celebration None	
Baylor RP Mar 10 Aug 25 Sep 11 Oct 11 Year Long Year Long Dakota Rail RT Lake Minnewashta RP May 19 Jul 4 Jul 23-26 Jul 29-Aug 2 Sep 8 Lake Waconia RP Jan 28 Jan 29 May 12 Jun 24 Jul 4 Minnesota River Bluffs RT OTA COUNTY: Big Rivers RT	Winter SplashNYA Cross Country MeetNYA Cross Country MeetOnan Observatory (late evening use)School GroupsNoneTOTAL:Tonka Waters West Girl Scout CampFireworksRiver Bluff Girl Scout Jamboree Week 1 (380/day)River Bluff Girl Scout Jamboree Week 2 (340/day)Nordic FestDTAL:Vintage Snowmobile SnowrunnersGovernor's Fishing Opener LuncheonTriathlon4th of July CelebrationNone	0 2 0 4 0 1 5 0 1 1 1 1 1 1 0 0 1 3 0 0 1 3 0 0 1 3 0 0 1 3 0 0 0 1 3 0 0 0 1 3 0 0 1 1 1 1
Baylor RP Mar 10 Aug 25 Sep 11 Oct 11 Year Long Year Long Dakota Rail RT Lake Minnewashta RP May 19 Jul 4 Jul 23-26 Jul 29-Aug 2 Sep 8 Lake Waconia RP Jan 28 Jan 29 May 12 Jun 24 Jul 4 Minnesota River Bluffs RT OTA COUNTY: Big Rivers RT Lake Byllesby RP	 Winter Splash NYA Cross Country Meet NYA Cross Country Meet NYA Cross Country Meet Onan Observatory (late evening use) School Groups None TOTAL: Tonka Waters West Girl Scout Camp Fireworks River Bluff Girl Scout Jamboree Week 1 (380/day) River Bluff Girl Scout Jamboree Week 2 (340/day) Nordic Fest TOTAL: Vintage Snowmobile Snowrunners Vintage Snowmobile Snowrunners Governor's Fishing Opener Luncheon Triathlon 4th of July Celebration None None	0 2 0 4 0 - 5 0 0 1 1 1 1 1 1 0 0 1 3 4 4 3 0 0 1

cy/Park Date	Event	Visi (1,000
OTA COUNTY: continued		
Lebanon Hills RP, continued		
Oct 06	West Trailhead Grand Opening	0.
Dec 31	NYE Event	0.
School Year	VC Scool Groups	1.
Year Long	Camp Sacajawea (day camp and permit only - not counted in regular counts)	13.
Summer Year Long	Adventure Ropes Course Outdoor Education Programs	0 4
Miesville Ravine PR	None	
Mississippi River RT	TOTAL:	1
Aug 18	Ragnar Relay	0
Sep 9	St. Paul Classic Bike Tour (Split Como, Crosby, Indian Mounds, Lilydale, Miss Gorge, Phalen, and Dakota Cty. Mississippi River RT)	1
North Urban RT	None	-
Spring Lake PR	TOTAL:	44
Sep 23	SLPR Music Festival	0
Year Long	Outdoor Education Programs	0
Year Long	Spring Lake Youth Camp (day camp and permit only - not counted in regular counts)	43
EAPOLIS PARK & RECREATION BOAR	RD:	
Cedar Lake RT	TOTAL	0
Sep 16	Minneapolis Bike Tour (Split Central Mississippi Riverfront RP, Chain of Lakes RP, Minnehaha RT, Minnehaha RP, Mississippi Gorge RP, Nokomis- Hiawatha RP, Theodore Wirth RP, Victory/Wirth Memorial RP, Cedar Lake RT)	C
Central Mississippi Riverfront RP	TOTAL	216
Mar 17	Get Lucky & Run Race	3
Apr 15	U of Minnesota Law Race for Justice / Main Street & Stone Arch	0
Apr 20	Twin Cities Walk for Water	0
Apr 22	Rock Bottom Race for Hunger	0
Jun 2	Northern Spark	10
Jun 3	Minneapolis Marathon (Split Central Mississippi RP, Mississippi Gorge RP, Minnehaha Pkwy RT)	1
Jun 15	Stone Arch Festival of the Arts	80
Jun 16	The Mightysippi River Challenge	0
Jun 23	Solstice River Performance - Stone Arch Bridge	1
Jun 23	Heartbeat 5000	1
Jul 3	Red White & Boom Hot Dam 5K	C
Jul 3	Movie Nicollet Island Pavilion	1
Jul 3	Concert	1
Jul 4	Mpls Red, White & Boom	30
Jul 4	Red White & Boom 1/2 Marathon	3
Jul 18	Torchlight Run	5
Jul 21	Aquatennial Fireworks	50
Aug 7	National Night Out	3
Aug 11	TC Polish Festival	5
Aug 21	Indigenous Music and Movies	C
Aug 26	Minneapolis Dualthon - (Split Central Mississippi RP, Mississippi Gorge RP)	1
Sep 8 Sep 16	Mill City Run Minneapolis Bike Tour (Split Central Mississippi Riverfront RP, Chain of Lakes RP, Minnehaha RT, Minnehaha RP, Mississippi Gorge RP, Nokomis- Hiawatha	2
	RP, Theodore Wirth RP, Victory/Wirth Memorial RP, Cedar Lake RT)	
Sep 22	Dash for Dads	C
Oct 6	SlutWalk Minneapolis	1
Oct 13	Historic Riverfront 5K Run Walk	C
Oct 20	The Big Gay Race	1
Nov 22	Turkey Day 5K	10
Dec 12	Moustache Run	C
	None	-
Columbia Parkway RT		
Kenilworth RT	None	-
-		-
Kenilworth RT Luce Line RT Minneapolis Chain-of-Lakes RP	None None TOTAL	
Kenilworth RT Luce Line RT Minneapolis Chain-of-Lakes RP Feb 4	None None TOTAL Loppet (Split Chain of Lakes and Theodore Wirth RP)	3
Kenilworth RT Luce Line RT Minneapolis Chain-of-Lakes RP Feb 4 Feb 11	None None TOTAL Loppet (Split Chain of Lakes and Theodore Wirth RP) Valentine's Run/Lake Harriet	- - 1 51 3 1
Kenilworth RT Luce Line RT Minneapolis Chain-of-Lakes RP Feb 4	None None TOTAL Loppet (Split Chain of Lakes and Theodore Wirth RP)	3

		Visits
Agency/Park Date	Event	(1,000s)
MINNEAPOLIS PARK & RECREATION Minneapolis Chain-of-Lakes R		
Apr 14	Runnin' with the Wolves	0.3
Apr 21	YMCA 5K	0.3
Apr 22	Recycle Run/Lake Harriet	0.8
Apr 29	March of Dimes March for Babies	1.5
May 5	MPLS Making Great Strides Walk for Cystic Fibrosis	1.5
May 18 May 19	ASID Showcase Home Tour Be the One Run	0.3 0.3
May 19	Autism 5K Awareness Walk	0.3
May 25	Mde Maka SKA Canoe Nations Gathering	0.5
May 28	Concert	1.0
Jun 1	Concert	1.1
Jun 1	Barton School - 8th Grade graduation Concert	0.7
Jun 2 Jun 2	Tour de Cure (Split Chain of Lakes, Minnehaha Pkwy, Minnehaha RP)	0.9 0.3
Jun 3	Concert	0.3
Jun 3	Concert	0.5
Jun 3	Outdoor Church Service/LHB	0.5
Jun 4	Concert	0.4
Jun 5	Concert Concert	0.5
Jun 6 Jun 7	Concert	0.5 0.8
Jun 8	Concert	0.7
Jun 9	Concert	0.8
Jun 9	Walker Methodist Run & Walk	0.3
Jun 10	Concert	0.4
Jun 10	Outdoor Church Service/LHB Concert	0.5
Jun 11 Jun 12	Concert	0.3 0.5
Jun 13	Concert	0.7
Jun 15	Concert	0.6
Jun 15	Movie LHB	0.8
Jun 16	Concert	0.5
Jun 16	Kids Against Hunger Walk/ Lake Calhoun Concert	0.6
Jun 17 Jun 17	Outdoor Church Service/LHB	0.8 0.5
Jun 18	Concert	0.5
Jun 21	Concert	0.3
Jun 22	Concert	1.2
Jun 22	Movie LHB	0.3
Jun 23 Jun 23	Concert Tri-Loppet (Split Chain of Lakes RP, Theodore Wirth RP)	1.3 0.2
Jun 24	Concert	1.2
Jun 24	BAPS Charities walk	0.5
Jun 24	Outdoor Church Service/LHB	0.5
Jun 25	Concert	1.0
Jun 26	Concert	0.9
Jun 27 Jun 28	Concert Concert	0.5 0.4
Jun 29	Concert	0.4
Jun 29	Movie LHB	0.7
Jun 30	Concert	1.8
Jul 1	Concert	0.3
Jul 1	Concert	2.5
Jul 1	Outdoor Church Service/LHB Movie LHB	0.5
Jul 6 Jul 7	Concert	1.0 2.9
Jul 7	Independence Day Runs	1.2
Jul 8	Concert	2.1
Jul 8	Outdoor Church Service/LHB	0.5
Jul 9	Concert	0.5
Jul 10	Concert	0.6
Jul 11 Jul 12	Concert Concert	0.4 0.4
Jul 14	Concert	2.5
Jul 14	Life Time Fitness Triathlon (Split Chain of Lakes RP, Minnehaha Pkwy, Nokomis-	0.8
	Hiawatha RP, Mississippi Gorge RPMpls & St Paul)	
Jul 15	Concert	2.2
Jul 15	Outdoor Church Service/LHB	0.5
Jul 15 Jul 16	Aquatennial Beach Bash Concert	10.0 0.4
Jul 16 Jul 17	Concert	0.4
Jul 18	Concert	0.5
Jul 19	Concert	0.5
Jul 19	Pollinator Party	0.8

		Visits
Agency/Park Date	Event	(1,000s)
MINNEAPOLIS PARK & RECREAT Minneapolis Chain of Lake		
Jul 20	Concert	1.9
Jul 20	Movie LHB	0.9
Jul 21 Jul 22	Concert Concert	2.2 1.5
Jul 22	Outdoor Church Service/LHB	0.5
Jul 24	Concert	0.6
Jul 27	Concert	0.7
Jul 27	Movie LHB	0.8
Jul 28 Jul 28	Concert Hagen Financial Advantage 5K Fun Run / Lake Harriet	2.2 0.5
Jul 29	Concert	2.2
Jul 29	Outdoor Church Service/LHB	0.5
Jul 30	Concert	0.4
Jul 30 Jul 31	Movie LHB Concert	0.4 0.3
Jul 31	Movie LHB	0.5
Aug 1	Movie LHB	0.3
Aug 2	Concert	4.5
Aug 2	Movie LHB	0.4
Aug 3 Aug 3	Concert Movie LHB	2.0 1.6
Aug 3 Aug 4	Concert	0.6
Aug 4	Movie LHB	0.5
Aug 5	Concert	0.8
Aug 5	Movie LHB	0.3
Aug 5 Aug 6	Outdoor Church Service/LHB Concert	0.5 0.8
Aug 0 Aug 7	Concert	0.8
Aug 7	Movie LHB	0.3
Aug 8	Concert	0.3
Aug 8	Movie LHB	0.8
Aug 9 Aug 10	Concert Concert	0.4 0.7
Aug 10	Movie LHB	1.5
Aug 11	Concert	1.9
Aug 11	Emotions in Motions: Run/Walk for Mental Health	1.0
Aug 12	Concert	0.4
Aug 12 Aug 13	Outdoor Church Service / LHB Concert	0.5 0.5
Aug 16	Concert	0.5
Aug 17	Concert	1.7
Aug 17	Movie LHB	1.5
Aug 18	Concert TC Lung Walk & Run	1.5
Aug 18 Aug 18	TCO Joint Jaunt	2.0 0.4
Aug 19	Concert	1.1
Aug 19	Outdoor Church Service/LHB	0.5
Aug 20	Concert	0.4
Aug 21	Concert Concert	0.4
Aug 22 Aug 23	Concert	0.3 0.5
Aug 24	Concert	2.3
Aug 24	Susan G. Komen 3 Day (Split Chain of Lakes, Mississippi Gorge RPMpls & St.	0.7
	Paul)	
Aug 25	Concert	0.5
Aug 25 Aug 26	Bellyrama Concert	0.4 0.9
Aug 26	Wheels of Italy- Calhoun Executive Lot	0.5
Aug 26	Outdoor Church Service - LHB	0.5
Aug 27	Concert	1.2
Aug 31	Concert Concert	0.4
Sep 1 Sep 2	Concert	1.0 0.5
Sep 2	Outdoor Church Service - LHB	0.5
Sep 3	Concert	0.4
Sep 9	City of Lakes 25K & 5K	0.8
Sep 11	9-11 Tribute Minneapolis Bike Tour (Split Central Mississippi Riverfront RP, Chain of Lakes	3.0
Sep 16	RP, Minnehaha RT, Minnehaha RP, Mississippi Riverront RP, Chain of Lakes RP, Minnehaha RT, Minnehaha RP, Mississippi Gorge RP, Nokomis- Hiawatha RP, Theodore Wirth RP, Victory/Wirth Memorial RP, Cedar Lake RT)	0.5
Sep 22	Made in the Shade Walk - Lake Calhoun	0.6
Sep 23	Vision Walk - Lake Harriet	0.9
Sep 30 Oct 6	Concert Lake Harriet Deloitte's United Way Challenge	1.0 0.3
Oct 7	Twin Cities Marathon & TC 10 (Split Chain of Lakes, Nokomis-Hiawatha,	6.9
	Minnehaha Pkwy, Mississippi GorgeMpls & St Paul)	

y/Park Date	Event	(1,
APOLIS PARK & RECREATION		
Minneapolis Chain of Lakes RP Oct 20	, continued Police Dept. Running With the Law / Lake Harriet	
Oct 21	Dream Mile 5K/10K	
Oct 27	Team Ortho Monster Dash & Half Marathon	
Nov 22	Drumstick Dash - Lake Harriet	
Dec 1	Reindeer Run	
Minnehaha Parkway RT	TOTAL	
May 5	Cinco de Mayo 5 Mile	
Jun 2 Jun 3	Tour de Cure (Split Chain of Lakes, Minnehaha Pkwy, Minnehaha RP) Minneapolis Marathon (Split Central Mississippi RP, Mississippi Gorge RP, Minachebe Ruwy PR	
Jul 14	Minnehaha Pkwy RT) Triathlon (Split Chain of Lakes RP, Minnehaha Pkwy, Nokomis-Hiawatha RP, Mississippi Gorge RPMpls & St Paul)	
Aug 12	wississippi Gorge (rwipis & Gr Faur)	
Aug 12	YWCA Women's Triathlon (Split Nokomis, Minnehaha RT, Mississippi Gorge RP) MPRB Peace Games	
Sep 16		
Sep to	Minneapolis Bike Tour (Split Central Mississippi Riverfront RP, Chain of Lakes RP, Minnehaha RT, Minnehaha RP, Mississippi Gorge RP, Nokomis- Hiawatha RP, Theodore Wirth RP, Victory/Wirth Memorial RP, Cedar Lake RT)	
Oct 7	Twin Cities Marathon & TC 10 (Split Chain of Lakes, Nokomis-Hiawatha, Minnehaha Pkwy, Mississippi GorgeMpls & St Paul)	
	7074	
Minnehaha RP		
Apr 28	Get In Gear 10K & 2K Run/Walk (SplitMinnehaha RP & Mississippi Gorge RP Mpls & St. Paul)	
May 6	Walk MS (Split Minnehaha RP & Mississippi Gorge RPMpls & St. Paul)	
May 20	AIDS Walk (Split Minnehaha RP & Mississippi Gorge RPMpls & St. Paul)	
Jun 2	Tour de Cure (Split Chain of Lakes, Minnehaha Pkwy, Minnehaha RP)	
Jun 7	Concert	
Jun 8	Concert	
Jun 10	Outdoor Church Service - Falls Bandstand	
Jun 16	World Refugee Day	
Jun 17	Outdoor Church Service Falls Bandstand	
Jun 22	Concert	
Jun 24	Svenskarnas Dag	
Jul 1	Outdoor Church Service Falls Bandstand	
Jul 8	Norway Days Concert	
Jul 12	Outdoor Church Service Falls Bandstand	
Jul 15	Outdoor Church Service Falls Bandstand	
Jul 22 Jul 26	Concert	
Jul 29	Outdoor Church Service Falls Bandstand	
Aug 5	Outdoor Church Service Falls Bandstand	
Aug 12	Outdoor Church Service Falls Bandstand	
Aug 12 Aug 16	Picnic Rec Plus	
Aug 18	Picnic IBEW292	
Aug 19	Outdoor Church Service Falls Bandstand	
Aug 26	Outdoor Church Service Falls Bandstand	
Sep 2	Outdoor Church Service Falls Bandstand	
Sep 3	Concert	
Sep 8	Twin Cities Pagan Pride Festival	
Sep 16	Minneapolis Bike Tour (Split Central Mississippi Riverfront RP, Chain of Lakes RP, Minnehaha RT, Minnehaha RP, Mississippi Gorge RP, Nokomis- Hiawatha	
Sep 22	RP, Theodore Wirth RP, Victory/Wirth Memorial RP, Cedar Lake RT) NAMI Walk (Split Minnehaha RP, Mississippi Gorge RP)	
Mississippi Gorge RP	TOTAL	
Apr 14	Goldy's Run (10 Mile)	
Apr 28	Get In Gear 10K & 2K Run/Walk (Split Minnehaha RP & Mississippi Gorge RP Mpls & St. Paul)	
May 6	Walk MS (Split Minnehaha RP & Mississippi Gorge RPMpls & St. Paul)	
May 20	AIDS Walk (Split Minnehaha RP & Mississippi Gorge RPMpls & St. Paul)	
Jun 3	Minneapolis Marathon (Split Central Mississippi RP, Mississippi Gorge RP, Minnehaha Pkwy RT)	
Jul 14	Lifetime Triathlon (Split Chain of Lakes RP, Minnehaha Pkwy, Nokomis-Hiawatha RP, Mississippi Gorge RPMpls & St Paul)	
Aug 4	Seward Coop's 40th Anniversary Celebration	
Aug 12	YWCA Women's Triathlon (Split Nokomis, Minnehaha RT, Mississippi Gorge RP Mpls & St. Paul)	
Aug 18	Ragnar Relay	
Aug 24	Susan G. Komen 3 Day (Split Chain of Lakes, Mississippi Gorge RPMpls & St Paul)	
Aug 26	Minneapolis Dualthon - (Split Central Mississippi RP, Mississippi Gorge RP)	

Agency/Park	Date	Event	Visits (1,000s)
	S PARK & RECREATION BOARD		(1,0000)
Missis	ssippi Gorge RP, continued		
	Sep 16	Minneapolis Bike Tour (Split Central Mississippi Riverfront RP, Chain of Lakes RP, Minnehaha RT, Minnehaha RP, Mississippi Gorge RP, Nokomis- Hiawatha RP, Theodore Wirth RP, Victory/Wirth Memorial RP, Cedar Lake RT)	0.5
	Sep 22	NAMI Walk (Split Minnehaha RP, Mississippi Gorge RP)	0.4
	Oct 7	Twin Cities Marathon & TC 10 (Split Chain of Lakes, Central Mississippi,	6.9
		Nokomis-Hiawatha, Minnehaha Pkwy, Mississippi GorgeMpls & St Paul)	
Northe	east Diagonal RT	None	-
Nokor	nis-Hiawatha RP	TOTAL	42.5
	Jan 27	Pond Hockey	20.0
	May 5	Cinco de Mayo 5 Mile	0.3
	May 19 May 28	Adopt Walk Brian Craft 5K / Nokomis	0.3 0.6
	Jun 2	Lymphoma Walk	0.5
	Jun 17	Viking Gridiron Gallup	0.5
	Jun 23	Delta Scholarship 5K	0.3
	Jun 30	Walk/Run for Life	0.3
	Jul 8	Lienenkugel/REI Park Event	0.3
	Jul 14	Triathlon (Split Chain of Lakes RP, Minnehaha Pkwy, Nokomis-Hiawatha RP, Mississippi Gorge RPMpls & St Paul) Misselwide Triathlon	0.8
	Aug 4 Aug 12	MiracleKids Triathlon	0.5 0.4
	Aug 12	YWCA Women's Triathlon (Split Nokomis, Minnehaha RT, Mississippi Gorge RP)	0.4
	Sep 7	Monarch Festival and 5K	8.0
	Sep 15	Bolder Options Bolder Dash	0.5
	Sep 16	Minneapolis Bike Tour (Split Central Mississippi Riverfront RP, Chain of Lakes RP, Minnehaha RT, Minnehaha RP, Mississippi Gorge RP, Nokomis- Hiawatha	0.5
	Oct 7	RP, Theodore Wirth RP, Victory/Wirth Memorial RP, Cedar Lake RT) Twin Cities Marathon & TC 10 (Split Chain of Lakes, Nokomis-Hiawatha, Minnehaha Pkwy, Mississippi GorgeMpls & St Paul)	6.9
	Oct 13	Making Strides Against Breast Cancer Walk	1.5
	Oct 20	Chloe's Fight	0.3
North	Mississippi RP	TOTAL	4.4
	Jun 9	Accessibility, Inc Rollin Along the River	0.5
	Jun 19	Juneteenth	2.0
	Jul 14	Picnic Chet Earl	0.3
	Aug 5	Picnic Blueeth Cameron Picnic Plumber Union	0.5
	Sep 9 Sep 29	Sajai Foundation Amazing Walk	0.8 0.3
Ridge	way Parkway RT	None	-
St. An	thony Parkway RT	None	-
Shing	le Creek RT	None	-
Thood	lore Wirth RP	TOTAL	6.1
meee	Feb 4	Loppet (Split Chain of Lakes and Theodore Wirth RP)	3.0
	May 5	Walk for Animals (Split Theodore Wirth RP and Wirth Parkway RT)	1.5
	Jun 23	Tri-Loppet (Split Chain of Lakes RP, Theodore Wirth RP)	0.2
	Sep 15	Dave Ryan's Special Olympics 5K	0.6
	Sep 16	Minneapolis Bike Tour (Split Central Mississippi Riverfront RP, Chain of Lakes RP, Minnehaha RT, Minnehaha RP, Mississippi Gorge RP, Nokomis- Hiawatha RP, Theodore Wirth RP, Victory/Wirth Memorial RP, Cedar Lake RT)	0.5
	Sep 22	Trail Loppet	0.3
Victor	y Memorial (Wirth) Parkway RT	TOTAL	3.7
	May 5	Walk for Animals (Split Theodore Wirth RP and Wirth Parkway RT)	1.5
	Aug 9	Movie	0.3
	Sep 3	MDRA Victory Races	0.8
	Sep 15 Sep 16	Dave Ryan's Special Olympics 5K Minneapolis Bike Tour (Split Central Mississippi Riverfront RP, Chain of Lakes	0.6 0.5
		RP, Minnehaha RT, Minnehaha RP, Mississippi Gorge RP, Nokomis- Hiawatha RP, Theodore Wirth RP, Victory/Wirth Memorial RP, Cedar Lake RT)	
RAMSEY CO			
Bald E	Eagle-Otter Lakes RP	TOTAL	82.8
	Apr 7	Tri Fitness	0.4
	May 12 Jun 10	Northern Lakes Run MS Bike Ride (Split Bald Eagle-Otter Lakes RP and Birch Lake RT)	0.4 1.5
	Sep 15	Special Olympics Run	0.4
	Feb 1 - Dec 31	TNC Nature Play Area only	26.5

		Visits
Agency/Park Date RAMSEY COUNTY: continued	Event	(1,000s)
Bald Eagle-Otter Lakes RP, continued		
Year Long	Tamarack Nature - Formal program attendee (including nature pre-school, ECFE, Special events and volunteers)	53.7
Battle Creek RP	TOTAL	8.5
May 3	Battle Creek Middle School	0.3
Jun 24	Thao Graduation	0.5
Jul 3	TC Bicycle Club	0.5
Jul 22	Gatzke Family Picnic	0.3
Jul 26	Trebesh Inc	0.4
Aug 2	3M Thao Kue	0.3 0.5
Aug 4 Aug 7	HealthEast	0.5
Aug 12	Amalgamated Transit Union	0.5
Aug 14	Par Nuclear	0.4
Aug 20	UAW Ford Retirees	0.3
Aug 26	Susan G. Komen 3-Day (Split Battle Creek RP, Bruce Vento RT, Grass-Vadnais- Snail Lake RP, Highway 96 RT, Keller RP, Trout Brook RT, and St. Paul's Indian Mounds)	0.3
Aug 25	St. Paul Plumbers Local 34	0.4
Aug 26	Pipefitters Local #455	0.3
Aug 30	Tri Metro Cross Country Meet	0.4
Sep 11	St Paul Schools	0.5
Sep 25	St Paul Schools South Metro Human Services	0.5
Sep 29 Oct 17	Tri Metro Cross Country Meet	0.5 0.4
Oct 25	Minnehaha Academy	0.4
Winter Months	SISU Nordic Ski Club	0.3
Winter Months	District Schools XCC Ski tournaments	0.3
Birch Lake RT Jun 10	TOTAL MS Bike Ride (Split Bald Eagle-Otter Lakes RP and Birch Lake RT)	1.5 1.5 -
Bruce Vento RT	TOTAL	0.3
Aug 26	Susan G. Komen 3-Day (Split Battle Creek RP, Bruce Vento RT, Grass-Vadnais- Snail Lake RP, Highway 96 RT, Keller RP, Trout Brook RT, and St. Paul's Indian Mounds)	0.3
Grass-Vadnais-Snail Lake RP Aug 26	TOTAL Susan G. Komen 3-Day (Split Battle Creek RP, Bruce Vento RT, Grass-Vadnais- Snail Lake RP, Highway 96 RT, Keller RP, Trout Brook RT, and St. Paul's Indian Mounds)	0.6 0.3
Sep 15	Union Gospel Mission Run	0.3
Highway 96 RT	TOTAL	1.0
Aug 18	Final Stretch	0.4
Aug 26	Susan G. Komen 3-Day (Split Battle Creek RP, Bruce Vento RT, Grass-Vadnais- Snail Lake RP, Highway 96 RT, Keller RP, Trout Brook RT, and St. Paul's Indian Mounds)	0.3
Sep 15	Union Gospel Mission Run	0.3
Keller RP	TOTAL	0.9
May 25 Jul 8	Recovery Picnic Hmong Lutheran Church	0.3 0.3
Aug 26	Susan G. Komen 3-Day (Split Battle Creek RP, Bruce Vento RT, Grass-Vadnais- Snail Lake RP, Highway 96 RT, Keller RP, Trout Brook RT, and St. Paul's Indian Mounds)	0.3
Long Lake RP	TOTAL	27.2
Feb 5	New Brighton Sportsmen's Show	0.5
May 5	Northern Voice Race	0.3
May 25	Irondale Class Party	0.6
May 26	Eritrean Community Center	0.4
May 27	David Lo Picnic	0.3
Jun 1	Liberty Classic Academy	0.3
Jun 2 Jun 5	New Brighton Triathlon Bethlehem Baptist	0.5 0.3
Jun 8	Mission Foods	0.5
Jun 9	Donatelle Plastics	0.4
Jun 10	Cher Yang Picnic	0.3
Jun 12	Hmong Academy	0.5
Jun 13	Family Picnic	0.4
Jun 17	HNP Bathlaham Bantist	0.3
Jun 20	Bethlehem Baptist Boston Scientific	0.3
Jun 21 Jun 27	Boston Scientific Bethlehem Baptist	0.5 0.3
Jun 22	Mintahoe Picnic	0.3

Agency/Park Date	Event	Visits (1,000s)
RAMSEY COUNTY: continued		
Long Lake RP, continued	Tibeteen Foundation	4.5
Jul 6	Tibetean Foundation	1.5
Jul 8	Family Picnic Vu Family Picnic	0.5
Jul 15 Jul 18	Bethlehem Baptist	0.4
Jul 19	General Mills	0.3 0.6
Jul 21	Yang Family Picnic	0.6
Jul 25	Bethlehem Baptist	0.4
Jul 28	Iron Workers #512	0.5
Aug 1	Bethlehem Baptist	0.3
Aug 3	ADS Group	0.3
Aug 4	Shinbel Picnic	0.4
Aug 8	Bethlehem Baptist	0.3
Aug 10-12	Stockyard Days	10.0
Aug 14	Par Nuclear	0.4
Aug 15	Bethlehem Baptist	0.3
Aug 15	Vang Picnic	0.5
Aug 21	Medtronic	0.4
Aug 22	Bethlehem Baptist	0.3
Aug 25	Silvera Run	0.4
Aug 26	Lee Picnic	0.4
Aug 29	Bethlehem Baptist	0.3
Sep 2	Belden Bash	0.3
Sep 9	Xiong Picnic	0.3
Sep 13	TSI	0.4
Sep 21	MSRA	0.5
Rice Creek North RT	None	-
Rice Creek West RT	TOTAL	0.9
Aug 25	Silvera Run	0.4
Jun 2	New Brighton Triathalon	0.5
Tony Schmidt RP	TOTAL	3.0
Sep 17	Arden Hills Comm Celebration	3.0
Trout Brook RT	TOTAL	0.3
Aug 26	Susan G. Komen 3-Day (Split Battle Creek RP, Bruce Vento RT, Grass-Vadnais- Snail Lake RP, Highway 96 RT, Keller RP, Trout Brook RT, and St. Paul's Indian Mounds)	0.3

CITY OF ST. PAUL: Bruce Vento RT

None

Cherokee Heights RP	None	-
Como RP, Zoo & Conservatory SRF	TOTAL	545.9
Year Long	Como Education events/classes including Lil Explorers	25.4
Year Long	Music in the Parks Concert Audiences (larger shows listed below)	6.8
Winter	Como Downhill Ski (Enterprise facility) (cc ski meets and lessons)	1.3
Year Long	Music under Glass/Groovin' Garden	3.6
Jan-Feb	Winter Carnival Events	22.9
Jan 1	Noon Year's Celebration	2.3
Jan 4-April 3	Hidden World of Bears Bell Museum Exhibit	6.2
Jan 14-16	Arctic Blast	9.8
Jan 28-29	Gotta Go Gotta Throw	1.0
Jan 28-29	Winter Carnival Orchid Show	3.3
Feb 4-5	Winter Flower Show	2.9
Feb 14	Valentine's at Conservatory	0.6
Feb 18-20	Learn' & Leapin	12.2
Feb 25	MN Parent Camp Fair	1.0
March 31-April 1	Rainforest Revel	9.3
March 24-25	Spring Flower Show Opening	13.8
April 6-May 7	Fruits of Decay Exhibit	3.4
Apr 14	MN Pro Choice - Becky Smith Walk/Run	0.3
Apr 20-22	Party for the Planet	21.8
April 28-29	Summer Flower Show	13.9
May 12 & 13	Mother's Day Bonsai Show	7.6
May 14	Police Survivor Resources	0.3
May 17	Age Well	0.7
May 19	Twin Cities Marathon Kid's Marathon	2.0
May 20	Tuberous Sclerosis	0.4
Jun 2	TPT Day at Como	9.3
May 26	Gingerbread Craft Show	1.0
May 27	Gingerbread Craft Show	1.0
May 28	Gingerbread Craft Show	1.0
May 30	High School Picnic	0.3

Agency/Park	Date	Event	Visits (1,000s)
ST.PAUL: con			
Como F	RP, continued		
	June-August	Como Pool Season Attendance American Lung Association	90.5
	Jun 2 Jun 5	Como Pops	0.3 0.3
	Jun 6	Q.M.C. Pride Concert	0.9
	Jun 7	Community Sch. Of Exc.	0.6
	Jun 7	School Picnic	0.3
	Jun 8	Como Pool Grand Opening	2.5
	Jun 8	Lancer Catering	0.3
	Jun 12 Jun 12	Company Picnic Calhoun Isles Community Band	0.4 0.3
	Jun 13	Urban Partnership and Community Development Walk/Run	0.3
	Jun 14	Company Picnic	0.3
	Jun 15	Medalist Concert Band	0.3
	Jun 17	Picnic - Private	0.8
	Jun 19	Picnic - Private	0.8
	Jun 19	St. Louis Park Community Band Edible Garden Celebration	0.4 21.8
	June 16-17 Jun 23	Lancer Catering	0.3
	Jun 26	St. Anthony Civic Orchestra	0.3
	Jun 27	Company Picnic	0.4
	Jun 27	Brio Brass	0.4
	Jun 29	Hmong Freedom Celebration - Lao Family of MN setup	2.0
	Jun 30	Hmong Freedom Celebration - Lao Family of MN event	42.0
	Jul 1	Hmong Freedom Celebration - Lao Family of MN event The Bavarian Musikmeisters	45.0
	Jul 5 Jul 7	Rosetown Playhouse	0.8 0.9
	Jul 8	Rosetown Playhouse	0.9
	Jul 9	Rosetown Playhouse	0.9
	Jul 10	Beasley's Big Band	0.3
	Jul 10	Pops Ensemble Concert	0.3
	Jul 17	Preferred One	0.3
	Jul 14	Rosetown Playhouse Rosetown Playhouse	0.9 0.9
	Jul 15 Jul 16	Rosetown Playhouse	0.9
	Jul 19	Sunset Affair	0.5
	Jul 23	Rein in Sarcoma	0.8
	Jul 20	South Washington County Community Band	0.3
	Jul 21	Hillcrest Community Theater	0.5
	July 21-22	ZooOlympics Hillerest Community Theater	25.1
	Jul 22 Jul 23	Hillcrest Community Theater Hillcrest Community Theater	0.4 0.4
	Jul 28	Hillcrest Community Theater	0.4
	Jul 29	Hillcrest Community Theater	0.4
	Jul 30	Hillcrest Community Theater	0.4
	Jul 31	Lex-Ham Community Band	0.3
	Aug 3	Minnesota State Band	0.4
	Aug 7	John Phillips Sousa Memorial Band Twin Cities Show Chorus	0.8
	Aug 7 Aug 9	Epilepsy Foundation	0.3 0.8
	Aug 10	Minnesota State Band	0.4
	Aug 14	Picnic - Gathering	0.5
	Aug 16	City Picnic	1.0
	Aug 16	Northstar Barbershop Chorus	0.7
	Aug 18	Bridge Builders for Kids 5K	0.3
	Aug 18 Aug 18	Lancer Catering Picnic Minnesota State Band	0.3 0.5
	Aug 19	Lancer Catering Picnic	0.3
	Aug 20	Picnic - Private	0.3
	Aug 19	Japanese Lantern Lighting Festival	5.9
	Aug 21	Kenwood Symphony Orchestra	0.4
	Aug 28	Pops Ensemble Concert Benefit Concert	0.4
	Aug 29	Johnny Owen Band	0.6
	Sep 2 Sept 8	MS. Minnesota Sr. America Cameo Club Family Means Walk for Hope and Healing	0.1 0.3
	Sept 8	MNVA	0.3
	Sep 9	St. Paul Classic Bike Tour (Split Como, Crosby, Indian Mounds, Lilydale, Miss Gorge, Phalen, and Dakota Cty. Mississippi River RT)	1.0
	Sep 9	Company Picnic	0.3
	Sep 10	Company Picnic	0.7
	Sept 8-9	General Mills Fitness Weekend	23.8
	Sep 22	Brain Injury Association Walk	1.0
	Sep 29	Camp Odayin Walk/Run	0.7
	Sep 30	Down Syndrome Assoc. Walk/Run	8.5
	Oct 14	American Foundation For Suicide Prevention Walk/Run	2.0

Agency/Park Date	e	Event	Visits (1,000s)
ST.PAUL: continue			. ,
Como RP, c			
Oct		Fall Flower Show Harvest Festival	4.9
	13-14	Zoo Boo (5 days)	6.8
Nov	20-21, 26-28	Books & Beasts	17.0 6.4
Nov		Wedding Showcase Open House	0.4
	5-11	Ikebana Show	6.8
Nov		The Sporting Life Walk/Run	0.3
Nov		Giving Thanks 5K Walk/Run	0.7
Nov	29	Bouquets Wine Tasting	0.5
Dec	1-2	Holiday Flower Show	5.7
Dec		Craft Show Noon Year's Eve	4.8 4.6
Dec	51	NUOTI TEATS EVE	4.0
	-Crosby Farm RP	TOTAL	9.4
Aug		Ragnar Relay St. Paul Classic Bike Tour (Split Como, Crosby, Indian Mounds, Lilydale, Miss	0.4
Sep	9	Gorge, Phalen, and Dakota Cty. Mississippi River RT)	1.0
Oct	15-31	BareBones Performance	8.0
Indian Mour	uds RP	TOTAL	3.3
Jul 4		Fireworks audience gathering spot	2.0
Aug		Susan G. Komen 3-Day (Split Battle Creek RP, Bruce Vento RT, Grass-Vadnais-	0.3
		Snail Lake RP, Highway 96 RT, Keller RP, Trout Brook RT, and St. Paul's Indian Mounds)	
Sep	9	St. Paul Classic Bike Tour (Split Como, Crosby, Indian Mounds, Lilydale, Miss Gorge, Phalen, and Dakota Cty. Mississippi River RT)	1.0
Lilydale-Har	riet Island RP	TOTAL	308.4
-	r Long	Padelford Park Excursions	95.1
	r Long	Wigington Pavilion Private Events	23.7
Yea	r Long	Other Private Events	4.4
	r Long	Walk/Runs under 1,000 Pple	2.4
	r Long	Music/Movies in the park	1.2
	21-23	Wishes in the Sky	1.0
Apr		EcoArts Festival	1.5
Jun		Crohns and Colitis Fundraiser	1.5
Jun		River's Edge Music Festival	40.0
Aug		Ragnar Relay Time To Fly	0.4 5.0
Aug Aug		Inline Marathon	8.0
Aug		Irish Fair	75.0
Sep		Women Rock! Marathon	5.0
Sep		St. Paul Classic Bike Tour (Split Como, Crosby, Indian Mounds, Lilydale, Miss Gorge, Phalen, and Dakota Cty. Mississippi River RT)	1.0
Sep	16	Bark and Rec Day	0.5
Sep	21	Festa Italiana	30.0
Oct	7	Walk for Hope	2.0
Oct		Midwest Animal Rescue	0.3
Oct		Monster Dash	10.0
Oct	30	Schools Fossil Hunt	0.4
Mississippi	-	TOTAL	46.7
Jan		Ortho Foundation Polar Dash	3.0
Mar		Ortho Foundation Get Lucky Walk/Run	2.5
Apr Apr		Podium Sports Marketing Walk/Run Get In Gear 10K & 2K Run/Walk (Split Minnehaha RP & Mississippi Gorge RP	1.2 3.0
		Mpls & St. Paul)	
May		Walk MS (Split Minnehaha RP & Mississippi Gorge RPMpls & St. Paul)	2.5
May		AIDS Walk (Split Minnehaha RP & Mississippi Gorge RPMpls & St. Paul)	1.5
Jun Jun		Nature Valley MS Society Challenge Walk/Run	5.0
Jun Jul		MS Society Challenge Walk/Run	0.3 0.3
Jul '		Lifetime Triathlon (Split Chain of Lakes RP, Minnehaha Pkwy, Nokomis-Hiawatha	0.8
Aug	12	RP, Mississippi Gorge RPMpls & St Paul) YWCA Women's Triathlon (Split Nokomis, Minnehaha RT, Mississippi Gorge RP	0.4
۸~	18	Mpls & St. Paul) SRO Productions - Night Owl Classic	0.0
Aug Aug		Susan G. Komen 3 Day (Split Chain of Lakes, Mississippi Gorge RPMpls & St. Paul)	0.8 0.7
Sep	1	Ortho Foundation Walk/Run	5.0
Sep		St. Paul Classic Bike Tour (Split Como, Crosby, Indian Mounds, Lilydale, Miss Gorge, Phalen, and Dakota Cty. Mississippi River RT)	1.0
Sep	15	Life Time Run	0.3
Sep		Anderson Race Management Walk/Run	1.6
Oct		Twin Cities Marathon (Split Chain of Lakes, Nokomis-Hiawatha, Minnehaha Pkwy,	6.9
001			

Agency/Park Date	Event	Visits (1,000s)
ST.PAUL: continued		
Mississippi Gorge, continued		
Oct 27	Team Ortho Monster Dash	10.0
Phalen RP	TOTAL	52.8
Apr 7	Final Streatch-Walk/Run	0.5
Apr 29	March of Dimes - March For Babies	1.5
May 5	Company Picinc	0.5
May 12	Friends of Fana	0.3
May 19	Musella Foundation Walk/Run	0.5
May 26	Community of Peace	0.3
Jun 1	Ramsey County Watershed - Waterfest	2.0
Jun 2 Jun 3	Ramsey County Watershed - Waterfest Charlie & the Good Times	2.0 0.0
Jun 3	School Picnic	0.0
Jun 9	Memorial Walk	0.4
Jun 10	Blue Stratum	0.0
Jun 20	Company Picnic	0.3
Jun 21	Minnesota Sinfonia	0.3
Jul 5	Eastside Arts Council's Thur. Night Live	0.0
Jul 12	Eastside Arts Council's Thur. Night Live	0.1
Jul 13	Dragon Festival	5.0
Jul 14	Dragon Festival	5.0
Jul 15	Dragon Festival	5.0
Jul 28	Company Picinc	0.4
Jul 29	Rockin East Side 5K Summer Camp	0.3 0.3
Aug 8 Aug 11	Union Picnic	0.3
Aug 19	Vacation Sports Front Runner	1.0
Aug 31	Wedding - Private	0.3
Sep 1	Our Redeemer Run	0.3
Sep 8	CureSearch For Childrens Cancer Walk/Run	0.9
Sep 9	St. Paul Classic Bike Tour (Split Como, Crosby, Indian Mounds, Lilydale, Miss	1.0
	Gorge, Phalen, and Dakota Cty. Mississippi River RT)	
Sep 22	Gathering - Private	0.5
Sep 29	Ethiopian Bonfire	1.0
Sep 30	MMRF Foundation	1.0
Oct 13	ALS Association Walk/Run	1.0
Oct 20 Nov. 30 - Dec. 31	NROTC University of MN 5/10K Run Holiday Lights in the Park	0.5 20.0
Nov. 30 - Dec. 31		20.0
Samuel Morgan RT	None	-
SCOTT COUNTY:		
Cedar Lake Farm RP	TOTAL	2.9
Jun 24	Catholic United	0.5
Jun 28	Scott Watershed Management Organization	0.3
Jul 20	Tractor Show	0.5
Jul 21	Tractor Show	0.5
Jul 21	Mid Summer Festival	0.5
Jul 22	Tractor Show	0.5
Year Long	Formal programs	0.1
Scott County RT	None	-
HREE RIVERS SCOTT COUNTY:		
Cleary Lake RP	TOTAL	2.9
Winter	Snowmobile trail use	0.6
Year Long	Formal program visits not counted in regular sample and not part of other special	1.1
School Year	events School groups @ park	1.2
Murphy-Hanrehan PR Winter	TOTAL Snowmobile trail use	0.7 0.5
HREE RIVERS SCOTT COUNTY: continu Murphy-Hanrehan PR, continued		
Year Long	Formal program visits not counted in regular sample and not part of other special	0.2
HREE RIVERS PARK DISTRICT:	events	
Baker PR	TOTAL	15.8
Oct 20	Baker Boo	0.6
Oct 21	Baker Boo	0.6
Year Long	Formal program visits not counted in regular sample and not part of other special	2.2
School Vear	events School arouns @ Near-Wilderness Center	12.5

School groups @ Near-Wilderness Center
None

12.5

-

Bassett Creek RT

School Year

Agency/Park	Date	Event	Visits (1,000s)
	S PARK DISTRICT: cor		
Bryant	Lake RP Year Long	TOTAL Formal program visits not counted in regular sample and not part of other special events	0.6 0.6
Carver	PR	TOTAL	22.7
	Winter	Snowmobile trail use	0.3
	Apr 6	Spring Eggstravaganza	0.4
	Year Long	Formal program visits not counted in regular sample and not part of other special events	8.7
	School Year	School groups @ nature center	13.3
Cedar	Lake RT	None	-
Clifton	French RP	TOTAL	10.8
	Aug 22	Endless Summer 5k-Race	0.4
	Sep 8	Lupus Foundation 5k-Race	0.5
	Sep 15	Adult Congenital Heart Association-Race	0.5
	Year Long	Formal program visits not counted in regular sample and not part of other special events	4.3
	School Year	School groups @ visitor center	5.1
Coop	Rapids Dam RP	TOTAL	8.7
COONT	Year Long	Formal program visits not counted in regular sample and not part of other special	2.6
	rour Long	events	2.0
	School Year	School groups @ visitor center	6.1
Crow-l	Hassan PR	TOTAL	0.1
	Winter	Snowmobile trail use	0.1
Dakota	a Rail RT	None	0.9
Dunote	Aug 4	Tour de Tonka (Split Dakota Rail RT, Lake Minnetonka LRT RT, and Minnesota River Bluffs LRT RT)	0.9
Eagle	Lake RP	None	0.1
	Year Long	Formal program visits not counted in regular sample and not part of other special events	0.1
Elm Cr	reek PR	TOTAL	135.7
	Winter	Snowmobile trail use	0.2
	Winter	Winter Recreation area (manufactured snow area)	123.5
	Jun 9	Parnassus Prep	0.3
	Jun 17	Chang-Picnic IUOE Local 49-Picnic	0.5
	Jun 24 Aug 5	Grace Fellowship-Picnic	0.3 0.3
	Aug 12	Subway Restaurants-Picnic	0.3
	Aug 18	ISD 279 Kids Stop-Picnic	0.3
	Aug 24	ISD 279 Maple Grove-Race	0.3
	Aug 26	Parnassus Prep	0.3
	Sep 15	Purple Ride-Race	1.0
	Sep 22	District 279 Foundation-Picnic	0.3
	Sep 27	Parnassus Prep	0.3
	Sep 29	Parnassus Prep	0.3
	Oct 13	Autumn Woods Classic-Race	2.0
	Oct 14 Oct 27	Eastman Nature Center Parnassus Prep	0.3
	Year Long	Formal program visits not counted in regular sample and not part of other special	1.7
	School Year	events School groups @ nature center	3.5
Fish	ake RP	None	8.1
	Year Long	Formal program visits not counted in regular sample and not part of other special	3.5
	School Year	events School groups @ park	4.5
Galo M	/oods Farm	TOTAL	26.5
Gale W	May 19	Rubino-Reception	0.3
	Jun 9	Lavesque-Reception	0.3
	Jun 30	Olson-Reception	0.3
	Jul 1	Foy-Reception	0.3
	Jul 7	Butler-Reception	0.3
	Jul 27	Shilda-Reception	0.3
	Aug 3	Stevens-Reception	0.3
	Aug 24	ISD 1 Southwest H.SRace	0.4
	Sep 1	O'Brien-Reception	0.3
	Sep 20	Ridgeview Medial Center-Picnic	0.3
	Sep 22	Durst-Reception	0.3
	Sep 28	Crown College-Race	0.3

gency/Park Date IREE RIVERS PARK DISTRICT: continued	Event	Visits (1,000s)
Gale Woods Farm, continued		
Aug 18	Breakfast on the Farm-Event	0.3
Oct 6	Celebrate the Harvest-Event	0.9
Oct 7	Celebrate the Harvest-Event	0.7
Oct 11	Lake Conference-Race	0.8
Year Long	Formal program visits not counted in regular sample and not part of other special	5.7
real Long	events	5.7
School Year	School groups @ farm	14.6
Hyland Lake PR		202.8
Winter	Downhill Ski Area Enterprise Facilities	165.7
May 5	Raptor Release	2.5
Apr 21	Trail Mix-Race	1.0
Sep 8	Target Book Festival	8.2
Sep 22	Alzheimers Walk	2.0
Oct 5	Chairlift Rides	0.4
Oct 8	Chairlift Rides	0.6
Year Long	Formal program visits not counted in regular sample and not part of other special events	9.9
School Year	School groups @ nature center	12.5
Lake Independence RT	None	-
Lake Minnetonka RP	TOTAL	0.5
Year Long	Formal program visits not counted in regular sample and not part of other special	0.3
Winter	events Snowmobile trail use	0.3
Lake Minnetonka Islands	None	-
Lake Minnetonka LRT RT	TOTAL	3.7
May 6 Aug 4	Lake Minnetonka 1/2 Marathon Tour de Tonka (Split Dakota Rail RT, Lake Minnetonka LRT RT, and Minnesota River Bluffs LRT RT)	2.8 0.9
Lake Rebecca PR	TOTAL	2.8
Winter	Snowmobile trail use	0.2
May 19	Blair's Tree of Hope-Race	0.5
Jun 9	Liberty Triathlon-Race	0.5
Jun 23	US Foods-Picnic	0.3
	Graunke-Picnic	
Jun 23		0.3
Jul 14	Local 539 Pipefitters-Picnic	0.3
Aug 15	Woodridge Church-Picnic	0.3
Aug 25	Miller-Picnic	0.3
Year Long	Formal program visits not counted in regular sample and not part of other special events	0.1
The Landing SRF	TOTAL	21.0
1.1.00	Minnesota River Arts Fair	
Jul 28	Minnesota River Arts Fair	1.8
Jul 29		1.1
Oct 20	Old Fashioned Trick or Treat	0.6
Dec 21	Folkways by Candlelight	0.4
Dec 22	Folkways of the Holidays	0.6
Year Long	Formal program visits not counted in regular sample and not part of other special events	8.3
School Year	School groups @ park	8.4
Luce Line RT	None	-
Medicine Lake RT	TOTAL	2.0
May 12	Maple Grove 1/2 Marathon	1.5
Nov 2	Boston Scientific-Race	0.5
Minnesota River Bluffs LRT RT	TOTAL	0.9
Aug 4	Tour de Tonka (Split Dakota Rail RT, Lake Minnetonka LRT RT, and Minnesota River Bluffs LRT RT)	0.9
Noerenberg Gardens SRF Year Long	TOTAL Formal program visits not counted in regular sample and not part of other special events	0.1 0.1
North Cedar Lake LRT RT Apr 29	TOTAL Israeli Independence Walk	1.5 1.5
North Mississippi RP Year Long	TOTAL Formal program visits not counted in regular sample and not part of other special	9.4 3.3

Agenc	y/Park Date		Event	Visits (1,000s)
	RIVERS PARK DISTRICT: con	ntinued		(1,0000)
	North Mississippi RP, continue			
	School Year		School groups @ nature center	6.1
	Northeast Diagonal RT		None	-
	-			
	Rush Creek RT		TOTAL	1.0
	Sep 15		Purple Ride	1.0
	Shingle Creek RT		None	-
	Silverwood SRF		TOTAL	12.6
	Apr 21		Columbia Heights HS	0.3
	Jun 29		Fitzgerald-Reception	0.3
	Jul 12		Medtox-Picnic	0.4
	Jul 22		Silverpalooza	4.5
	Aug 5		CEAP Partnership and Interfaith Action Committee-Walk	0.5
	Aug 5		Summer Concert Series	0.4
	Aug 19		Summer Concert Series	0.4
	Sep 8		Lansing-Reception	0.3
	Sep 23		Walker Fieldtrip	0.5
	Sep 30		Wedding Fair	0.5
	Oct 12		Brandanger-Reception	0.3
	Dec 15		Candy Cane Hunt	0.3
	Year Long		Formal program visits not counted in regular sample and not part of other special events	2.7
	School Year		School groups @ nature center	1.2
	Twin Lakes RT		None	-
WASH	INGTON COUNTY:			
	Big Marine Park Reserve		TOTAL	1.1
	May 19		ALS Bike Trek	0.6
	Sep 16		One Last Tri	0.5
	Cottage Grove Ravine RP		TOTAL	1.5
	Winter		Snowmobile Use	1.5
	Hardwood Creek RT		TOTAL	3.5
	Jun 10		MS 150	3.5
	Lake Elmo PR		TOTAL	10.7
	May-13		Oakdale Duathlon	0.5
	Jun-13		Family Festival	1.0
	Jun-13		St Paul Hmong	0.6
	Aug-13		Kao Her	0.4
	Aug-13		Shoua Vang	0.4
	Aug-13		Vamyajzt	0.4
	Sep-11		Bluegrass Festival	4.0
	Sep-13		Long Yang	1.0
	Sep-13		Long Yang	1.0
	Winter		Snowmobile use	1.5
	Pine Point Park RP		TOTAL	1.0
	May 12	6/4 pm	Bike MS Sam's Club TC Ride	1.0
	Square Lake SRF		TOTAL	2.6
	Jul 21		Stillwater 12 Race	1.5
	Sep 8		Triathlon	0.5
	Sep 9		Triathlon	0.3
	Oct 20		Stillwater Lift Bridge 10 Mile	0.3
	Of One in Diriffe DD			
	St. Croix Bluffs RP		TOTAL	3.6
	May 20		Apple Blossom Run	0.6
	Jun 23 St. Croix Bluffs RP, continued		Yang Family	0.3
	Jul 7		Yang Family	0.3
			Yang Family	
	Aug 4 Aug 18		Ceridian Annual Picnic	0.3 0.5
	Sep 6		Cross Country Meet	0.5
	Sep 0 Sep 11		Cross Country Meet	0.7
	Oct 16		Cross Country Meet	0.3

Agency	2011	2012	# change	% change
	(1,000's)	(1,000's)	(1,000's)	
Anoka	3,380.8	3,152.0	(228.8)	-6.8%
Bloomington	789.4	715.1	(74.3)	-9.4%
Carver ¹	443.9	582.6	138.7	31.2%
Dakota	1,047.8	1,034.0	(13.8)	-1.3%
Minneapolis	15,098.8	15,223.9	125.1	0.8%
Ramsey	4,014.7	4,291.5	276.8	6.9%
St Paul	8,552.6	9,710.5	1,157.9	13.5%
Scott County	319.6	290.0	(29.6)	-9.3%
Three Rivers (Hennepin Co.)	8,445.3	8,995.1	549.8	6.5%
Three Rivers (Scott County)	345.5	328.5	(17.0)	-4.9%
Washington	1,498.8	1,520.7	21.9	1.5%
Total	44,111.2	45,843.8	1,732.6	3.9%

Table 3: Comparison of 2011 and 2012 visitation

Notes:

¹ Carver County opened Minnesota River Bluffs Regional Trail in 2012

Table 4: Comparison of 2011 and 2012 park vs. trail visitation

_					
	2011	2012	# change	% change	% of all visits in 2012
	(1,000's)	(1,000's)	(1,000's)		
Trail Visits ¹	11,204.1	11,322.3	118.2	1.1%	25%
Park/Reserve/SRF Visits	32,907.1	34,521.5	1,614.4	4.9%	75%
Total Visits	44,111.2	45,843.8	1,732.6	3.9%	100%

Notes:

¹ About 80% of all visits to the Minneapolis Chain of Lakes and Anoka County Riverfront RP are trail visits. Mississippi Gorge Regional Park is also more similar to a parkway with a regional trail than a regional park. However, the above trail totals do not include those trail visits.

If Mississippi Gorge, Minneapolis Chain of Lakes, and Anoka County Riverfront RP trail visits are included in the regional trail total, **about 17.9 million, or 39.0% of all visits, are trail visits.**

				Cumulative
			2012	percent of
Rank by			Visitation	total
visits	Park/trail	Agency	(1,000's)	visitation
1	Minneapolis Chain-of-Lakes RP	Minneapolis	5,361.2	11.7%
2	Como RP, Zoo & Conservatory SRF	St. Paul	4,482.1	21.5%
3	Mississippi Gorge RP	Minneapolis/St. Paul	2,567.6	27.1%
4	Central Mississippi Riverfront RP	Minneapolis	1,827.0	31.1%
5	Phalen-Keller RP	St. Paul/Ramsey County	1,565.6	34.5%
6	Hyland-Bush-Anderson Lakes PR	Bloomington/Three Rivers	1,495.8	37.7%
7	Minnehaha RP	Minneapolis	1,365.7	40.7%
8	Minnehaha RT	Minneapolis	1,357.1	43.7%
9	Nokomis-Hiawatha RP	Minneapolis	1,337.7	46.6%
10	Lilydale-Harriet Island-Cherokee Hts RP	St. Paul	1,281.8	49.4%
11	Battle Creek/Indian Mounds RP	Ramsey County/St. Paul	934.8	51.4%
12	Elm Creek PR	Three Rivers	911.5	53.4%
13	Cedar Lake /Cedar Lake LRT RT	Minneapolis/Three Rivers	889.7	55.4%
14	Grass-Vadnais-Snail Lake RP	Ramsey County	644.8	56.8%
15	Bunker Hills RP	Anoka County	617.6	58.1%
16	Victory Memorial Parkway RT	Minneapolis	586.3	59.4%
17	Bruce Vento	Ramsey County/St. Paul	573.6	60.6%
18	Clifton French RP	Three Rivers	567.4	61.9%
19	Kenilworth RT	Minneapolis	567.2	63.1%
20	Lebanon Hills RP	Dakota County	544.2	64.3%
	Total		29,478.7	
	Percent of 2012 Visitation		64.3%	

Table 5: Most-visited regional parks and trails - 2012

Table 6: Urban parks visitation - 2012

	2012 Visitation
Agency	(1,000's)
Minneapolis Parks Total	15,223.9
St. Paul Parks Total	9,710.5
Urban Total	24,934.3
Urban Percentage of 2010 visitation	54.4%

Table 7: Como visitation - park and zoo/conservatory

	2012 Visitation	2012
Park Unit	(1,000's)	%
Como Zoo & Conservatory SRF ¹	3,549.8	79.2%
Como Park (non-zoo/conservatory visits)	932.3	20.8%
Como Total	4,482.1	100%

Notes:

¹ Como Zoo & Conservatory Special Recreation Feature estimates are based on visitor interviews conducted in 2008. That data indicated that 79.2% of all Como visitors were <u>primarily</u> visiting the Zoo & Conservatory. Zoo/Conservatory SRF visitors could possibly use Como RP for secondary activities during their visit, so the total use of Como RP is higher than the 20.8% listed for non-zoo/conservatory visits.

Table 8: Visitation estimates by agency for operations andmaintenance funding formula purposes - 2012

	2012 Visitation	Percentage of
Agency	(1,000's)	total ¹
Anoka County	3,152.0	6.90%
Bloomington	715.1	1.57%
Carver County	582.6	1.28%
Dakota County	1,034.0	2.26%
Minneapolis Park & Recreation Board	15,223.9	33.33%
Ramsey County	4,291.5	9.40%
St Paul	9,710.5	21.26%
Scott County	290.0	0.63%
Three Rivers Park District - Hennepin ²	8,829.4	19.33%
Three Rivers Park District - Scott	328.5	0.72%
Washington County	1,520.7	3.33%
TOTAL	45,678.1	100.00%

Notes:

¹ Percentages are given to the second decimal point for use in the O&M funding formula.

² O&M visitation estimates do not include enterprise facility visitation (downhill skiing at Hyland-Bush-Anderson Lakes PR).

2012 Percentage of Total Visitation by Agency

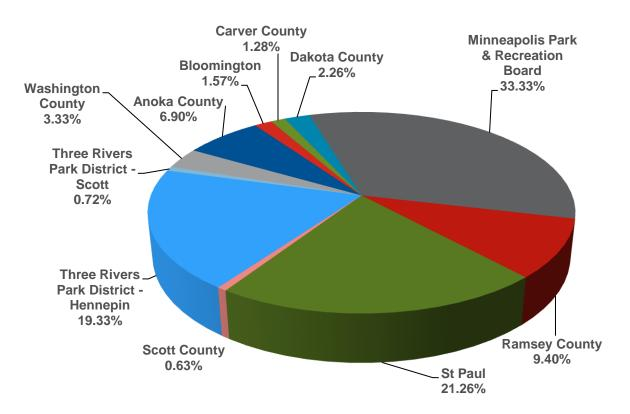


Table 9: Regional Parks System units sample counted 2012

			_			
	onal Parks	Park Agency		ional Trails	Park Agency	
1	Anoka County Riverfront RP	Anoka County	1	Bunker Hills-Chain of Lakes RT	Anoka County	
2	Bunker Hills RP	Anoka County	2	Central Anoka RT	Anoka County	
3	Lake George RP	Anoka County	3	Coon Creek RT	Anoka County	
4	Martin-Island-Linwood Lakes RP	Anoka County	4	East Anoka County RT	Anoka County	
5	Mississippi West RP	Anoka County	5	Mississippi River RT (Anoka Co)	Anoka County	
6	Rum River RP	Anoka County	6	Rice Creek North RT	Anoka County/Ramsey County	
7	Coon Rapids Dam RP	Anoka County/Three Rivers	7	Rice Creek West RT	Anoka County/Ramsey County	
8	Baylor RP	Carver County	8	Rum River RT	Anoka County	
9	Lake Minnewashta RP	Carver County	9	Dakota Rail RT	Carver County/Three Rivers	
10	Lake Waconia RP	Carver County	10	Minnesota River Bluffs LRT RT	Carver County/Three Rivers	
11	Lake Byllesby RP	Dakota County	11	Big Rivers RT	Dakota County	
12	Lebanon Hills RP	Dakota County	12	Mississippi River RT (Dakota Co)	Dakota County	
13	Central Mississippi Riverfront RP	Minneapolis Park & Rec Board	13	North Urban RT	Dakota County	
14	Minneapolis Chain-of-Lakes RP	Minneapolis Park & Rec Board	14	Cedar Lake RT	Minneapolis Park & Rec Board	
15	Minnehaha RP	Minneapolis Park & Rec Board	15	Columbia Parkway RT	Minneapolis Park & Rec Board	
16	Nokomis-Hiawatha RP	Minneapolis Park & Rec Board	16	Kenilworth RT	Minneapolis Park & Rec Board	
17	Theodore Wirth RP	Minneapolis Park & Rec Board	17	Luce Line RT	Minneapolis/Three Rivers	
18	Mississippi Gorge RP	Minneapolis/St. Paul	18	Minnehaha Parkway RT	Minneapolis Park & Rec Board	
19	North Mississippi RP	Minneapolis/Three Rivers	19	Northeast Diagonal RT	Minneapolis/Three Rivers	
20	Bald Eagle-Otter Lake RP	Ramsey County	20	Ridgeway Parkway RT	Minneapolis Park & Rec Board	
21	Long Lake RP	Ramsey County	21	St. Anthony Parkway RT	Minneapolis Park & Rec Board	
22	Snail Lake (Grass-Vadnais-Snail) RP	Ramsey County	22	Victory Memorial Parkway RT	Minneapolis Park & Rec Board	
23	Tony Schmidt RP	Ramsey County	23	Birch Lake RT	Ramsey County	
24	Battle Creek & Indian Mounds RP	Ramsey County/St. Paul	24	Highway 96 RT	Ramsey County	
25	Como RP	St. Paul	25	Trout Brook RT	Ramsey County	
26	Hidden Falls-Crosby Farm RP	St. Paul	26	Bruce Vento RT	Ramsey County/St. Paul	
27	Lilydale-Harriet Island & Cherokee Heights RP	St. Paul	27	Samuel Morgan RT	St. Paul	
28	Phalen-Keller RP	St. Paul/Ramsey County	28	Scott County RT	Scott County	
29	Cedar Lake Farm RP	Scott County	29	Bassett Creek RT	Three Rivers Park District	
30	Bryant Lake RP	Three Rivers Park District	30	Cedar Lake LRT RT	Three Rivers Park District	
31	Clifton E. French RP	Three Rivers Park District	31	Lake Independence RT	Three Rivers Park District	
32	Eagle Lake RP	Three Rivers Park District	32	Lake Minnetonka LRT RT	Three Rivers Park District	
33	Fish Lake RP	Three Rivers Park District	33	Medicine Lake RT	Three Rivers Park District	
34	Lake Minnetonka Islands RP	Three Rivers Park District	34	North Cedar Lake RT	Three Rivers Park District	
35	Lake Minnetonka RP	Three Rivers Park District	35	Rush Creek RT	Three Rivers Park District	
36	Cleary Lake RP	Three Rivers (Scott County)	36	Shingle Creek RT	Three Rivers Park District	
37	Cottage Grove Ravine RP	Washington County	37	Twin Lakes RT	Three Rivers Park District	
38	Pine Point RP	Washington County	38	Hardwood Creek RT	Washington County	
39	St. Croix Bluffs RP	Washington County				
Dark	Reserves		Sno	cial Recreation Features		
1	Rice Creek Chain-of-Lakes PR	Anoka County	1	Como Conservatory	St. Paul	
2	Miesville Ravine PR	-	2	Como Zoo	St. Paul	
2		Dakota County Dakota County	2	Gale Woods	Three Rivers Park District	
3	Spring Lake PR Baker PR	Three Rivers Park District	3	Gale woods The Landing	Three Rivers Park District	
				0		
5 6	Carver PR Crow-Hassan PR	Three Rivers Park District Three Rivers Park District	5 6	Noerenberg Gardens SRF Silverwood SRF	Three Rivers Park District Three Rivers Park District	
о 7	Elm Creek PR	Three Rivers Park District	7	Silverwood SRF Square Lake SRF		
8	Lake Rebecca PR	Three Rivers Park District		Syudie Lake SRF	Washington County	
8			96	TOTAL UNITS		
	Hyland-Bush-Anderson Lakes PR	Three Rivers/Bloomington	90	IOTAL UNITS		
10	Murphy-Hanrehan PR	Three Rivers (Scott County)	1			
11	Big Marine PR	Washington County	1			
12	Lake Elmo PR	Washington County	4			

Table 10: Comparison of estimated visits from 2006 to 2012

		Visits in 1,000s per year							
	2006	2007	2008	2009	2010	2011	2012		
Anoka County	2,820.5	2,943.8	3,269.6	3,280.7	3,269.6	3,380.8	3,152.0		
Bloomington	708.0	450.8	526.8	512.6	610.4	789.4	715.1		
Carver County	305.3	271.2	265.0	265.5	307.3	443.9	582.6		
Dakota County	873.7	795.0	879.6	929.8	932.9	1,047.8	1,034.0		
Minneapolis	13,868.6	13,404.4	15,442.4	14,113.0	14,768.1	15,098.8	15,223.9		
Ramsey County	3,400.3	3,265.9	3,286.2	3,057.3	3,714.3	4,014.7	4,291.5		
St. Paul	6,876.4	7,196.1	6,649.7	7,229.5	7,628.2	8,552.6	9,710.5		
Scott County	59.6	90.2	259.9	255.1	313.5	319.6	290.0		
Three Rivers	5,697.0	5,883.9	6,472.6	6,865.8	7,646.7	8,619.3	8,995.1		
Three Rivers (Scott County)	296.7	258.6	302.0	292.0	282.3	345.5	328.5		
Washington County	1,136.8	1,003.8	1,158.4	1,261.2	1,394.3	1,498.8	1,520.7		
REGIONAL TOTALS	36,042.9	35,563.7	38,512.2	38,062.5	40,867.6	44,111.2	45,843.8		
% annual increase	-	-1.3%	8.3%	-1.2%	7.4%	7.9%	3.9%		

Notes:

¹ Visitation estimates for 2006-2007 were adjusted to reflect the seasonal multipliers from the *Metropolitan Council Regional Parks and Trails Survey 2008* so that estimates are comparable across all years. Therefore, the estimates shown in Table 10 <u>will not correspond</u> to the published annual use estimates for 2006-2007.

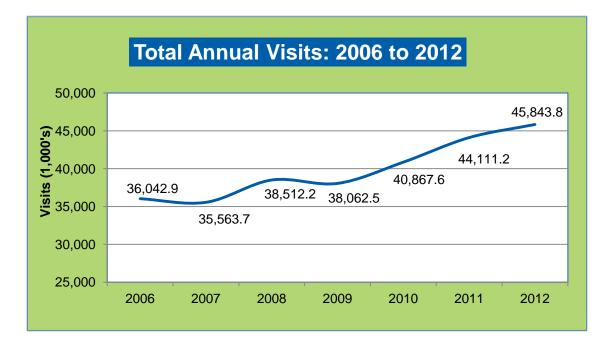


Table 11: Top Activities in the Regional Parks System - 2012

Activity	% of park activity occasions ¹	# of park activity occasions	% of trail activity occasions	# of trail activity occasions	Total # of activity occasions	% of total visits
		1,000's		1,000's	1,000's	
Walking/hiking	21%	7,250	30%	3,397	10,646	23%
Biking	10%	3,452	45%	5,095	8,547	19%
Swimming ³	16%	5,523	2%	226	5,750	13%
Picnicking	10%	3,452	0%	-	3,452	8%
Relaxing ²	9%	3,107	2%	226	3,333	7%
Jogging/running	5%	1,726	10%	1,132	2,858	6%
Playground use ³	7%	2,417	1%	113	2,530	6%
Dog-walking	5%	1,726	7%	793	2,519	5%
Sunbathing ³	6%	2,071	1%	113	2,185	5%
Fishing ³	6%	2,002	1%	113	2,115	5%
Boating	4%	1,381	0%	-	1,381	3%
Zoo visits (Como)	4%	1,381	0%	-	1,381	3%
In-line skating	2%	690	4%	453	1,143	2%
Camping	2%	690	0%	-	690	2%
		Regional Parks		Regional Trails		System-wide
2012 system-wide visits (in 1,000's of				-		
visits)		34,521.5		11,322.3		45,843.8
% of 2012 visits		75%		25%		100%

Notes:

¹ Activity pattern data of regional park and trail visitors was collected in 2008 and published in the *Metropolitan Council Regional Parks and Trails Survey* 2008. The activity patterns were applied to the 2008 visit estimate to generate this table. Visitors could do more than one activity during their visit to a regional park or trail. Each time they participated in an activity, it was considered an activity occasion. Therefore, the total number of activity occasions is greater than the actual number of visits.

² "Relaxing" was a general activity on a list of activities that park visitors used to indicate what they did during their park visit. This activity was not specifically defined.

³ For trail visits, survey respondents indicated that the trails were providing access to these activities. For example, 2% of trail visits provided access to swimming and 1% of trail visits provided access to fishing.

Table 12: Visitor origin by agency - 2012 1

			Number and percent of visits from people who live in the following agency jurisdictions: (in 1,000s)											
Agency	Total visits (1,000s)	Anoka County	Bloomington	Carver County	Dakota County	Minneapolis	Ramsey County	St Paul	Scott County	Three Rivers (Hennepin)	Washington County	Greater MN	Out of state	Outside of US
ANOKA COUNTY														
Total Visitation	3,152.0	1,788.2	7.9	3.9	31.4	129.7	621.0	74.7	3.9	224.0	55.0	137.6	74.7	-
Visitation by Percentage	6.9%	56.7%	0.2%	0.1%	1.0%	4.1%	19.7%	2.4%	0.1%	7.1%	1.7%	4.4%	2.4%	0.0%
BLOOMINGTON														
Total Visitation	715.1	5.5	389.5	7.3	34.7	47.6	5.5	18.3	38.4	131.7	3.7	7.3	23.8	1.8
Visitation by Percentage	1.6%	0.8%	54.5%	1.0%	4.9%	6.6%	0.8%	2.6%	5.4%	18.4%	0.5%	1.0%	3.3%	0.3%
CARVER COUNTY														
Total Visitation	582.6	4.5	9.0	277.8	30.0	16.5	1.5	3.0	30.0	118.6	1.5	79.6	10.5	-
Visitation by Percentage	1.3%	0.8%	1.5%	47.7%	5.2%	2.8%	0.3%	0.5%	5.2%	20.4%	0.3%	13.7%	1.8%	0.0%
DAKOTA COUNTY														
Total Visitation	1,034.0	7.6	20.3	2.5	665.7	57.0	20.3	116.4	10.1	36.7	21.5	41.8	34.2	-
Visitation by Percentage	2.3%	0.7%	2.0%	0.2%	64.4%	5.5%	2.0%	11.3%	1.0%	3.5%	2.1%	4.0%	3.3%	0.0%
MINNEAPOLIS PARK & REC BOARD														
Total Visitation	15,223.9	317.9	335.6	35.3	388.5	7,947.5	353.2	759.4	70.6	4,203.3	70.6	123.6	582.8	35.3
Visitation by Percentage	33.2%	2.1%	2.2%	0.2%	2.6%	52.2%	2.3%	5.0%	0.5%	27.6%	0.5%	0.8%	3.8%	0.2%
RAMSEY COUNTY														
Total Visitation	4,291.5	405.6	5.5	5.5	49.3	76.7	2,302.0	970.1	-	104.1	224.7	49.3	93.2	5.5
Visitation by Percentage	9.4%	9.5%	0.1%	0.1%	1.1%	1.8%	53.6%	22.6%	0.0%	2.4%	5.2%	1.1%	2.2%	0.1%
ST. PAUL														
Total Visitation	9,710.5	290.2	48.4	24.2	870.7	701.4	749.7	4,897.6	48.4	459.5	713.5	326.5	532.1	48.4
Visitation by Percentage	21.2%	3.0%	0.5%	0.2%	9.0%	7.2%	7.7%	50.4%	0.5%	4.7%	7.3%	3.4%	5.5%	0.5%
SCOTT COUNTY / THREE RIVERS														
Total Visitation	618.5	-	9.2	4.1	119.8	6.1	1.0	2.0	428.0	16.4	2.0	19.5	9.2	1.0
Visitation by Percentage	1.3%	0.0%	1.5%	0.7%	19.4%	1.0%	0.2%	0.3%	69.2%	2.6%	0.3%	3.1%	1.5%	0.2%
THREE RIVERS PARK DISTRICT														
Total Visitation	8,995.1	552.8	206.1	440.4	112.4	965.1	84.3	75.0	149.9	5,650.0	37.5	506.0	187.4	28.1
Visitation by Percentage	19.6%	6.1%	2.3%	4.9%	1.3%	10.7%	0.9%	0.8%	1.7%	62.8%	0.4%	5.6%	2.1%	0.3%
WASHINGTON COUNTY														
Total Visitation	1,520.7	88.4	5.8	-	63.4	26.9	134.6	128.8	3.8	32.7	853.6	90.4	90.4	1.9
Visitation by Percentage	3.3%	5.8%	0.4%	0.0%	4.2%	1.8%	8.8%	8.5%	0.3%	2.1%		5.9%	5.9%	
TOTAL VISITATION	45,843.8	3,460.8	1,037.2	801.0	2,366.2	9,974.5	4,273.1	7,045.3	783.3	10,977.1	1,983.6	1,381.5	1,638.2	122.1
TOTAL VISITATION by PERCENTAGE	100.0%	7.5%	2.3%	1.7%	5.2%	21.8%	9.3%	15.4%	1.7%	23.9%	4.3%	3.0%	3.6%	0.3%

NOTES:

All visits are listed in units of 1,000.

Local visits are defined as visits to a park by visitors who reside in that park agency's jurisdiction. Local visits for each agency are in bold and are highlighted.

¹ Visitor origin data is from the *Metropolitan Council Regional Parks and Trails Survey 2008.* Percentages were adjusted to disregard "unknown" visitor origin and therefore may differ slightly from the survey report

Three Rivers Park District owns and operates two regional parks in Scott County. The amounts shown in this table reflect visits to park and trail units located in Scott County regardless of managing entity.

		Number and po	er and percent of visits from people who live in the following agency jurisdictions: (in 1,000s)					
	Total visits		Non-Local Visits					
Agency	(1,000s)	Local Visits	Regional	Greater MN	Out of state	Outside of US		
ANOKA COUNTY								
Total Visitation	3,152.03	1,788.2	1,151.6	137.6	74.7	-		
Visitation by Percentage	6.9%	56.7%	36.5%	4.4%	2.4%	0.0%		
BLOOMINGTON								
Total Visitation	715.08	389.5	292.6	7.3	23.8	1.8		
Visitation by Percentage	1.6%	54.5%	40.9%	1.0%	3.3%	0.3%		
CARVER COUNTY								
Total Visitation	582.57	277.8	214.71	79.6	10.5	-		
Visitation by Percentage	1.3%	47.7%	36.9%	13.7%	1.8%	0.0%		
DAKOTA COUNTY								
Total Visitation	1,034.02	665.7	292.4	41.8	34.2	-		
Visitation by Percentage	2.3%	64.4%	28.3%	4.0%	3.3%	0.0%		
MINNEAPOLIS PARK & RECREATION BOARD								
Total Visitation	15,223.86	7,947.5	6,534.6	123.6	582.8	35.3		
Visitation by Percentage	33.2%	52.2%	42.9%	0.8%	3.8%	0.2%		
RAMSEY COUNTY								
Total Visitation	4,291.51	2,302.0	1,841.6	49.3	93.2	5.5		
Visitation by Percentage	9.4%	53.6%	42.9%	1.1%	2.2%	0.1%		
ST. PAUL								
Total Visitation	9,710.47	4,897.6	3,906.0	326.5	532.1	48.4		
Visitation by Percentage	21.2%	50.4%	40.2%	3.4%	5.5%	0.5%		
SCOTT COUNTY / THREE RIVERS								
Total Visitation	618.51	428.0	160.8	19.5	9.2	1.0		
Visitation by Percentage	1.3%	69.2%	26.0%	3.1%	1.5%	0.2%		
THREE RIVERS PARK DISTRICT								
Total Visitation	8,995.10	5,650.0	2,623.6	506.0	187.4	28.1		
Visitation by Percentage	19.6%	62.8%	29.2%	5.6%	2.1%	0.3%		
WASHINGTON COUNTY								
Total Visitation	1,520.69	853.6	484.5	90.4	90.4	1.9		
Visitation by Percentage	3.3%	56.1%	31.9%	5.9%	5.9%	0.1%		
TOTAL VISITATION	45,843.8	25,200.0	17,502.2	1,381.5	1,638.2	122.1		
TOTAL VISITATION by PERCENTAGE	100.0%	55.0%	38.2%	3.0%	3.6%	0.3%		

NOTES:

All visits are listed in units of 1,000.

Local visits are defined as visits to a park by visitors who reside in that park agency's jurisdiction. Local visits for each agency are in bold and are highlighted.

Visitor origin data is from the *Metropolitan Council Regional Parks and Trails Survey 2008*. Percentages were adjusted to disregard "unknown" visitor origin and therefore may differ slightly from the survey report

Metropolitan Parks and Open Space Commission

The Metropolitan Parks and Open Space Commission advises the Metropolitan Council on system-wide policy planning issues regarding the Metropolitan Regional Parks System.

Dean Johnston, Chair

	District A District B	Tony Yarusso Daniel Shlaferman	District E District F
Emily Piper	District C	Carrie Wasley	District G
Vacant	District D	Barbara Schmidt	District H

Acknowledgements

The Metropolitan Regional Parks System is owned and managed by 10 county, city or special park district implementing agencies. Each agency is responsible for conducting the annual counts for their Regional Parks System units. Over 4,200 staff hours across agencies were put into the annual use sample counts for 2012, along with significant amounts of staff training and oversight. Without the help of the implementing agencies, the annual use estimate would not be possible. The agencies and their count supervisors for 2012 are:

Anoka County – Cindy Bornetun

City of Bloomington – Mark Morrison and Karen Ennis

Carver County – Marty Walsh

Dakota County – Doug Gross

Minneapolis Park and Recreation Board – Jennifer Ringold and Ginger Cannon

Ramsey County – Jody Yungers and Gabriela Ortega

City of Saint Paul – Cindy Morrison

Scott County – Patricia Freeman

Three Rivers Park District – Jon Nauman and Thomas Mercier

Washington County – Lori Meyers



390 Robert Street North St Paul, MN 55101-1805

651.602.1000 TTY 651.291.0904 public.info@metc.state.mn.us metrocouncil.org