ANNUAL USE ESTIMATE OF THE METROPOLITAN REGIONAL PARKS SYSTEM FOR 2013

BASED ON A FOUR-YEAR AVERAGE OF VISIT DATA FROM 2010 THROUUGH 2013



The Council's mission is to foster efficient and economic growth for a prosperous metropolitan region

Metropolitan Council Members

Susan Haigh	Chair	Edward Reynoso	District 9
Katie Rodriguez	District 1	Marie McCarthy	District 10
Lona Schreiber	District 2	Sandy Rummel	District 11
Jennifer Munt	District 3	Harry Melander	District 12
Gary Van Eyll	District 4	Richard Kramer	District 13
Steve Elkins	District 5	Jon Commers	District 14
James Brimeyer	District 6	Steven T. Chávez	District 15
Gary L. Cunningham	District 7	Wendy Wulff	District 16
Adam Duininck	District 8		



The Metropolitan Council is the regional planning organization for the seven-county Twin Cities area. The Council operates the regional bus and rail system, collects and treats wastewater, coordinates regional water resources, plans and helps fund regional parks, and administers federal funds that provide housing opportunities for low- and moderate-income individuals and families. The 17-member Council board is appointed by and serves at the pleasure of the governor.

On request, this publication will be made available in alternative formats to people with disabilities. Call Metropolitan Council information at 651-602-1140 or TTY 651-291-0904.

Table of Contents

Introduction	1
Table 1: 2013 Visitation Estimate	5
Table 2: Special event counts for 2013	11
Table 3: Comparison of 2012 and 2013 visitation	26
Table 4: Comparison of 2012 and 2013 park vs. trail visitation	26
Table 5: Most-visited regional parks and trails - 2013	27
Table 6: Urban parks visitation - 2013	27
Table 7: Como visitation – park and zoo/conservatory special recreation feature	27
Table 8: Visitation estimates by agency for operations and maintenance formula purposes	28
Table 9: Regional Parks System units sample counted 2013	29
Table 10: Comparison of estimated visits at the agency level from 2007 to 2013	30
Table 11: Top activities in the Regional Park System - 2013	31
Table 12: Visitor origin by agency - 2013	32
Table 13: Local and non-local visits by agency - 2013	
Acknowledgements	

Introduction

The seven-county Twin Cities metropolitan area boasts a system of regional parks and trails that are nationally renowned for their beauty, size and variety of features. With 52 parks and preserves, more than 300 miles of interconnected trails, and seven special recreation features, the system provides a wealth of opportunities for recreation, exercise, and just plain fun. It also preserves significant green space and wildlife habitat.

The Regional Parks System draws more than 47 million visits every year—more than the Mall of America—and makes communities in the region more vital and

attractive.


The Regional Parks System

The Regional Parks System consists of approximately 55,000 acres and is operated by 10 partner agencies, including cities, counties, and special park districts. The partner agencies work with the Council to protect natural resources and provide outdoor recreation for public enjoyment.

Highlights of the 2013 Report

Each year, the Metropolitan Council produces a report that highlights the estimated number of visits to the Metropolitan Regional Parks System. This report shows estimates for 2013. Visit data is collected within each unit of the system, 98 park and trails overall, and extrapolated to produce an annual estimate. A few highlights are as follows:

- An estimated 47,304,800 visits were made to the Metropolitan Regional Parks System in 2013.
- Annual visits increased 3.2% from 2012 to 2013.
- Since 2004, annual visits have increased 29.9%.



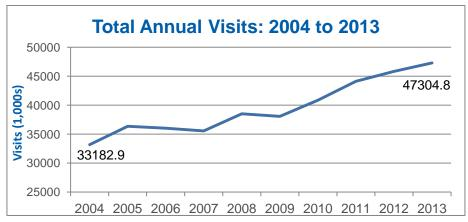
Cedar Lake Farm Regional Park, Scott County

47,304,800

Visits to the Regional Parks System in 2013



Como Regional Park & Special Recreation Feature, Saint Paul





St. Croix Bluffs Regional Park, Washington County

- Overall, 26% of all visits in 2013 were to regional trails and 74% were visits to regional parks, park reserves and special recreation features.
- Although Anoka County Riverfront, Minneapolis Chain of Lakes, and Mississippi Gorge are regional parks, the majority of visits to these parks are for trail use. If the trail visits to these regional parks were included in the trail totals, almost 40% of all 2013 visits were to regional trails.
- Approximately 54% of all estimated visits occurred in regional parks and trails in Minneapolis and Saint Paul.
- The share of visits to Minneapolis and Saint Paul parks and trails in the regional system has decreased over time (a decline of approximately 12% since 2000). The decrease is likely due to the addition of park and trail facilities and population growth occurring outside these two cities.
- Park visits increased most significantly in Scott County's regional parks and trails, wherein visits increased 23.8% from the year prior. This is likely due to the opening of Spring Lake Park in 2013.
- The city of Saint Paul saw the most significant decline in visits to its regional parks and trails from the preceding year (a drop of 2.6%).
- In 2013, the Minneapolis Chain of Lakes Regional Park was the most frequently visited Regional Park, with over 5 million visits. The table below illustrates the five most-visited regional parks, trails, and special recreation features in 2013.



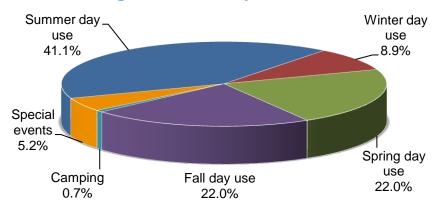
Battle Creek Regional Park, Ramsey County

The Top-Five Most Frequently Visited Parks in Regional Parks System.

2013 Visits
5,094,400
4,476,100
2,568,300
2,012,400
1,613,600

• Not surprisingly, the most popular time to visit regional parks is during the summer months (41%).

2013 Distribution of Regional Parks System Visits



According to the Metropolitan Council Regional Parks and Trails Survey 2008, 55% of all visits to
regional parks and trails are considered "local" visits. A local visit is defined as a visit to a park or
trail by a person who lives within the jurisdiction of the park agency that owns or operates that park
or trail. Conversely, 45% of all visits to regional parks and trails are "non-local" visits, which
demonstrate that the system serves a regional audience.



Baylor Regional
Park. Carver County

How the Annual Use Estimate is Calculated

Use estimates are reported in "visits." One person entering the park represents one visit. Therefore, if a person visits a particular park once each week for a year, that represents 52 visits to that park.

The annual use estimate is based on the average of four years (2009 – 2012) of summer counts of bikers, pedestrians, horse-riders, boats, vehicles, and charter buses that enter the park through recognized park entrances. People in vehicles and buses are not counted individually. To determine the number of people entering in vehicles or buses, a person-per-vehicle average is multiplied by the number of vehicles or buses in each sample count. The person-per-vehicle averages come from the Metropolitan Council Regional Parks and Trails Survey 2008.

Counts are taken in two-hour samples between Memorial Day and Labor Day. Two-hour samples begin at 8 a.m., 10 a.m., 12 p.m., 2 p.m., 4 p.m. and 6 p.m. The entrances and times are randomly chosen, with the samples split evenly between weekdays and weekends. To accurately estimate summer use, at least 25 samples on weekends and 25 samples on weekdays in each park and trail are necessary, but it is cost-prohibitive to do 50 samples per park and trail every year. Therefore, the samples for the current year and the three previous years are combined to determine the annual use for each park and trail. For each year, at least 16 samples are drawn for each park and trail. The four-year approach results in a



Lebanon Hills Regional Park, Dakota County

minimum of 32 samples on weekends and 32 samples on weekdays, which meets the statistical requirements for estimated visits.



Theordore Wirth Regional Park Minneapolis Park and Recreation Board

The four-year approach reduces the effect of extreme weather or other anomalies on each park's estimated visitation. It reduces the effects of a temporary closure of a popular facility and from road construction to the facility. The four-year average also somewhat underestimates increased visitation associated with a major new facility such as a swim pond or play structure. By the fourth year of the facility's existence, its visitation is fully represented in the data. The annual estimate makes no attempt to correct for overestimates for temporary closures or underestimates for facility additions. All agencies in the regional system are adding desirable facilities and experiencing temporary closures of facilities that are being redeveloped. Therefore, it is believed that the four-year average has negligible effects when comparing visitation across agencies.

Summer visitation is calculated by taking the total number of people entering the park during each sample and multiplying it by the number of entrances and time slots that sample represents. Winter, spring and fall seasonal visitation estimates are then calculated from the summer visitation using seasonal multiplier data derived from the Metropolitan Council Regional Parks and Trails Survey 2008.

Camping visits are also added to the annual estimate. A camping visit is defined as a camper in the park for any part of a day, so a family of four who camped one night would be counted as eight total visits. Special events are also added to the annual use estimate when the attendance was greater than 300 people and the event did not take place during the sample counts. If sample counts occurred during a special event, counts were not included in the estimate. Camping and special event data are not averaged across four years since the implementing agencies have records reflecting those types of visits on an annual basis.

The Regional Parks System Annual Use Estimate has been calculated since 1995



Silverwood Special Recreation Feature, Three Rivers Park District

Table 1: 2013 Visitation Estimate

	Summer	Wii	nter	Sprin	g/Fall	Oth	ner ¹		
Agency/Park	visits (1,000's)	use multiplier	visits (1,000's)	use multiplier	visits (1,000's)	Camping (1,000's)	Special Events (1,000's)	Total Visits (1,000's)	O & M ² Grant Adjustments
ANOKA COUNTY:									
Anoka Co. Riverfront RP 3	89.8	0.245	22.0	1.054	94.6	0.0	0.0	206.4	
Bunker Hills RP	169.0	0.178	30.1	0.957	161.8	43.7	208.2	612.7	
Bunker Hills-Chain of Lakes RT 4	32.8	0.306	10.0	1.317	43.2	0.0	0.0	86.1	
Central Anoka RT	25.4	0.306	7.8	1.317	33.4	0.0	0.0	66.6	
Coon Creek RT ⁴	47.0	0.306	14.4	1.317	61.9	0.0	0.0	123.4	
Coon Rapids Dam RP	203.1	0.178	36.1	0.957	194.3	0.0	15.7	449.3	
East Anoka County RT 4	31.0	0.306	9.5	1.317	40.9	0.0	0.0	81.4	
Lake George RP	96.6	0.178	17.2	0.957	92.4	0.0	5.3	211.5	
Martin-Island-Linwood Lakes RP	55.0	0.178	9.8	0.957	52.6	0.0	6.5	124.0	
Mississippi River RT	44.4	0.306	13.6	1.317	58.4	0.0	0.0	116.3	
Mississippi West RP 5	92.1	0.178	16.4	0.957	88.2	0.0	0.0	196.7	
Rice Creek Chain of Lakes PR	132.9	0.178	23.7	0.957	127.2	24.2	43.2	351.1	
Rice Creek North RT	47.2	0.306	14.4	1.317	62.2	0.0	0.0	123.9	
Rice Creek West RT	114.2	0.306	34.9	1.317	150.4	0.0	1.2	300.8	
Rum River RT ⁴	23.0	0.306	7.1	1.317	30.3	0.0	0.0	60.4	
Rum River Central RP	31.7	0.178	5.6	0.957	30.3	0.0	0.0	67.7	
RP/PR/SRF subtotals	870.2 365.1		160.9 111.7		841.4 480.8	67.9 0.0	278.9 1.2	2,219.3 958.9	
RT subtotals	303.1		111.7		400.0	0.0	1.2	930.9	
Subtotal:	1,235.3		272.6		1,322.3	67.9	280.1	3,178.2	3,178.225
		Wii	nter	Sprin	g/Fall	Oth	ner ¹		
				•		Compine	Special Events	Total Visits	O & M ² Grant
Agency/Park	visits (1,000's)	use multiplier	visits (1,000's)	use multiplier	visits (1,000's)	(1,000's)	(1,000's)	(1,000's)	Adjustments
BLOOMINGTON:									-
Bush and Normandale Lakes RP	319.8	0.178	56.9	0.957	306.1	0.0	59.4	742.2	
	240.0		56.9		306.1	0.0	50.4	740.0	742.180
Sudioiai:	319.8		90.9		300.1	0.0	59.4	742.2	
Subtotal:	319.8	VA/:-		Contin		0.0	59.4	742.2	
Subtotal:	Summer	Wii	nter	Sprin	g/Fall	Oth		742.2	
	Summer		nter		g/Fall	Oth Camping	ner ¹ Special Events	Total Visits	O & M ² Grant
Agency/Park					g/Fall	Oth	ner ¹		
Agency/Park CARVER COUNTY:	Summer visits (1,000's)	use multiplier	visits (1,000's)	use multiplier	g/Fall visits (1,000's)	Oth Camping (1,000's)	Special Events (1,000's)	Total Visits (1,000's)	O & M ² Grant
Agency/Park CARVER COUNTY: Baylor RP	Summer visits (1,000's)	use multiplier	visits (1,000's)	use multiplier	g/Fall visits (1,000's)	Oth Camping (1,000's)	Special Events (1,000's)	Total Visits (1,000's)	O & M ² Grant
Agency/Park CARVER COUNTY: Baylor RP Dakota Rail RT ⁴	Summer visits (1,000's) 28.4 46.4	use multiplier 0.178 0.000	visits (1,000's) 5.1 0.0	use multiplier 0.957 1.317	g/Fall visits (1,000's) 27.2 61.2	Oth Camping (1,000's) 19.5 0.0	Special Events (1,000's) 13.6 0.0	Total Visits (1,000's) 93.7 107.6	O & M ² Grant
Agency/Park CARVER COUNTY: Baylor RP Dakota Rail RT ⁴ Lake Minnewashta RP	Summer visits (1,000's) 28.4 46.4 73.7	0.178 0.000 0.178	visits (1,000's) 5.1 0.0 13.1	0.957 1.317 0.957	g/Fall visits (1,000's) 27.2 61.2 70.5	Oth Camping (1,000's) 19.5 0.0 0.0	Special Events (1,000's) 13.6 0.0 7.4	Total Visits (1,000's) 93.7 107.6 164.8	O & M ² Grant
Agency/Park CARVER COUNTY: Baylor RP Dakota Rail RT ⁴ Lake Minnewashta RP Lake Waconia RP	Summer visits (1,000's) 28.4 46.4 73.7 48.2	0.178 0.000 0.178 0.000 0.178 0.178	visits (1,000's) 5.1 0.0 13.1 8.6	0.957 1.317 0.957 0.957	g/Fall visits (1,000's) 27.2 61.2 70.5 46.1	Oth Camping (1,000's) 19.5 0.0 0.0	Special Events (1,000's) 13.6 0.0 7.4 14.3	Total Visits (1,000's) 93.7 107.6 164.8 117.2	O & M ² Grant
Agency/Park CARVER COUNTY: Baylor RP Dakota Rail RT ⁴ Lake Minnewashta RP Lake Waconia RP Minnesota River Bluffs RT ⁵	Summer visits (1,000's) 28.4 46.4 73.7 48.2 56.7	0.178 0.000 0.178	visits (1,000's) 5.1 0.0 13.1 8.6 0.0	0.957 1.317 0.957	g/Fall visits (1,000's) 27.2 61.2 70.5 46.1 74.7	Oth Camping (1,000's) 19.5 0.0 0.0 0.0	Special Events (1,000's) 13.6 0.0 7.4 14.3 0.0	Total Visits (1,000's) 93.7 107.6 164.8 117.2 131.4	O & M ² Grant
Agency/Park CARVER COUNTY: Baylor RP Dakota Rail RT ⁴ Lake Minnewashta RP Lake Waconia RP Minnesota River Bluffs RT ⁵ RP/PR/SRF subtotals	Summer visits (1,000's) 28.4 46.4 73.7 48.2 56.7 150.3	0.178 0.000 0.178 0.000 0.178 0.178	visits (1,000's) 5.1 0.0 13.1 8.6 0.0 26.8	0.957 1.317 0.957 0.957	g/Fall visits (1,000's) 27.2 61.2 70.5 46.1 74.7 143.8	Oth Camping (1,000's) 19.5 0.0 0.0 0.0 19.5	Special Events (1,000's) 13.6 0.0 7.4 14.3 0.0 35.3	Total Visits (1,000's) 93.7 107.6 164.8 117.2 131.4 375.7	O & M ² Grant
Agency/Park CARVER COUNTY: Baylor RP Dakota Rail RT ⁴ Lake Minnewashta RP Lake Waconia RP Minnesota River Bluffs RT ⁵ RP/PR/SRF subtotals RT subtotals	Visits (1,000's) 28.4 46.4 73.7 48.2 56.7 150.3 103.2	0.178 0.000 0.178 0.000 0.178 0.178	visits (1,000's) 5.1 0.0 13.1 8.6 0.0 26.8 0.0	0.957 1.317 0.957 0.957	g/Fall visits (1,000's) 27.2 61.2 70.5 46.1 74.7 143.8 135.9	Oth Camping (1,000's) 19.5 0.0 0.0 0.0 19.5 0.0	Special Events (1,000's) 13.6 0.0 7.4 14.3 0.0 35.3 0.0	Total Visits (1,000's) 93.7 107.6 164.8 117.2 131.4 375.7 239.0	O & M ² Grant Adjustments
Agency/Park CARVER COUNTY: Baylor RP Dakota Rail RT ⁴ Lake Minnewashta RP Lake Waconia RP Minnesota River Bluffs RT ⁵ RP/PR/SRF subtotals RT subtotals Subtotal:	Summer visits (1,000's) 28.4 46.4 73.7 48.2 56.7 150.3	0.178 0.000 0.178 0.000 0.178 0.178	visits (1,000's) 5.1 0.0 13.1 8.6 0.0 26.8	0.957 1.317 0.957 0.957	g/Fall visits (1,000's) 27.2 61.2 70.5 46.1 74.7 143.8	Oth Camping (1,000's) 19.5 0.0 0.0 0.0 19.5	Special Events (1,000's) 13.6 0.0 7.4 14.3 0.0 35.3	Total Visits (1,000's) 93.7 107.6 164.8 117.2 131.4 375.7	O & M ² Grant Adjustments
Agency/Park CARVER COUNTY: Baylor RP Dakota Rail RT ⁴ Lake Minnewashta RP Lake Waconia RP Minnesota River Bluffs RT ⁵ RP/PR/SRF subtotals RT subtotals Subtotal: Notes:	Summer visits (1,000's) 28.4 46.4 73.7 48.2 56.7 150.3 103.2 253.5	0.178 0.000 0.178 0.178 0.178 0.000	visits (1,000's) 5.1 0.0 13.1 8.6 0.0 26.8	0.957 1.317 0.957 0.957 1.317	g/Fall visits (1,000's) 27.2 61.2 70.5 46.1 74.7 143.8 135.9	Oth Camping (1,000's) 19.5 0.0 0.0 0.0 19.5 0.0	Special Events (1,000's) 13.6 0.0 7.4 14.3 0.0 35.3 0.0	Total Visits (1,000's) 93.7 107.6 164.8 117.2 131.4 375.7 239.0	O & M ² Grant
Agency/Park CARVER COUNTY: Baylor RP Dakota Rail RT ⁴ Lake Minnewashta RP Lake Waconia RP Minnesota River Bluffs RT ⁵ RP/PR/SRF subtotals RT subtotals Subtotal: Notes: All visits are listed in units of 1,000 (for example	Summer visits (1,000's) 28.4 46.4 473.7 48.2 56.7 150.3 103.2 253.5 , "50.5" is equivalent to 5	use multiplier 0.178 0.000 0.178 0.178 0.000	visits (1,000's) 5.1 0.0 13.1 8.6 0.0 26.8 0.0 26.8	0.957 1.317 0.957 0.957 1.317	g/Fall visits (1,000's) 27.2 61.2 70.5 46.1 74.7 143.8 135.9	Oth Camping (1,000's) 19.5 0.0 0.0 0.0 19.5 0.0	Special Events (1,000's) 13.6 0.0 7.4 14.3 0.0 35.3 0.0	Total Visits (1,000's) 93.7 107.6 164.8 117.2 131.4 375.7 239.0	O & M ² Grant Adjustments
Agency/Park CARVER COUNTY: Baylor RP Dakota Rail RT ⁴ Lake Minnewashta RP Lake Waconia RP Minnesota River Bluffs RT ⁵ RP/PR/SRF subtotals RT subtotals Subtotal: Notes: Notes: RI visits are listed in units of 1,000 (for example RP = Regional Park; PR = Park Reserve; RT = Reg Camping is in "visitor-days," where each visit is one	Visits (1,000's) 28.4 46.4 73.7 48.2 56.7 150.3 103.2 253.5 , "50.5" is equivalent to 5 ional Trail; SRF = Special	0.178 0.000 0.178 0.178 0.178 0.000	visits (1,000's) 5.1 0.0 13.1 8.6 0.0 26.8 0.0 26.8	0.957 1.317 0.957 0.957 1.317	g/Fall visits (1,000's) 27.2 61.2 70.5 46.1 74.7 143.8 135.9 279.7	Oth Camping (1,000's) 19.5 0.0 0.0 0.0 19.5 0.0	Special Events (1,000's) 13.6 0.0 7.4 14.3 0.0 35.3 0.0	Total Visits (1,000's) 93.7 107.6 164.8 117.2 131.4 375.7 239.0 614.7	O & M ² Grant Adjustments
Agency/Park CARVER COUNTY: Baylor RP Dakota Rail RT ⁴ Lake Minnewashta RP Lake Waconia RP Minnesota River Bluffs RT ⁵ RP/PR/SRF subtotals RT subtotals Subtotal: Notes: All visits are listed in units of 1,000 (for example RP = Regional Park; PR = Park Reserve; RT = Reg Camping is in "visitor-days," where each visit is one events and situations are detailed in Table 2.	Visits (1,000's) 28.4 46.4 73.7 48.2 56.7 150.3 103.2 253.5 , "50.5" is equivalent to 5 ional Trail; SRF = Special	0.178 0.000 0.178 0.178 0.178 0.000	visits (1,000's) 5.1 0.0 13.1 8.6 0.0 26.8 0.0 26.8	0.957 1.317 0.957 0.957 1.317	g/Fall visits (1,000's) 27.2 61.2 70.5 46.1 74.7 143.8 135.9 279.7	Oth Camping (1,000's) 19.5 0.0 0.0 0.0 19.5 0.0	Special Events (1,000's) 13.6 0.0 7.4 14.3 0.0 35.3 0.0	Total Visits (1,000's) 93.7 107.6 164.8 117.2 131.4 375.7 239.0 614.7	O & M ² Grant Adjustments
Agency/Park CARVER COUNTY: Baylor RP Dakota Rail RT ⁴ Lake Minnewashta RP Lake Waconia RP Minnesota River Bluffs RT ⁵ RP/PR/SRF subtotals RT subtotals Subtotal: Notes: All visits are listed in units of 1,000 (for example RP = Regional Park; PR = Park Reserve; RT = Reg ¹ Camping is in "visitor-days," where each visit is one events and situations are detailed in Table 2. ² O & M = Operations and Maintenance	Visits (1,000's) 28.4 46.4 73.7 48.2 56.7 150.3 103.2 253.5 , "50.5" is equivalent to 5 ional Trail; SRF = Special leperson in the park for one	use multiplier 0.178 0.000 0.178 0.178 0.000 0.500 visits). Subtraction Feature et day. A family of formatter than the control of the contr	visits (1,000's) 5.1 0.0 13.1 8.6 0.0 26.8 0.0 26.8 cotals are rounded	use multiplier 0.957 1.317 0.957 0.957 1.317	g/Fall visits (1,000's) 27.2 61.2 70.5 46.1 74.7 143.8 135.9 279.7	Oth Camping (1,000's) 19.5 0.0 0.0 0.0 19.5 0.0	Special Events (1,000's) 13.6 0.0 7.4 14.3 0.0 35.3 0.0	Total Visits (1,000's) 93.7 107.6 164.8 117.2 131.4 375.7 239.0 614.7	O & M ² Grant Adjustments
Agency/Park CARVER COUNTY: Baylor RP Dakota Rail RT ⁴ Lake Minnewashta RP Lake Waconia RP Minnesota River Bluffs RT ⁵ RP/PR/SRF subtotals RT subtotals Subtotal: Notes: All visits are listed in units of 1,000 (for example RP = Regional Park; PR = Park Reserve; RT = Reg ¹ Camping is in "visitor-days," where each visit is one events and situations are detailed in Table 2. ² O & M = Operations and Maintenance ³ In this park the majority of users are trail users. The	Visits (1,000's) 28.4 46.4 73.7 48.2 56.7 150.3 103.2 253.5 , "50.5" is equivalent to 5 ional Trail; SRF = Special leperson in the park for one	use multiplier 0.178 0.000 0.178 0.178 0.000 0.500 visits). Subtraction Feature et day. A family of formatter than the control of the contr	visits (1,000's) 5.1 0.0 13.1 8.6 0.0 26.8 0.0 26.8 cotals are rounded	use multiplier 0.957 1.317 0.957 0.957 1.317	g/Fall visits (1,000's) 27.2 61.2 70.5 46.1 74.7 143.8 135.9 279.7	Oth Camping (1,000's) 19.5 0.0 0.0 0.0 19.5 0.0	Special Events (1,000's) 13.6 0.0 7.4 14.3 0.0 35.3 0.0	Total Visits (1,000's) 93.7 107.6 164.8 117.2 131.4 375.7 239.0 614.7	O & M ² Grant Adjustments
Agency/Park CARVER COUNTY: Baylor RP Dakota Rail RT ⁴ Lake Minnewashta RP Lake Waconia RP Minnesota River Bluffs RT ⁵ RP/PR/SRF subtotals RT subtotals Subtotal: Notes: All visits are listed in units of 1,000 (for example RP = Regional Park; PR = Park Reserve; RT = Reg ¹ Camping is in "visitor-days," where each visit is one events and situations are detailed in Table 2. O & M = Operations and Maintenance	Visits (1,000's) 28.4 46.4 73.7 48.2 56.7 150.3 103.2 253.5 , "50.5" is equivalent to 5 ional Trail; SRF = Special leperson in the park for one	use multiplier 0.178 0.000 0.178 0.178 0.000 0.500 visits). Subtraction Feature et day. A family of formatter than the control of the contr	visits (1,000's) 5.1 0.0 13.1 8.6 0.0 26.8 0.0 26.8 cotals are rounded	use multiplier 0.957 1.317 0.957 0.957 1.317	g/Fall visits (1,000's) 27.2 61.2 70.5 46.1 74.7 143.8 135.9 279.7	Oth Camping (1,000's) 19.5 0.0 0.0 0.0 19.5 0.0	Special Events (1,000's) 13.6 0.0 7.4 14.3 0.0 35.3 0.0	Total Visits (1,000's) 93.7 107.6 164.8 117.2 131.4 375.7 239.0 614.7	O & M ² Grant Adjustments

Table 1: 2013 Visitation Estimate

Agency/Park visits (1,000's) use multiplier visits (1,000's) use multiplier visits (1,000's) visits (1,000's)		Summer	Wii	nter	Sprin	g/Fall	Otl	ner ¹		
Big River RT		visits (1,000's)	use multiplier	visits (1,000's)	use multiplier	visits (1,000's)				O & M ² Grant Adjustments
Lake Pylkesby RP										
Lebanon Hills RP										
Mississip Rayme PR	, ,									
Mississippl River RT 26.9 0.306 8.2 1.317 35.4 0.0 0.4 70.9										
North Urban RT										
Spring Lake PR										
RPFRSF subtotals 823.6										
Summer Winter Spring/Fall O.0 0.4 223.7		41.9	0.178	7.5	0.957	40.1	0.0	44.1	133.5	
Subtotal: 408.7 83.7 421.8 52.6 71.2 1.038.0 1.038	RP/PR/SRF subtotals	323.6				309.7	52.6	70.8		
Summer Winter Spring/Fall Other¹	RT subtotals	85.1		26.0		112.1	0.0	0.4	223.7	
Agency/Park Agenc	Subtotal:	408.7		83.7		421.8	52.6	71.2	1,038.0	1,037.99
Agency/Park visits (1,000's) use multiplier visits (1,000's) (1,00		Summer	Wii	nter	Sprin	g/Fall	Otl	ner ¹		
MPLS_PARK & RECREATION BOARD:	Agency/Park	visits (1,000's)	use multiplier	visits (1,000's)	use multiplier	visits (1,000's)				O & M ² Grant Adjustments
Cedar Lake RT 168.8 0.306 51.6 1.317 222.3 0.0 0.4 443.1 Central Mississippi Riverfront RP 842.3 0.178 149.9 0.957 806.1 0.0 214.0 2.012.4 Columbia Parkway RT 33.6 0.306 10.3 1.317 44.3 0.0 0.0 0.0 88.2 Kenilworth RT 225.0 0.306 68.9 1.317 296.4 0.0 0.0 590.3 Luce Line RT 56.2 0.306 17.2 1.317 74.0 0.0 0.0 147.3 Minneapolis Chain-of-Lakes RP 3 2,151.1 0.245 527.0 1.054 2,267.3 0.0 149.1 5,094.4 Minneapolis Chain-of-Lakes RP 3 2,151.1 0.245 527.0 1.054 2,267.3 0.0 149.1 5,094.4 Minneapolis Chain-of-Lakes RP 3 2,151.1 0.245 527.0 1.054 2,267.3 0.0 149.1 5,094.6 Minneapolis Chain-of-Lakes RP 3 2,151.1	<u> </u>								, ,	-
Central Mississippi Riverfront RP 842.3 0.178 149.9 0.957 806.1 0.0 214.0 2,012.4 Columbia Parkway RT 33.6 0.306 10.3 1.317 44.3 0.0 0.0 88.2 Kenliworth RT 225.0 0.306 68.9 1.317 296.4 0.0 0.0 590.3 Luce Line RT 56.2 0.306 17.2 1.317 74.0 0.0 0.0 147.3 Minneapolis Chain-of-Lakes RP 3 2,151.1 0.245 552.0 1.054 2,267.3 0.0 149.1 5,994.4 Minneaba Parkway RT 555.4 0.306 170.0 1.317 731.5 0.0 19.1 5,994.4 Minneaba RP 691.8 0.178 123.1 0.957 662.1 0.0 27.5 1,504.5 Mississipi Gorge RP 466.3 0.306 142.7 1.317 614.1 0.0 27.6 1,250.6 North Mississipi RP 10.30 0.178 117.6 0.957		168.8	0.306	51.6	1 317	222.3	0.0	0.4	443.1	
Columbia Parkway RT										
Kenilworth RT 225.0 0.306 68.9 1.317 296.4 0.0 0.0 590.3 Luce Line RT 56.2 0.306 17.2 1.317 74.0 0.0 0.0 147.3 Minneapolis Chain-of-Lakes RP³ 2,151.1 0.245 527.0 1.054 2,267.3 0.0 149.1 5,094.4 Minneapolis Chain-of-Lakes RP³ 2,151.1 0.245 527.0 1.054 2,267.3 0.0 149.1 5,094.4 Minneapolis Chain-of-Lakes RP³ 2,151.1 0.245 527.0 1.054 2,267.3 0.0 149.1 5,094.4 Minneapolis Chain-of-Lakes RP³ 2,0306 170.0 1.317 731.5 0.0 0.99 1,466.8 Minnehaba RP 691.8 0.178 123.1 0.957 662.1 0.0 27.5 1,504.5 Mississippi Gorge RP 466.3 0.306 42.7 1.317 614.1 0.0 27.6 1,250.6 North Mississippi RP 110.8 0.178 117.6 <										
Luce Line RT 56.2 0.306 17.2 1.317 74.0 0.0 0.0 147.3 Minneapolis Chain-of-Lakes RP 3 2,151.1 0.245 527.0 1.054 2,267.3 0.0 149.1 5,094.4 Minnehaha PR 555.4 0.306 170.0 1.317 731.5 0.0 9.9 1,466.8 Minnehaha RP 691.8 0.178 123.1 0.957 662.1 0.0 27.5 1,504.5 Mississippi Gorge RP 466.3 0.306 142.7 1.317 614.1 0.0 27.6 1,250.6 Northeast Diagonal RT 72.9 0.306 22.3 1.317 96.1 0.0 0.0 191.3 Nokomis-Hlawatha RP 660.9 0.178 117.6 0.957 632.5 0.0 47.7 1,456.8 North Mississippi RP 110.8 0.178 19.7 0.957 106.0 0.0 3.0 239.5 Ridgeway Parkway RT 7.5 0.306 23 1.317 9.8<	•									
Minneapolis Chain-of-Lakes RP 3 2,151.1 0.245 527.0 1.054 2,267.3 0.0 149.1 5,094.4 Minnehaha Parkway RT 555.4 0.306 170.0 1.317 731.5 0.0 9.9 1,466.8 Minnehaha RP 691.8 0.178 123.1 0.957 662.1 0.0 27.5 1,504.5 Mississippi Gorge RP 466.3 0.306 142.7 1.317 614.1 0.0 27.6 1,250.6 Northeast Diagonal RT 72.9 0.306 22.3 1.317 96.1 0.0 0.0 191.3 Nokomis-Hiawatha RP 660.9 0.178 117.6 0.957 632.5 0.0 47.7 1,458.8 North Mississippi RP 110.8 0.178 19.7 0.957 106.0 0.0 3.0 239.5 Ridgeway Parkway RT 7.5 0.306 2.3 1.317 9.8 0.0 0.0 19.6 St. Anthony Parkway RT 83.0 0.306 25.4 1.317										
Minnehaha Parkway RT 555.4 0.306 170.0 1.317 731.5 0.0 9.9 1,466.8 Minnehaha RP 691.8 0.178 123.1 0.957 662.1 0.0 27.5 1,504.5 Mississippi Gorge RP 466.3 0.306 142.7 1.317 614.1 0.0 27.6 1,250.6 Northeast Diagonal RT 72.9 0.306 22.3 1.317 96.1 0.0 0.0 191.3 Nokomis-Hiawatha RP 660.9 0.178 117.6 0.957 632.5 0.0 47.7 1,458.8 North Mississippi RP 110.8 0.178 19.7 0.957 106.0 0.0 3.0 239.5 Ridgeway Parkway RT 7.5 0.306 2.3 1.317 9.8 0.0 0.0 19.6 St. Anthony Parkway RT 83.0 0.306 25.4 1.317 109.3 0.0 0.0 217.6 Shingle Creek RT 50.8 0.306 15.6 1.317 16.9 0.0 0.0 133.3 Theodore Wirth RP 206.3 0.178<								+		
Minnehaha RP 691.8 0.178 123.1 0.957 662.1 0.0 27.5 1,504.5 Mississippi Gorge RP 466.3 0.306 142.7 1.317 614.1 0.0 27.6 1,250.6 Northeast Diagonal RT 72.9 0.306 22.3 1.317 96.1 0.0 0.0 191.3 Nokomis-Hiawatha RP 660.9 0.178 117.6 0.957 632.5 0.0 47.7 1,458.8 North Mississippi RP 110.8 0.178 119.7 0.957 106.0 0.0 3.0 239.5 Ridgeway Parkway RT 7.5 0.306 2.3 1.317 9.8 0.0 0.0 19.6 St. Anthony Parkway RT 83.0 0.306 25.4 1.317 109.3 0.0 0.0 217.6 Shingle Creek RT 50.8 0.306 15.6 1.317 66.9 0.0 0.0 133.3 Theodore Wirth RP 206.3 0.178 36.7 0.957 197.4										
Mississippi Gorge RP 466.3 0.306 142.7 1.317 614.1 0.0 27.6 1,250.6 Northeast Diagonal RT 72.9 0.306 22.3 1.317 96.1 0.0 0.0 191.3 Nokomis-Hiawatha RP 660.9 0.178 117.6 0.957 632.5 0.0 47.7 1,458.8 North Mississippi RP 110.8 0.178 19.7 0.957 106.0 0.0 3.0 239.5 Ridgeway Parkway RT 7.5 0.306 2.3 1.317 9.8 0.0 0.0 19.6 St. Anthony Parkway RT 83.0 0.306 25.4 1.317 109.3 0.0 0.0 217.6 Shingle Creek RT 50.8 0.306 15.6 1.317 66.9 0.0 0.0 133.3 Theodore Wirth RP 206.3 0.178 36.7 0.957 197.4 0.0 19.4 459.8 Victory (Wirth) Memorial Parkway RT 249.5 0.306 76.3 1.317 328.6 0.0 46 659.0 RP/PR/SRF subtotals 5,129.6										
Northeast Diagonal RT 72.9 0.306 22.3 1.317 96.1 0.0 0.0 191.3 Nokomis-Hiawatha RP 660.9 0.178 117.6 0.957 632.5 0.0 47.7 1,458.8 North Mississippi RP 110.8 0.178 19.7 0.957 106.0 0.0 3.0 239.5 Ridgeway Parkway RT 7.5 0.306 2.3 1.317 9.8 0.0 0.0 19.6 St. Anthony Parkway RT 83.0 0.306 25.4 1.317 109.3 0.0 0.0 217.6 Shingle Creek RT 50.8 0.306 15.6 1.317 66.9 0.0 0.0 133.3 Theodore Wirth RP 206.3 0.178 36.7 0.957 197.4 0.0 19.4 459.8 Victory (Wirth) Memorial Parkway RT 249.5 0.306 76.3 1.317 328.6 0.0 4.6 659.0 RP/PR/SRF subtotals 5,129.6 1,116.9 5,285.5 0.0 488.1 12,020.1 RT subtotals 6,632.3 1,576.7 7,264.6 0.0 503.0 15,976.6 15,97										
Nokomis-Hiawatha RP 660.9 0.178 117.6 0.957 632.5 0.0 47.7 1,458.8 North Mississippi RP 110.8 0.178 19.7 0.957 106.0 0.0 3.0 239.5 Ridgeway Parkway RT 7.5 0.306 2.3 1.317 9.8 0.0 0.0 19.6 St. Anthony Parkway RT 83.0 0.306 25.4 1.317 109.3 0.0 0.0 217.6 Shingle Creek RT 50.8 0.306 15.6 1.317 66.9 0.0 0.0 133.3 Theodore Wirth RP 206.3 0.178 36.7 0.957 197.4 0.0 19.4 459.8 Victory (Wirth) Memorial Parkway RT 249.5 0.306 76.3 1.317 328.6 0.0 4.6 659.0 RP/PR/SRF subtotals 5,129.6 1,116.9 5,285.5 0.0 488.1 12,020.1 RT subtotals 6,632.3 1,576.7 7,264.6 0.0 503.0 15,976.6										
North Mississippi RP 110.8 0.178 19.7 0.957 106.0 0.0 3.0 239.5 Ridgeway Parkway RT 7.5 0.306 2.3 1.317 9.8 0.0 0.0 19.6 St. Anthony Parkway RT 83.0 0.306 25.4 1.317 109.3 0.0 0.0 217.6 Shingle Creek RT 50.8 0.306 15.6 1.317 66.9 0.0 0.0 133.3 Theodore Wirth RP 206.3 0.178 36.7 0.957 197.4 0.0 19.4 459.8 Victory (Wirth) Memorial Parkway RT 249.5 0.306 76.3 1.317 328.6 0.0 4.6 659.0 RP/PR/SRF subtoals 5,129.6 1,116.9 5,285.5 0.0 488.1 12,020.1 RT subtoals 1,502.7 459.8 1,979.1 0.0 14.9 3,956.5 Subtoal: 6,632.3 1,576.7 7,264.6 0.0 503.0 15,976.6 15,978 Notes:	Nokomis-Hiawatha RP						0.0	47.7	1.458.8	
Ridgeway Parkway RT 7.5 0.306 2.3 1.317 9.8 0.0 0.0 19.6 St. Anthony Parkway RT 83.0 0.306 25.4 1.317 109.3 0.0 0.0 217.6 Shingle Creek RT 50.8 0.306 15.6 1.317 66.9 0.0 0.0 133.3 Theodore Wirth RP 206.3 0.178 36.7 0.957 197.4 0.0 19.4 459.8 Victory (Wirth) Memorial Parkway RT 249.5 0.306 76.3 1.317 328.6 0.0 4.6 659.0 RP/PR/SRF subtotals 5,129.6 1,116.9 5,285.5 0.0 488.1 12,020.1 RT subtotals 1,502.7 459.8 1,979.1 0.0 14.9 3,956.5 Subtotal: 6,632.3 1,576.7 7,264.6 0.0 503.0 15,976.6 15,97 Notes:									,	
St. Anthony Parkway RT 83.0 0.306 25.4 1.317 109.3 0.0 0.0 217.6 Shingle Creek RT 50.8 0.306 15.6 1.317 66.9 0.0 0.0 133.3 Theodore Wirth RP 206.3 0.178 36.7 0.957 197.4 0.0 19.4 459.8 Victory (Wirth) Memorial Parkway RT 249.5 0.306 76.3 1.317 328.6 0.0 4.6 659.0 RP/PR/SRF subtotals 5,129.6 1,116.9 5,285.5 0.0 488.1 12,020.1 RT subtotals 1,502.7 459.8 1,979.1 0.0 14.9 3,956.5 Subtotal: 6,632.3 1,576.7 7,264.6 0.0 503.0 15,976.6 15,97 Notes: 10.0 15,976.6 15,97 15,9										
Shingle Creek RT 50.8 0.306 15.6 1.317 66.9 0.0 0.0 133.3 Theodore Wirth RP 206.3 0.178 36.7 0.957 197.4 0.0 19.4 459.8 Victory (Wirth) Memorial Parkway RT 249.5 0.306 76.3 1.317 328.6 0.0 4.6 659.0 RP/PR/SRF subtotals 5,129.6 1,116.9 5,285.5 0.0 488.1 12,020.1 RT subtotals 1,502.7 459.8 1,979.1 0.0 14.9 3,956.5 Subtotal: 6,632.3 1,576.7 7,264.6 0.0 503.0 15,976.6 15,97 Notes: 10.0 <			0.306	25.4	1.317		0.0	0.0	217.6	
Theodore Wirth RP 206.3 0.178 36.7 0.957 197.4 0.0 19.4 459.8 Victory (Wirth) Memorial Parkway RT 249.5 0.306 76.3 1.317 328.6 0.0 4.6 659.0 RP/PR/SRF subtotals 5,129.6 1,116.9 5,285.5 0.0 488.1 12,020.1 RT subtotals 1,502.7 459.8 1,979.1 0.0 14.9 3,956.5 Subtotal: 6,632.3 1,576.7 7,264.6 0.0 503.0 15,976.6 15,976.6 Notes: 1,502.7 1,576.7 7,264.6 0.0 503.0 15,976.6 15,976.6	· ·								133.3	
RP/PR/SRF subtotals 5,129.6 1,116.9 5,285.5 0.0 488.1 12,020.1 RT subtotals 1,502.7 459.8 1,979.1 0.0 14.9 3,956.5 Subtotal: 6,632.3 1,576.7 7,264.6 0.0 503.0 15,976.6 15,976.6 Notes: 1,576.7								19.4	459.8	
RP/PR/SRF subtotals 5,129.6 1,116.9 5,285.5 0.0 488.1 12,020.1 RT subtotals 1,502.7 459.8 1,979.1 0.0 14.9 3,956.5 Subtotal: 6,632.3 1,576.7 7,264.6 0.0 503.0 15,976.6 15,976.6 Notes: 1 <td>Victory (Wirth) Memorial Parkway RT</td> <td>249.5</td> <td>0.306</td> <td>76.3</td> <td>1.317</td> <td>328.6</td> <td>0.0</td> <td>4.6</td> <td>659.0</td> <td></td>	Victory (Wirth) Memorial Parkway RT	249.5	0.306	76.3	1.317	328.6	0.0	4.6	659.0	
RT subtotals 1,502.7 459.8 1,979.1 0.0 14.9 3,956.5 Subtotal: 6,632.3 1,576.7 7,264.6 0.0 503.0 15,976.6 15,976.6 Notes:		5,129.6		1,116.9		5,285.5	0.0	488.1	12,020.1	
Notes:										
Notes:	Subtotal:	6,632.3		1,576.7		7,264.6	0.0	503.0	15,976.6	15,976.56
All visits are listed in units of 1.000 (for example, "50.5" is equivalent to 50.500 visits). Subtotals are rounded.	Notes:									
RP = Regional Park; PR = Park Reserve; RT = Regional Trail; SRF = Special Recreation Feature	All visits are listed in units of 1,000 (for example	le, "50.5" is equivalent to 5	0,500 visits). Sub	totals are rounded						

¹ Camping is in "visitor-days," where each visit is one person in the park for one day. A family of four staying one night would have 8 visitor-days. Special events include events over 300 and any unusual park-specific situations. Special events and situations are detailed in Table 2.

² O & M = Operations and Maintenance

³ In this park the majority of users are trail users. The multipliers were adjusted to reflect the mix of trail and park use.

Table 1: 2013 Visitation Estimate

	Summer	niW	nter	Sprin	g/Fall	Oth	ner ¹		
Agency/Park	visits (1,000's)	use multiplier	visits (1,000's)	use multiplier	visits (1,000's)	Camping (1,000's)	Special Events (1,000's)	Total Visits (1,000's)	O & M ² Grant Adjustments
RAMSEY COUNTY									
Bald Eagle-Otter Lake RP	122.8	0.178	21.8	0.957	117.5	0.0	101.2	363.3	
Battle Creek RP	351.8	0.178	62.6	0.957	336.6	0.0	11.0	761.9	
Birch Lake RT	42.5	0.306	13.0	1.317	56.0	0.0	1.5	113.0	
Bruce Vento RT	157.2	0.306	48.1	1.317	207.0	0.0	1.0	413.3	
Grass-Vadnais-Snail Lake RP	348.9	0.178	62.1	0.957	333.9	0.0	1.5	746.3	
Highway 96 RT	224.0	0.306	68.6	1.317	295.0	0.0	1.0	588.6	
Keller RP	255.6	0.178	45.5	0.957	244.6	0.0	1.3	546.9	
Long Lake RP	158.5	0.178	28.2	0.957	151.7	0.0	22.4	360.8	
Rice Creek North RT	74.8	0.306	22.9	1.317	98.5	0.0	0.0	196.2	
Rice Creek West RT	65.9	0.306	20.2	1.317	86.8	0.0	1.2	174.0	
Tony Schmidt RP	138.5	0.178	24.7	0.957	132.6	0.0	0.3	296.0	
Trout Brook RT	36.5	0.306	11.2	1.317	48.1	0.0	1.0	96.8	
RP/PR/SRF subtotals	1,375.9		244.9		1,316.8	0.0	137.7	3,075.3	
RT subtotals	600.9		183.9		791.4	0.0	5.7	1,581.9	
								·	
Subtotal:	1,976.8		428.8		2,108.2	0.0	143.4	4,657.2	4,657.168
	Summer	Wir	nter	Sprin	g/Fall	Oth	ner ¹		
Agency/Park	visits (1,000's)	use multiplier	visits (1,000's)	use multiplier	visits (1,000's)	Camping (1,000's)	Special Events (1,000's)	Total Visits (1,000's)	O & M ² Grant Adjustments
CITY OF ST. PAUL	-			-				, , ,	•
Bruce Vento RT	99.9	0.306	30.6	1.317	131.5	0.0	0.3	262.2	
Cherokee Heights RP	155.6	0.178	27.7	0.957	149.0	0.0	7.2	339.5	
Como RP, Zoo & Conservatory SRF	1,903.8	0.178	338.9	0.957	1,821.9	0.0	411.5	4,476.1	
Hidden Falls-Crosby Farm RP	204.7	0.178	36.4	0.957	195.9	0.0	11.7	448.8	
Indian Mounds RP	159.3	0.178	28.4	0.957	152.4	0.0	4.5	344.6	
Lilydale-Harriet Island RP	225.3	0.178	40.1	0.957	215.6	0.0	305.2	786.1	
Mississippi Gorge RP	491.6	0.306	150.4	1.317	647.5	0.0	28.2	1,317.7	
Phalen RP	471.7	0.178	84.0	0.957	451.4	0.0	59.8	1.066.7	
Samuel Morgan RT	155.8	0.306	47.7	1.317	205.3	0.0	5.0	413.8	
RP/PR/SRF subtotals	3,612.0		705.9		3,633.7	0.0	828.0	8.779.5	
RT subtotals	255.7		78.2		336.8	0.0		676.0	
Subtotal:	3,867.7		784.1		3,970.5	0.0	833.3	9,455.6	9,455.556
Notes:									
All visits are listed in units of 1,000 (for exam	ple, "50.5" is equivalent to 5	0,500 visits). Subt	otals are rounded						
RP = Regional Park; PR = Park Reserve; RT = R									
1 Comping to in "violter days " where cook violt is				-					

¹ Camping is in "visitor-days," where each visit is one person in the park for one day. A family of four staying one night would have 8 visitor-days. Special events include events over 300 and any unusual park-specific situations. Special events and situations are detailed in Table 2.

² O & M = Operations and Maintenance

Table 1: 2013 Visitation Estimate

	Summer	vii	nter	Sprin	g/Fall	Otl	ner ¹		
Agency/Park	visits (1,000's)	use multiplier	visits (1,000's)	use multiplier	visits (1,000's)	Camping (1,000's)	Special Events (1,000's)	Total Visits (1,000's)	O & M ² Grant Adjustments
SCOTT COUNTY									
Cedar Lake Farm RP ³	16.1	0.000	0.0	0.160	2.6	1.3	7.1	27.1	
Scott County RT	103.9	0.306	31.8	1.317	136.8	0.0	0.0	272.5	
Spring Lake RP ⁴	26.1	0.178	4.6	0.957	25.0	0.0	3.6	59.3	
RP/PR/SRF subtotals	42.2		4.6		27.5	1.3	10.7	86.4	
RT subtotals	103.9		31.8		136.8	0.0	0.0	272.5	
Subtotal:	146.1		36.4		164.3	1.3	10.7	358.9	358.878
	Summer	Wir	nter	Sprin	g/Fall	Oth	ner ¹		
	. doi:10 (4.000la)	multiplier	visits (1,000's)	uco multiplior	visits (1,000's)	Camping (1,000's)	Special Events (1,000's)	Total Visits	O & M ² Grant Adjustments
Agency/Park	visits (1,000's)	use multiplier	VISILS (1,000 S)	use munipher	VISILS (1,000 S)	(1,000 5)	(1,000 S)	(1,000's)	Adjustificitis
THREE RIVERS - SCOTT COUNTY	VISITS (1,000°S)	use multiplier	VISILS (1,000 S)	use munipher	VISILS (1,000 S)	(1,000 5)	(1,000 S)	(1,000 S)	Aujustinents
THREE RIVERS - SCOTT COUNTY Cleary Lake RP	111.1	0.178	19.8	0.957	106.3	15.7	2.7	255.6	Aujustinents
THREE RIVERS - SCOTT COUNTY	,		,		()	, , ,	, ,	,	Aujustinents
THREE RIVERS - SCOTT COUNTY Cleary Lake RP	111.1	0.178	19.8	0.957	106.3	15.7	2.7	255.6	Aujustinents
THREE RIVERS - SCOTT COUNTY Cleary Lake RP Murphy-Hanrehan PR	111.1	0.178	19.8	0.957	106.3 30.4	15.7 0.5	2.7	255.6 70.0	Aujustinents
THREE RIVERS - SCOTT COUNTY Cleary Lake RP Murphy-Hanrehan PR RP/PR/SRF subtotals	111.1 31.8 142.9	0.178	19.8 5.7 25.4	0.957	106.3 30.4 136.7	15.7 0.5 16.2	2.7 1.7 4.4	255.6 70.0 325.6	325.640
THREE RIVERS - SCOTT COUNTY Cleary Lake RP Murphy-Hanrehan PR RP/PR/SRF subtotals RT subtotals Three Rivers - Scott Subtotal: Notes:	111.1 31.8 142.9 0.0	0.178 0.178	19.8 5.7 25.4 0.0	0.957	106.3 30.4 136.7 0.0	15.7 0.5 16.2 0.0	2.7 1.7 4.4 0.0	255.6 70.0 325.6 0.0	•
THREE RIVERS - SCOTT COUNTY Cleary Lake RP Murphy-Hanrehan PR RP/PR/SRF subtotals RT subtotals Three Rivers - Scott Subtotal: Notes: All visits are listed in units of 1,000 (i.e., "50.5" i.	111.1 31.8 142.9 0.0 142.9 s equivalent to 50,500 vis	0.178 0.178	19.8 5.7 25.4 0.0 25.4 rounded.	0.957	106.3 30.4 136.7 0.0	15.7 0.5 16.2 0.0	2.7 1.7 4.4 0.0	255.6 70.0 325.6 0.0	•
THREE RIVERS - SCOTT COUNTY Cleary Lake RP Murphy-Hanrehan PR RP/PR/SRF subtotals RT subtotals Three Rivers - Scott Subtotal: Notes:	111.1 31.8 142.9 0.0 142.9 s equivalent to 50,500 vis	0.178 0.178 0.178	19.8 5.7 25.4 0.0 25.4 rounded.	0.957 0.957	106.3 30.4 136.7 0.0	15.7 0.5 16.2 0.0	2.7 1.7 4.4 0.0 4.4	255.6 70.0 325.6 0.0 325.6	325.640
THREE RIVERS - SCOTT COUNTY Cleary Lake RP Murphy-Hanrehan PR RP/PR/SRF subtotals RT subtotals Three Rivers - Scott Subtotal: Notes: All visits are listed in units of 1,000 (i.e., "50.5" is RP = Regional Park; PR = Park Reserve; RT = Reg 1 Camping is in "visitor-days," where each visit is one	111.1 31.8 142.9 0.0 142.9 s equivalent to 50,500 vis	0.178 0.178 0.178	19.8 5.7 25.4 0.0 25.4 rounded.	0.957 0.957	106.3 30.4 136.7 0.0	15.7 0.5 16.2 0.0	2.7 1.7 4.4 0.0 4.4	255.6 70.0 325.6 0.0 325.6	325.640
THREE RIVERS - SCOTT COUNTY Cleary Lake RP Murphy-Hanrehan PR RP/PR/SRF subtotals RT subtotals Three Rivers - Scott Subtotal: Notes: All visits are listed in units of 1,000 (i.e., "50.5" i.RP = Regional Park; PR = Park Reserve; RT = Reg 1 Camping is in "visitor-days," where each visit is one events and situations are detailed in Table 2.	111.1 31.8 142.9 0.0 142.9 s equivalent to 50,500 vis gional Trail; SRF = Special I e person in the park for one	0.178 0.178 0.178 its). Subtotals are Recreation Feature e day. A family of fo	19.8 5.7 25.4 0.0 25.4 rounded.	0.957 0.957	106.3 30.4 136.7 0.0 136.7	15.7 0.5 16.2 0.0 16.2 ents include events	2.7 1.7 4.4 0.0 4.4	255.6 70.0 325.6 0.0 325.6	325.640

3	The regional park was open for small parties of the	fall and apring and aloned	for the winter on th	a account multiplic	ro boug boon adius	stad to reflect ourse	or and fall upo		
	The regional park was open for small portion of the fall and spring and closed for the winter, so the seasonal multipliers have been adjusted to reflect summer and fall use.								
4	1st year sampled								

Table 1: 2013 Visitation Estimate

	Summer	Wit	nter	Sprin	g/Fall	Oth	ner ¹		
Agency/Park	visits (1,000's)	use multiplier	visits (1,000's)	use multiplier	visits (1,000's)	Camping (1,000's)	Special Events (1,000's)	Total Visits (1,000's)	O & M ² Grant Adjustments
THREE RIVERS PARK DISTRICT									
Baker PR	176.2	0.178	31.4	0.957	168.7	94.3	26.5	497.1	
Bassett Creek RT	40.3	0.306	12.3	1.317	53.0	0.0	0.0	105.6	
Bryant Lake RP	177.4	0.178	31.6	0.957	169.8	0.0	0.5	379.2	
Carver PR	103.9	0.178	18.5	0.957	99.4	27.1	18.5	267.4	
Cedar Lake LRT RT	222.7	0.306	68.2	1.317	293.3	0.0	0.0	584.2	
Clifton French RP	248.4	0.178	44.2	0.957	237.7	0.0	7.2	537.5	
Coon Rapids Dam RP	165.7	0.178	29.5	0.957	158.6	0.0	4.9	358.7	
Crow-Hassan PR	17.1	0.178	3.0	0.957	16.4	7.1	0.7	44.4	
Dakota Rail RT	198.8	0.000	0.0	1.317	261.8	0.0	4.2	464.8	
Eagle Lake RP	32.7	0.178	5.8	0.957	31.3	0.0	0.0	69.9	
Elm Creek PR	394.0	0.178	70.1	0.957	377.1	2.8	139.0	983.0	
Fish Lake RP	154.7	0.178	27.5	0.957	148.1	0.0	2.1	332.4	
Gale Woods SRF	39.5	0.178	7.0	0.957	37.8	0.0	28.9	113.1	Downhill sk
Hyland Lake PR	274.9	0.178	48.9	0.957	263.1	3.4	200.2	790.5	-176.60
Lake Independence RT	21.9	0.306	6.7	1.317	28.8	0.0	0.0	57.4	
Lake Minnetonka RP	111.0	0.178	19.8	0.957	106.3	0.0	2.0	239.1	
Lake Minnetonka Islands RP 3	65.0	n/a	0.0	n/a	0.0	0.0	0.0	65.0	
Lake Minnetonka LRT RT	156.6	0.306	47.9	1.317	206.2	0.0	5.1	415.8	
Lake Rebecca PR	95.5	0.178	17.0	0.957	91.3	6.9	6.3	217.0	
The Landing 4	3.0	n/a	0.0	n/a	0.0	0.0	19.2	22.2	
Luce Line RT	184.6	0.306	56.5	1.317	243.1	0.0	0.0	484.1	
Medicine Lake RT	217.4	0.306	66.5	1.317	286.3	0.0	2.0	572.1	
Minnesota River Bluffs LRT RT	103.9	0.306	31.8	1.317	136.9	0.0	2.7	275.3	
Nine Mile Creek RT ⁵	46.6	0.306	14.2	1.317	61.3	0.0	0.0	122.1	
Noerenberg Gardens SRF	23.5	0.000	0.0	0.957	22.5	0.0	0.0	46.0	
North Cedar Lake RT	157.9	0.306	48.3	1.317	208.0	0.0	0.0	414.2	
North Mississippi RP	22.1	0.178	3.9	0.957	21.2	0.0	10.1	57.3	
Northeast Diagonal RT	20.1	0.306	6.1	1.317	26.4	0.0	0.0	52.6	
Rush Creek RT	111.9	0.306	34.3	1.317	147.4	0.0	0.0	293.6	
Shingle Creek RT	69.0	0.306	21.1	1.317	90.8	0.0	0.0	180.9	
Silverwood SRF	114.6	0.178	20.4	0.957	109.7	0.0	16.7	261.4	
Twin Lakes RT	32.8	0.306	10.0	1.317	43.2	0.0	0.0	86.1	
RP/PR/SRF subtotals	2,219.3		378.7		2,058.8	141.6		5,281.2	
RT subtotals	1,584.4		424.0		2,086.7	0.0	14.0	4,109.1	
Three Rivers Subtotal:	3,803.7		802.8		4,145.5	141.6	496.8	9,390.4	9,213.76
Three Rivers-Scott & Three Rivers Park District Subtotal:	3,946.6		828.2		4,282.2	157.8	501.2	9,716.0	9,539.40
Notes:	1								
All visits are listed in units of 1,000 (for exampl RP = Regional Park; PR = Park Reserve; RT = Re			totals are rounded						

¹ Camping is in "visitor-days," where each visit is one person in the park for one day. A family of four staying one night would have 8 visitor-days. Special events include events over 300 and any unusual park-specific situations. Special events and situations are detailed in Table 2.

²O & M = Operations and Maintenance

³ Lake Minnetonka Islands total annual visitation data is provided from Three Rivers and is not based on the Metropolitan Council sample.

⁴ The Landing total annual visitation is provided from Three Rivers and is not based on the Metropolitan Council sample. Park visitors enter through the Visitor's Center, where staff records the number of visitors. Special events are accounted for through the park's reservation system and are not duplicative of the general annual visitation reported. It was also the third year sampled.

⁵ 1st year sampled

Table 1: 2013 Visitation Estimate

_				1		I	Ī		
	Summer	Wi	nter	Sprin	ng/Fall	Otl	ner ¹		
Agency/Park	visits (1,000's)	use multiplier	visits (1,000's)	use multiplier	visits (1,000's)	Camping (1,000's)	Special Events (1,000's)	Total Visits (1,000's)	O & M ² Grant Adjustments
WASHINGTON COUNTY		i	<u> </u>						
Big Marine PR	130.5	0.178	23.2	0.957	124.9	0.0	0.6	279.2	
Cottage Grove Ravine RP	34.6	0.178	6.2	0.957	33.1	0.0	1.5	75.3	
Hardwood Creek RT	163.9	0.306		1.317	215.8	0.0		447.9	
Lake Elmo PR	200.7	0.178		0.957		24.2		464.2	
Pine Point RP	38.6	0.178				0.0		87.0	
Square Lake SRF	35.5	0.000		0.957		0.0		72.6	
St. Croix Bluffs RP	57.2	0.178	10.2	0.957	54.7	14.8	4.4	141.3	
RP/PR/SRF subtotals	497.2		82.2		475.8	39.0		1,119.7	
RT subtotals	163.9		50.2		215.8	0.0	18.0	447.9	
Subtotal:	661.1		132.3		691.7	39.0	43.5	1,567.6	1,567.581
			 						
REGIONAL TOTALS									
	Summer	Wi	nter	Sprin	ng/Fall	Otl	ner ¹		
Agency/Park	visits (1,000's)		visits (1,000's)		visits (1,000's)	Camping (1,000's)	Special Events (1,000's)	Total Visits (1,000's)	O & M ² Grant Adjustments
RP/PR/SRF subtotals	14,683.0		2,860.8		14,535.9	338.1	2,421.6	34,839.4	
RT subtotals	4,764.9	<u> </u>	1,365.7		6,275.4	0.0	59.5	12,465.5	
REGIONAL TOTALS	19,447.9		4,226.5		20,811.3	338.1	2,481.1	47,304.8	47,128.23
Notes:									
All visits are listed in units of 1,000 (for e				re rounded.					
RP = Regional Park; PR = Park Reserve; R				L					
¹ Camping is in "visitor-days," where each vis		day. A family of fo	our staying one night	it would have 8 visit	or-days. Special ev	ents include events	s over 300 and any i	unusual park-specific situa	ations. Special

Camping is in "visitor-days," where each visit is one person in the park for one day. A family of four staying one night would have 8 visitor-days. Special events include events over 300 and any unusual park-specific situations. Special events and situations are detailed in Table 2.

² O & M = Operations and Maintenance

cy/Park Date	Event	Visits (1,000s)
(A COUNTY:		(1,000)
Anoka Co. Riverfront RP	None	-
Bunker Hills RP	TOTAL:	208.2
Summer Long	Bunker Beach Visits	107.1
Summer Long	Bunker Park Stables (enterance not part of regular counts)	27.0
Year Long	Activity Center Usage (enterance not part of regular counts)	41.6
Year Long	Archery Center (enterance not part of regular counts)	22.0
April-October	Mom's On The Run Running Group	3.1
Apr 29	North Suburban Striders	0.6
May 25	Veteran's Memorial Day Event	0.5
Jun 24	Northwoods Girls Scout Day Camp	0.3
Jun 30	Yang Picnic	0.3
Jul 5	Hale Picnic	0.3
Jul 12	Meyer Picnic	0.3
Jul 20	Heimkes Picnic	0.3
Jul 21	AC-Employees Club	0.3
Aug 3	Sears Picnic	0.3
Aug 11	Adams Picnic	0.3
Aug 17	IBEW Local 292	1.8
Sep 7	Missing Grace Foundation	1.5
Sep 14	Site User	0.3
Sep 28	Alexandra House	0.3
Bunker Hills-Chain of Lakes RT	None	_
Central Anoka County RT	None	
Coon Creek RT	None	
		-
Coon Rapids Dam RP	TOTAL:	15.7
Jan 19	Trout Fishing Opener	0.6
May 4	Kids Fishing Clinic	1.0
Aug 13	Justin's Gift	0.3
Jun 6	Concert in the Park	2.2
Jun 13	Concert in the Park	1.8
Jun 20	Concert in the Park	2.0
Jun 27	Concert in the Park	1.7
Jul 11	Concert in the Park	1.2
Jul 18	Concert in the Park	1.8
Jul 25	Concert in the Park	1.5
Aug 1	Concert in the Park	1.3
Sep 28	St. Stephens Run	0.3
East Anoka County RT	None	-
Lake George RP	TOTAL:	5.3
		5.3 1.7
Summer Long	YMCA Camps	
Winter	Snowmobile use through park Outdoor	2.0
Jan 8	Adventures St. Francis High Schoool	0.4
May 6	Outdoor Adventures St.Francis High School	0.4
Jun 29	Minnemann Triathalon	0.6
Sep 18	Outdoor Adventures St.Francis HS	0.4
Martin-Island-Linwood Lakes RP	TOTAL:	6.5
Winter	Snowmobile use through park	2.0
Year Long	Camp Salie usage	4.5
Mississippi River RT	None	-
Mississippi West RP	None	-
Rice Creek Chain PR	TOTAL:	40.0
		43.2
Winter	Snowmobile use through park	3.5
Summer Long	YMCA Day Camp	1.6
I 00	Snow Day Event	0.5
Jan 26		
Apr 20	Earth Day Event	0.3

Agency/Park Date	Event	Visits (1,000s)
ANOKA COUNTY: continued		
Rice Creek Chain PR, continued	W N O A A A A	07.0
Year Long	Wargo Nature Center Attendance	37.0
Rice Creek North RT	None	-
Rice Creek West RT (Locke)	TOTAL:	1.2
Jun 2 Sep 14	Al-Amal School Art at Rice Creek	0.3 0.9
3ep 14	Alt at Rice Creek	0.9
Rum River RT	None	-
Rum River Central RP	None	-
BLOOMINGTON:		
Bush and Normandale Lakes	TOTAL:	59.4
Mar 30	Spring Egg at Normandale	0.7
May 27 Jun 1	5k Walk. St. Michaels Lutheran 5k Run/Walk	0.6 0.5
Jun 13	British Invasion Show	0.5
Jun 30	Sandcastles	0.4
Jun 22	5k Run Walk Turner Syndrome	0.5
Jun 27	Suburban Country Show	0.6
Jul 3	Summer Fete	40.0
Jul 11	80's Music Explosion	1.1
Jul 13	5k Run/Walk Make a Wish Foundation	0.8
Jul 18	Latin Music Night	0.9
Jul 19	Movie in the Park	0.4
Jul 23	Concert	0.3
Jul 25	Blues and BarBQ Show	2.4
Aug 2	Movie in Park Movie in Park	0.6
Aug 9	5k Walk/Run	0.5 0.7
Aug 11 Aug 16	Movie in Park	0.7
Aug 17	5k Walk/Run Energy for Life	0.7
Aug 17	Chick Fil-A Event	1.0
Aug 24	5k Run/Walk	0.6
Aug 31	Glow Run	1.2
Sep 14	5k Run/Walk Canvas Health	0.6
Sep 20	Iron Girl Duathelon	1.0
Sep 20	5k Run/Walk (Bethany Academy)	0.3
Sep 28	5k Run/Walk PKD Foundation	0.6
Sep 29	5k Run/Wak	0.4
Oct 5 Oct 19	5k Run/Walk 5k Run/Walk	0.4 0.4
	O	0.1
CARVER COUNTY: Baylor RP	TOTAL:	13.6
Jul 4	LMP Fireworks	9.0
July	Twilight GS (#1)	1.4
July	Twilight GS (#2)	1.4
Aug 17	Gujarati Samaj of MN	0.3
Aug 24	Tonka Mud Run	0.5
Sep 8	Nordic Fest	0.7
Sep 28	GS Tonka Waters West	0.3
Dakota Rail RT	None	-
Lake Minnewashta RP	TOTAL:	7.4
School Year	School Groups	0.8
Summer	Star Parties	3.1
Mar 10	Winter Splash	0.3
Aug 24	NYA Cross Country Meet	0.4
Sep 10	NYA Cross Country Meet	2.0
Oct 10	NYA Cross Country Meet	0.8
Lake Waconia RP	TOTAL:	44.2
Jan 26	Snowrunners	14.3 4.6
Jan 26 Jan 27	Snowrunners	3.0
Jun 8	Waconia 1/2 Marathon	1.8
Jun 30	Waconia Triathlon	1.9
Jul 4	LWP Fireworks	3.0
Minnesota River Bluffs RT	None	-
DAKOTA COUNTY:		
Big Rivers RT	None	-

Agency/Park Date	Event	Visits (1,000s)
DAKOTA COUNTY: continued Lake Byllesby RP	None	_
Zako Zyhoozy Ki	None	
Lebanon Hills RP	TOTAL:	26.7
Summer	Adventure Ropes Course	0.8
School year	VC school groups	1.8
All year	Outdoor Education Programs	5.5
All year	Camp Sacajawea (day camp and permit only - not counted in regular counts)	15.6
Feb 9	Trails By Candlelight Program	0.8
Jun 6	School of Environmental Studies Eco-Challenge	0.3
Aug 14	Endless Summer Trail Run	0.4
Aug 16-20	School of Environmental Studies Bio Blitz	0.8
Oct 5	West Trailhead Wild Ride Fall Event	0.3
Dec 31	NYE Event	0.4
Miesville Ravine PR	None	-
Mississippi River RT	TOTAL:	0.4 0.4
Aug 16	Ragnar Relay	0.4
North Urban RT	None	-
Spring Lake PR	TOTAL:	44.1
Year round	Spring Lake Youth Camp (day camp and permit only - not counted in regular	
	counts)	43.7
Aug 03	SLPR Music Festival	0.4
MINNEAPOLIS PARK & RECREATION BOA		
Cedar Lake RT	TOTAL	0.4
	Minneapolis Bike Tour (splitCentral Mississippi Riverfront RP, Chain of Lakes	0.4
	RP, Minnehaha RT, Minnehaha RP, Mississippi Gorge RP, Nokomis- Hiawatha	
Sep 15	RP, Theodore Wirth RP, Victory/Wirth Memorial RP, Cedar Lake RT)	
O CONTROL OF THE CONT	TOTAL	
Central Mississippi Riverfront RP	TOTAL	214.0
Jan 1	Commitment Day 5K	3.0
Mar 16	Get Lucky & Run Race (splitCentral Mississippi Riverfront RP, Mississippi Gorge	0.5
	RP) Nicollet Island Pavilion Event	9.5
Apr 10	U of Minnesota Law Race for Justice / Main Street & Stone Arch	0.5 0.8
Apr 14	Twin Cities Walk for Water	0.8
Apr 21	Minneapolis Marathon (splitCentral Mississippi Riverfront RP, Mississippi Gorge	0.5
Jun 2	RP, Minnehaha Pkwy RT)	2.5
Jun 14	Stone Arch Festival of the Arts	80.0
Jun 15	Solstice River Performance - Stone Arch Bridge	1.6
Jun 22	Heartbeat 5000 (splitCentral Mississippi Riverfront RP, Mississippi Gorge RP)	3.4
Jul 2	Outdoor Movie	0.6
Jul 3	Minneapolis Red, White and Boom Movie Nicollet Island Pavilion	2.0
Jul 3	Minneapolis Red, White and Boom Outdoor Concert	1.5
Jul 3	Minneapolis Red White & Boom Hot Dam 5K	0.4
	Minneapolis Red, White & Boom Festival (splitCentral Mississippi Riverfront RP,	***
Jul 4	Mississippi Gorge RP)	30.0
	Red White & Boom 1/2 Marathon (splitCentral Mississippi Riverfront RP,	
Jul 4	Mississippi Gorge RP)	6.0
Jul 17	Torchlight 5K Run (splitCentral Mississippi Riverfront RP, Mississippi Gorge RP)	10.0
Jul 20	Aquatennial Fireworks	30.0
Jul 23	Outdoor Movie	0.5
Jul 30	Outdoor Movie	0.3
Aug 6	National Night Out	3.0
Aug 9	TC Polish Festival	5.0
Aug 15	Youth Appreciation Day - Ole Olson Park Minneapolis Dualthon (splitCentral Mississippi Riverfront RP, Mississippi Gorge	0.3
Aug 25	RP)	2.0
Sep 14	Mill City Run	2.0
Och 14	Minneapolis Bike Tour (splitCentral Mississippi Riverfront RP, Chain of Lakes	2.0
	RP, Minnehaha RT, Minnehaha RP, Mississippi Gorge RP, Nokomis- Hiawatha	
Sep 15	RP, Theodore Wirth RP, Victory/Wirth Memorial RP, Cedar Lake RT)	0.4
	Special Olympics 5K (splitCentral Mississippi Riverfront RP, Mississippi Gorge	0.4
Sep 28	RP)	1.2
Sep 28	The Big Gay Race	1.0
	Historic Riverfront 5K Run Walk (splitCentral Mississippi Riverfront RP,	
Oct 12	Mississippi Gorge RP)	0.5
Oct 12	Zombie 6.66K	0.5
Nov 28	Turkey Day 5K	15.0
Columbia Parkway RT	None	_
•		
Kenilworth RT	None	-

gency/Park		Event	Visits (1,000s)
INNEAPOLIS	PARK & RECREATION BOA		
Luce Li	ine K I	None	-
Minnea	polis Chain-of-Lakes RP	TOTAL	149.1
	Feb 2	City of Lakes Loppet (splitChain of Lakes RP and Theodore Wirth RP)	3.0
	Feb 9 Mar 2	Valentine's Run Minneapoils Polar Plunge	1.2 5.0
	Mar 9	100% Irish for a Day 5K	2.5
	Apr 6	Runnin' with the Wolves	0.3
	Apr 19	Recycle Run 5K	0.5
	Apr 20	YMCA 5K	0.3
	May 4 May 18	Minneapolis Making Great Strides Walk for Cystic Fibrosis Be the One Run	1.5 1.5
	May 18	Autism 5K Awareness Walk	1.3
	May 20	SW High Outdoor Concert/LHB	1.2
	May 24	Mde Maka SKA Canoe Nations Gathering	0.5
	May 31	Tour de Cure (splitChain of Lakes, Minnehaha Pkwy, Minnehaha RP)	8.0
	May 31 May 31	Barton School - 8th Grade graduation Outdoor Concert	0.7 0.4
	Jun 1	Tour de Cure (splitChain of Lakes RP, Minnehaha Pkwy RT, Minnehaha RP)	0.9
	Jun 2	Outdoor Church Service/LHB - Celebrating Summer Sundays	0.5
	Jun 2	Outdoor Concert	0.4
	Jun 3	Outdoor Concert	0.4
	Jun 7	Outdoor Concert	1.2
	Jun 7 Jun 8	Outdoor Movie Walker Methodist Run & Walk	0.9 0.4
	Jun 8	Outdoor Concert	0.4
	Jun 9	Outdoor Church Service/LHB - Celebrating Summer Sundays	0.5
	Jun 10	Outdoor Concert	0.4
	Jun 11	Outdoor Concert	0.4
	Jun 12	Outdoor Concert	0.4
	Jun 13 Jun 14	Outdoor Concert Outdoor Concert	0.4 0.5
	Jun 14	Outdoor Movie	0.4
	Jun 15	Kids Against Hunger Walk	0.6
	Jun 15	Outdoor Concert	4.2
	Jun 16	Outdoor Church Service/LHB - Celebrating Summer Sundays	0.5
	Jun 16 Jun 16	Outdoor Concert Outdoor Concert	2.0 0.6
	Jun 17	Outdoor Concert	0.4
	Jun 19	Outdoor Concert	0.4
	Jun 22	Outdoor Concert	0.4
	Jun 23	Outdoor Church Service	0.5
	Jun 23	Outdoor Concert Outdoor Concert	0.4
	Jun 23 Jun 25	Outdoor Concert	0.8 0.6
	Jun 25	Pollinator Party: A Celebration of Bees	1.2
	Jun 29	Tri-Loppet (split Chain of Lakes RP, Theodore Wirth RP)	0.3
	Jun 29	Outdoor Concert	2.0
	Jun 30	Outdoor Church Service/LHB - Celebrating Summer Sundays	0.5
	Jun 30 Jun 30	Outdoor Concert Outdoor Concert	0.6 2.7
	Jul 2	Outdoor Concert	0.4
	Jul 3	Outdoor Concert	0.4
	Jul 4	Outdoor Concert	0.9
	Jul 5	Outdoor Concert	0.4
	Jul 5	Outdoor Movie	0.4
	Jul 6 Jul 6	Independence Day Run Outdoor Concert	0.3 2.0
	Jul 7	Outdoor Church Service/LHB - Celebrating Summer Sundays	0.5
	Jul 7	Outdoor Concert	2.3
	Jul 8	Outdoor Concert	0.6
	Jul 10	Outdoor Concert	0.6
	Jul 11	Outdoor Concert	0.8
	Jul 12 Jul 12	Outdoor Concert Outdoor Movie	1.7 1.0
		Life Time Fitness Triathlon (splitChain of Lakes RP, Minnehaha Pkwy RT,	1.0
	Jul 13	Nokomis-Hiawatha RP, Mississippi Gorge RPMinneapolis & Saint Paul)	3.0
	Jul 13	Aquatennial Beach Bash	10.0
	Jul 13	Outdoor Church Service/LHB - Celebrating Summer Sundays	0.5
	Jul 13	Outdoor Concert	2.5
	Jul 14 Jul 14	Outdoor Concert Outdoor Concert	0.4 2.7
	Jul 15	Outdoor Concert Outdoor Concert	0.5
	Jul 16	Outdoor Concert	0.3
	Jul 18	Outdoor Concert	0.3
	Jul 19	Outdoor Concert	1.2
	Jul 19	Outdoor Movie	0.8

ncy/Park Date	Event	Visit (1,000:
NEAPOLIS PARK & RECREAT		
Minneapolis Chain-of-Lake Jul 20	s RP, continued Outdoor Concert	2.
Jul 20 Jul 21	Outdoor Concert Outdoor Church Service/LHB - Celebrating Summer Sundays	0.
Jul 21	Outdoor Concert	0.
Jul 21	Outdoor Concert	2.
Jul 22	Outdoor Concert	0.
Jul 23	Outdoor Concert	0.
Jul 24	Outdoor Concert	0
Jul 26	Outdoor Concert	0
Jul 26	Outdoor Movie American Red Cross 5K Fun Run for Blood / Lake Harriet	0
Jul 27 Jul 27	Outdoor Concert	0
Jul 28	Outdoor Church Service/LHB - Celebrating Summer Sundays	0
Jul 28	Outdoor Concert	2
Jul 29	Outdoor Concert	0
Jul 31	Outdoor Concert	C
Aug 1	Outdoor Concert	1
Aug 2	Outdoor Concert	1
Aug 2	Outdoor Movie	1
Aug 3	Outdoor Concert	0
Aug 4	Outdoor Church Service/LHB - Celebrating Summer Sundays	0
Aug 4	Outdoor Concert Outdoor Concert	1
Aug 4 Aug 5	vita.mn Music and Movies	2
Aug 5	Outdoor Concert	0
Aug 7	Outdoor Concert	C
Aug 8	Outdoor Concert	C
Aug 9	Outdoor Concert	1
Aug 9	Outdoor Movie	1
Aug 10	Outdoor Concert	(
Aug 11	Emotions in Motions: Run/Walk for Mental Health	1
Aug 11	Outdoor Church Service/LHB - Celebrating Summer Sundays	(
Aug 11	Outdoor Concert	(
Aug 12	vita.mn Music and Movies Outdoor Concert	2
Aug 12 Aug 13	Outdoor Concert	C
Aug 14	Outdoor Concert	
Aug 15	Outdoor Concert	C
Aug 16	Outdoor Concert	1
Aug 16	Outdoor Movie	C
Aug 17	TC Lung Walk & Run	2
Aug 17	TCO Joint Jaunt	C
Aug 17	Outdoor Concert	1
Aug 18	Outdoor Church Service/LHB - Celebrating Summer Sundays	(
Aug 18	Outdoor Concert	(
Aug 18	Outdoor Concert vita.mn Music and Movies series	C
Aug 19	Outdoor Concert	2
Aug 19 Aug 20	Outdoor Concert	(
Aug 21	Outdoor Concert	(
Aug 22	Outdoor Concert	(
Aug 23	Susan G. Komen 3 Days for the Cure (splitChain of Lakes RP, Minnehaha	
3 3	Parkway RT, Central Mississippi RPSaint Paul)	
Aug 23	Outdoor Concert	(
Aug 23	Outdoor Movie	•
Aug 24	Bellyrama	(
Aug 24	Outdoor Concert	
Aug 25	Wheels of Italy	(
Aug 25	Outdoor Church Service/LHB - Celebrating Summer Sundays Outdoor Concert	(
Aug 25	vita.mn Music and Movies series	(
Aug 26 Aug 28	Outdoor Concert	(
Aug 30	Outdoor Concert	(
Aug 31	Outdoor Concert	(
Sep 1	Outdoor Church Service/LHB - Celebrating Summer Sundays	(
Sep 1	Outdoor Concert	(
Sep 2	Outdoor Concert	(
Sep 8	City of Lakes 25K & 5K	C
Sep 11	Outdoor Concert	3
Sep 15	Minneapolis Bike Tour (splitCentral Mississippi Riverfront RP, Chain of Lakes RP, Minnehaha Pkwy RT, Minnehaha RP, Mississippi Gorge RP, Nokomis-Hiawatha RP, Theodore Wirth RP, Victory/Wirth Memorial RP, Cedar Lake RT)	C
Sep 21	Made in the Shade Walk	0
Sep 22	Twin Cities Vision Walk	0
•	Twin Cities Marathon & TC 10 (splitChain of Lakes RP, Nokomis-Hiawatha	
	DD Minnehole Dlaw DT Minning DD Minnenglis & Coint Doul	2
Oct 6	RP, Minnehaha Pkwy RT, Mississippi Gorge RPMinneapolis & Saint Paul)	_

cy/Park Date		Event	(1,00
	RK & RECREATION E		
Nov	Chain-of-Lakes RP,	Drumstick Dash	
Dec		Reindeer Run	
200			
Minnehaha	Parkway RT	TOTAL	!
Jun	1	Tour de Cure (splitChain of Lakes RP, Minnehaha Pkwy RT, Minnehaha RP)	
		Minneapolis Marathon (splitCentral Mississippi Riverfront RP, Mississippi Gorge	
Jun		RP, Minnehaha Pkwy RT)	
Jun	8	Liz Logelin 5K	
	40	Lifetime Fitness Triathlon (splitChain of Lakes RP, Minnehaha Pkwy RT,	
Jul '		Nokomis-Hiawatha RP, Mississippi Gorge RPMinneapolis & Saint Paul)	
Aug] 23	Susan G. Komen 3 Days for the Cure (splitChain of Lakes RP, Minnehaha Parkway RT)	
		Minneapolis Bike Tour (splitCentral Mississippi Riverfront RP, Chain of Lakes	
		RP, Minnehaha Pkwy RT, Minnehaha RP, Mississippi Gorge RP, Nokomis-	
Sep	15	Hiawatha RP, Theodore Wirth RP, Victory/Wirth Memorial RP, Cedar Lake RT)	
		Twin Cities Marathon & TC 10 (splitChain of Lakes RP, Nokomis-Hiawatha RP,	
Oct	6	Minnehaha Pkwy RT, Mississippi Gorge RPMinneapolis & Saint Paul)	
Minnehaha	RP	TOTAL	2
		Get In Gear 10K & 2K Run/Walk (splitMinnehaha RP, Mississippi Gorge RP	
Apr		Minneapolis & Saint Paul)	
May		Walk MS (splitMinnehaha RP, Mississippi Gorge RPMinneapolis & Saint Paul) AIDS Walk (splitMinnehaha RP, Mississippi Gorge RPMinneapolis & Saint Paul)	
May	/ 19	AIDS Walk (SpiitWilliterialia KF, Wississippi Gorge KFWilliteapolisa Sairit Faul)	
Jun	1	Tour de Cure (splitChain of Lakes RP, Minnehaha Pkwy RT, Minnehaha RP)	
04	•	Outdoor Church Service - Falls Bandstand - Minnehaha Falls Neighborhood	
Jun	2	Churches	
		Outdoor Church Service - Falls Bandstand - Minnehaha Falls Neighborhood	
Jun	9	Churches	
		Outdoor Church Service - Falls Bandstand - Minnehaha Falls Neighborhood	
Jun		Churches	
Jun	23	Svenskarnas Dag	
Jun	30	Outdoor Church Service - Falls Bandstand - Minnehaha Falls Neighborhood Churches	
Jul 2		Movie In The Park	
0017	_	Outdoor Church Service - Falls Bandstand - Minnehaha Falls Neighborhood	
Jul 1	7	Churches	
Jul 1	13	Norway Days	
		Outdoor Church Service - Falls Bandstand - Minnehaha Falls Neighborhood	
Jul :	21	Churches	
		Outdoor Church Service - Falls Bandstand - Minnehaha Falls Neighborhood	
Jul 2	28	Churches	
Δ	. 4	Outdoor Church Service - Falls Bandstand - Minnehaha Falls Neighborhood Churches	
Aug] 4	Outdoor Church Service - Falls Bandstand - Minnehaha Falls Neighborhood	
Aug	. 11	Churches	
Aug	,	YWCA Women's Triathlon (splitNokomis-Hiawatha RP, Minnehaha RP,	
Aug	118	Mississippi Gorge RP)	
Aug		Outdoor Concert at Minnehaha Falls	
		Outdoor Church Service - Falls Bandstand - Minnehaha Falls Neighborhood	
Sep	1	Churches	
Sep	5	Outdoor Concert Minnehaha Falls	
Sep	7	Twin Cities Pagan Pride Festival	
		Minneapolis Bike Tour (splitCentral Mississippi Riverfront RP, Chain of Lakes	
Sep	. 15	RP, Minnehaha Pkwy RT, Minnehaha RP, Mississippi Gorge RP, Nokomis- Hiawatha RP, Theodore Wirth RP, Victory/Wirth Memorial RP, Cedar Lake RT)	
Sep) 15	Women Run the Cities (splitMinnehaha RP, Mississippi Gorge RP	
Sep	22	Minneapolis & Saint Paul)	
Sep		NAMI Walk (splitMinnehaha RP, Mississippi Gorge RP)	
Mississippi	Gorge RP	TOTAL	
Jan		Polar Dash (splitMississippi GorgeMpls & Saint Paul)	
Apr	13	Goldy's Run (10 Mile)	
	07	Get In Gear 10K & 2K Run/Walk (splitMinnehaha RP & Mississippi Gorge RP	
Apr		Mpls & Saint Paul)	
May		Walk MS (split-Minnehaha RP & Mississippi Gorge RPMpls & Saint Paul)	
May	/ 13	AIDS Walk (splitMinnehaha RP & Mississippi Gorge RPMpls & Saint Paul) Minneapolis Marathon (splitCentral Mississippi Riverfront RP, Mississippi Gorge	
Jun	2	RP, Minnehaha Pkwy RT)	
oun	_	Life Time Fitness Triathlon (splitChain of Lakes RP, Minnehaha Pkwy RT,	
Jul ¹	13	Nokomis-Hiawatha RP, Mississippi Gorge RPMpls & St Paul)	
Aug		Ragnar Relay/Boom Island	
		YWCA Women's Triathlon (splitNokomis-Hiawatha RP, Minnehaha RP and	

Agency/Park Date	Event	Visits (1,000s)
MINNEAPOLIS PARK & RECREATION BO	OARD: continued	
Mississippi Gorge RP, continued		
A 00	TC Droopt Congar 2 day (aplit Chain of Lakea Minarainni Corne Mala 9 Saint	4.0
Aug 23	TC Breast Cancer 3-day (splitChain of Lakes, Mississippi Gorge-Mpls & Saint Paul) Downtown Dualthon - (splitCentral Mississippi Riverfront RP, Mississippi	1.0
Aug 25	Gorge RP)	2.0
Adg 25	Minneapolis Bike Tour (splitCentral Mississippi Riverfront RP, Chain of Lakes	2.0
	RP, Minnehaha Pkwy RT, Minnehaha RP, Mississippi Gorge RP, Nokomis-	
Sep 15	Hiawatha RP, Theodore Wirth RP, Victory/Wirth Memorial RP, Cedar Lake RT)	0.4
	Women Run the Cities (splitMinnehaha RP, Mississippi Gorge RPMpls & Saint	
Sep 22	Paul)	2.5
Sep 28	NAMI Walk (splitMinnehaha RP, Mississippi Gorge RP)	0.8
Oct 5	Deloitte's United Way Challenge Twin Cities Marathon & TC 10 (splitChain of Lakes RP, Nokomis-Hiawatha RP,	0.3
Oct 6	Minnehaha Pkwy RT, Mississippi Gorge RPMpls & St Paul)	2.4
0010	Historic Riverfront 5K Run Walk (splitCentral Mississippi Riverfront RP,	2.7
Oct 12	Mississippi Gorge RP)	0.5
Northeast Diagonal RT	None	-
Nokomis-Hiawatha RP	TOTAL	47.7
Jan 17	U.S. Pond Hockey Championships	20.0
May 4	Cinco de Mayo 5 Mile	0.5
May 18	Adopt Walk	0.3
May 27	Brian Craft 5K / Nokomis	0.6
Jun 1	24hour FANS Run	0.2
Jun 1	Lymphoma Walk	0.5
Jun 8	Delta Scholarship 5K	0.3
Jun 16	Viking Gridiron Gallup	0.5
Jun 22	Walk/Run for Life	0.3
	Life Time Fitness Triathlon (splitChain of Lakes RP, Minnehaha Pkwy RT,	
Jul 13	Nokomis-Hiawatha RP, Mississippi Gorge RPMpls & St Paul)	3.0
Aug 3	MiracleKids Triathlon	0.5
Aug 40	YWCA Women's Triathlon (splitNokomis-Hiawatha RP, Minnehaha RP and	4.4
Aug 18	Mississippi Gorge RP)	1.1
Sep 7	Minneapolis Monarch Festival and 5K	8.0
	Minneapolis Bike Tour (splitCentral Mississippi Riverfront RP, Chain of Lakes	
0 45	RP, Minnehaha Pkwy RT, Minnehaha RP, Mississippi Gorge RP, Nokomis-	0.4
Sep 15	Hiawatha RP, Theodore Wirth RP, Victory/Wirth Memorial RP, Cedar Lake RT)	0.4
Sep 21	Dash for Dads Twin Cities Marathon & TC 10 (splitChain of Lakes RP, Nokomis-Hiawatha RP,	0.5
Oct 6	Minnehaha Pkwy RT, Mississippi Gorge RPMpls & St Paul)	9.0
Oct 12	Making Strides Against Breast Cancer Walk	1.5
Oct 30	Bolder Options Bolder Dash	0.5
North Mississippi RP	TOTAL	3.0
Jun 8	Accessibility, Inc Rollin Along the River	0.5
Jun 13	Juneteenth	2.0
Sep 8	Plumber's Union Picnic	0.5
Ridgeway Parkway RT	None	-
Ct. Anthony Body D.	Name	
St. Anthony Parkway RT	None	-
Shingle Creek RT	None	-
Theodore Wirth RP	TOTAL	19.4
Jan 5	PreLoppet	0.6
Jan 6	Twin City Championship	0.8
Jan 8	Ski Race	0.4
Jan 9	Ski Race	0.4
Jan 10	Ski Race	0.3
Jan 17	Ski Race	0.3
Jan 19	ABC Relays	3.0
Jan 19	Tour De Twin Cities	0.8
Jan 24	Ski Race	0.3
Jan 28	Ski Race	0.4
Jan 29	Ski Race	0.4
Jan 30	Ski Race	0.4
Jan 31	Ski Race	0.5
Feb 2	City of Lakes Loppet (splitChain of Lakes RP and Theodore Wirth RP)	3.0
Feb 4	High School Sectional Meet	0.9
Feb 5	High School Sectional Meet	0.9
Feb 6	High School Sectional Meet	0.9
Feb 7	High School Sectional Meet Walk for Animals (splitTheodore Wirth RP, Victory Memorial Parkway RT)	0.9 2.0
May 4 Jun 29	Tri-Loppet (splitChain of Lakes RP, Theodore Wirth RP)	0.3
Juli 23	Espect (opin origin or Editoria, Moddoro William)	0.3

lgency/Park		Event	Visits (1,000s)
	PARK & RECREATION BOAR	D: continued	
Ineora	ore Wirth RP, continued	Minneapolis Bike Tour (splitCentral Mississippi Riverfront RP, Chain of Lakes	
		RP, Minnehaha Pkwy RT, Minnehaha RP, Mississippi Gorge RP, Nokomis-	
	Sep 15	Hiawatha RP, Theodore Wirth RP, Victory/Wirth Memorial RP, Cedar Lake RT)	0.4
	Sep 21	Trail Loppet	0.3
	Sep 28	Dave Ryan's Special Olympics 5K	1.2
Victory	Momorial (Wirth) Parkway PT	TOTAL	4.6
Victory	Memorial (Wirth) Parkway RT	Walk for Animals (split between Theodore Wirth RP and Victory Memorial	4.6
	May 4	Parkway RT)	2.0
	Jun 13	Live on the Drive Outdoor Concert	0.5
	Jul 11	Live on the Drive Outdoor Concert	0.5
	Aug 8	Live on the Drive Outdoor Concert	0.4
	Sep 2	MDRA Victory Races Minneapolis Bike Tour (splitCentral Mississippi Riverfront RP, Chain of Lakes	0.8
		RP, Minnehaha Pkwy RT, Minnehaha RP, Mississippi Gorge RP, Nokomis-	
	Sep 15	Hiawatha RP, Theodore Wirth RP, Victory/Wirth Memorial RP, Cedar Lake RT)	0.4
AMOEY COLU			
RAMSEY COUL	NTY: igle-Otter Lakes RP	TOTAL	101,2
Dalu La	All year	TNC Nature Play Area only	37.0
	7 you.	Tamarack Nature - Formal program attendee (including nature pre-school,	
	All year	ECFE, special events and volunteers)	62.3
	Apr 6	Tri Fitness	0.4
	Jun 9	MS Bike Ride (splitBirch Lake RT)	1.5
Rattle C	Creek RP	TOTAL	11.0
Dattie	Jun 5	Corrections Picnic	0.5
	Jun 8	Asian Adult Daycare	0.3
	Jun 23	NACDA	0.5
	Jun 28	Graduation Party	0.5
	Jul 7	St. Mary's	0.4
	Jul 19	Saint Paul Firefighters	0.5
	Jul 20 Jul 27	Family Picnic Family Picnic	0.4 0.5
	Aug 3	Family Picnic	0.5
	Aug 4	AFSCME	0.5
	Aug 8	3M	0.5
	Aug 11	Amalgamated Transit Union	0.3
	Aug 13	3M	0.3
	Aug 19	UAW Retirees SISU Race	0.3 0.5
	Aug 24 Aug 24	Saint Paul Plumbers	0.3
	Aug 24	Susan G. Komen 3-day	1.7
	Aug 25	Pipefitters local 455	0.8
	Aug 29	Tri Metro Conference	0.4
	Sep 28	South Metro Human Services	0.5
	Nov 28	Turkey Trot	0.3
	Oct 11 Dec 17	Night Light Trail Run Ski Meet	0.3
	Dec 17	SKI MICEL	0.3
Birch L	ake RT	TOTAL	1.5
	Jun 9	MS Bike Ride (splitBald Eagle-Otter Lakes RP)	1.5
Bruce V	/ento RT	TOTAL Sugar C. Komon 3. dou/onlit. Cross Vadneis Speil Lake BB. Highway 06 BT.	1.0
	Aug 24	Susan G. Komen 3-day (splitGrass-Vadnais-Snail Lake RP, Highway 96 RT, Keller RP, Trout Brook RT)	1.0
		Relief RF, Flour Blook RF)	1.0
Grass-\	/adnais-Snail Lake RP	TOTAL	1.5
	Jun 1	Frontrunner Events	0.5
	Aug 24	Susan G. Komen 3-day (splitBruce Vento RT, Highway 96 RT, Keller RP, Trout	
		Brook RT)	1.0
Highwa	y 96 RT	TOTAL	1.0
підпіма	Aug 24	Susan G. Komen 3-day (splitBruce Vento RT, Grass-Vadnais-Snail Lake RP,	1.0
	Aug 24	Keller RP, Trout Brook RT)	1.0
Keller R		TOTAL	1.3
	Aug 24	Susan G. Komen 3-day (splitBruce Vento RT, Grass-Vadnais-Snail Lake RP,	
	May 24	Highway 96 RT, Trout Brook RT)	1.0
	May 24	School Picnic - District 622	0.3
Long La	ake RP	TOTAL	22.4
	Feb 2	New Brighton Sportsmen's Show	0.5
	May 25	Eritrean Community Center	0.3
		land dela High Cole and	0.4
	May 29 May 31	Irondale High School Liberty High School	0.4 0.3

Agency/Park Date	Event	Visits (1,000s)
Agency/Park Date RAMSEY COUNTY: continued	LyGit	(1,0003)
Long Lake RP, continued		
Jun 5	Bethlehem Baptist Church	0.4
Jun 8	New Brighton Tri	0.5
Jun 10	Hmong Academy	0.9
Jun 12	Bethlehem Baptist Church	0.4
Jun 16	Family Picnic Minntahoe Company Picnic	0.4 0.5
Jun 21 Jun 26	Bethlehem Baptist Church	0.3
Jun 30	Family Picnic	0.4
Jul 3	Bethlehem Baptist Church	0.4
Jul 18	General Mills	0.6
Jul 24	Bethlehem Baptist Church	0.4
Jul 27	Family Picnic	0.5
Jul 31	Bethlehem Baptist Church	0.4
Aug 6	Par Nuclear	0.3
Aug 10	Stockyard Days	10.0
Aug 16	Bethlehem Baptist Church ADS Group	0.4 0.4
Aug 16 Aug 17	Family Picnic	0.5
Aug 21	Bethlehem Baptist Church	0.4
Aug 23	Firemans Fund	0.3
Aug 24	Silvera Run	0.7
Aug 28	Bethlehem Baptist Church	0.4
Sep 1	Crown Warehouse and Delivery	0.3
Sep 12	TSI	0.5
Sep 14	Norther Lights Greyhound Rescue	0.3
Sep 15	RAGOM	0.3
Sep 20	MSRA	0.5
Rice Creek North RT	None	
Rice Creek West RT	TOTAL	1.2
Jun 8	New Brighton Tri	0.5
Aug 24	Silvera Run	0.7
Tony Schmidt RP	TOTAL	0.3
Aug 24	Bethel	0.3
7 tug 2 +	Solitor	0.0
Trout Brook RT	TOTAL	1.0
Trout Brook RT Aug 24	TOTAL Susan G. Komen 3-day (splitBruce Vento RT, Grass-Vadnais-Snail Lake RP, Hig	1.0 1.0
Aug 24		
Aug 24 CITY OF SAINT PAUL:	Susan G. Komen 3-day (splitBruce Vento RT, Grass-Vadnais-Snail Lake RP, Hig	1.0
Aug 24 CITY OF SAINT PAUL: Bruce Vento RT	Susan G. Komen 3-day (splitBruce Vento RT, Grass-Vadnais-Snail Lake RP, High	1.0 0.3
Aug 24 CITY OF SAINT PAUL:	Susan G. Komen 3-day (splitBruce Vento RT, Grass-Vadnais-Snail Lake RP, Hig	1.0
Aug 24 CITY OF SAINT PAUL: Bruce Vento RT	Susan G. Komen 3-day (splitBruce Vento RT, Grass-Vadnais-Snail Lake RP, High	1.0 0.3
Aug 24 CITY OF SAINT PAUL: Bruce Vento RT Sep 28 Cherokee Heights RP Jan 26 - Jan 30	Susan G. Komen 3-day (splitBruce Vento RT, Grass-Vadnais-Snail Lake RP, High None Nat'l Public Lands Day Winter Carnival Treasure Hunt (5,000 over 5 days)	1.0 0.3 0.3 7.2 5.0
Aug 24 CITY OF SAINT PAUL: Bruce Vento RT Sep 28 Cherokee Heights RP Jan 26 - Jan 30 May 26	None Nat'l Public Lands Day Winter Carnival Treasure Hunt (5,000 over 5 days) Private picnic	1.0 0.3 0.3 7.2 5.0 0.3
Aug 24 CITY OF SAINT PAUL: Bruce Vento RT Sep 28 Cherokee Heights RP Jan 26 - Jan 30 May 26 Jun 14 - 15	None Nat'l Public Lands Day Winter Carnival Treasure Hunt (5,000 over 5 days) Private picnic Graduation events	1.0 0.3 0.3 7.2 5.0 0.3 0.4
Aug 24 CITY OF SAINT PAUL: Bruce Vento RT Sep 28 Cherokee Heights RP Jan 26 - Jan 30 May 26 Jun 14 - 15 Jul 4	None Nat'l Public Lands Day Winter Carnival Treasure Hunt (5,000 over 5 days) Private picnic Graduation events City sponsored event	1.0 0.3 0.3 7.2 5.0 0.3 0.4 0.3
Aug 24 CITY OF SAINT PAUL: Bruce Vento RT Sep 28 Cherokee Heights RP Jan 26 - Jan 30 May 26 Jun 14 - 15 Jul 4 Jul 14 - 15	None Nat'l Public Lands Day Winter Carnival Treasure Hunt (5,000 over 5 days) Private picnic Graduation events City sponsored event Private picnic	1.0 0.3 0.3 7.2 5.0 0.3 0.4 0.3 0.3
Aug 24 CITY OF SAINT PAUL: Bruce Vento RT Sep 28 Cherokee Heights RP Jan 26 - Jan 30 May 26 Jun 14 - 15 Jul 4 Jul 14 - 15 Jul 20	None Nat'l Public Lands Day Winter Carnival Treasure Hunt (5,000 over 5 days) Private picnic Graduation events City sponsored event Private picnic Family gathering	1.0 0.3 0.3 7.2 5.0 0.3 0.4 0.3 0.3 0.3
Aug 24 CITY OF SAINT PAUL: Bruce Vento RT Sep 28 Cherokee Heights RP Jan 26 - Jan 30 May 26 Jun 14 - 15 Jul 4 Jul 14 - 15 Jul 20 Sep 7	None Nat'l Public Lands Day Winter Carnival Treasure Hunt (5,000 over 5 days) Private picnic Graduation events City sponsored event Private picnic Family gathering Private gathering	1.0 0.3 0.3 7.2 5.0 0.3 0.4 0.3 0.3 0.3 0.3 0.3
Aug 24 CITY OF SAINT PAUL: Bruce Vento RT Sep 28 Cherokee Heights RP Jan 26 - Jan 30 May 26 Jun 14 - 15 Jul 4 Jul 14 - 15 Jul 20	None Nat'l Public Lands Day Winter Carnival Treasure Hunt (5,000 over 5 days) Private picnic Graduation events City sponsored event Private picnic Family gathering	1.0 0.3 0.3 7.2 5.0 0.3 0.4 0.3 0.3 0.3
Aug 24 CITY OF SAINT PAUL: Bruce Vento RT Sep 28 Cherokee Heights RP Jan 26 - Jan 30 May 26 Jun 14 - 15 Jul 4 Jul 14 - 15 Jul 20 Sep 7	None Nat'l Public Lands Day Winter Carnival Treasure Hunt (5,000 over 5 days) Private picnic Graduation events City sponsored event Private picnic Family gathering Private gathering	1.0 0.3 0.3 7.2 5.0 0.3 0.4 0.3 0.3 0.3 0.3 0.3
Aug 24 CITY OF SAINT PAUL: Bruce Vento RT Sep 28 Cherokee Heights RP Jan 26 - Jan 30 May 26 Jun 14 - 15 Jul 4 Jul 14 - 15 Jul 20 Sep 7 Sep 14 Como RP, Zoo & Conservatory SRF All Year	None Nat'l Public Lands Day Winter Carnival Treasure Hunt (5,000 over 5 days) Private picnic Graduation events City sponsored event Private picnic Family gathering Private gathering Church event TOTAL Como Education events/classes including Lil Explorers	1.0 0.3 0.3 7.2 5.0 0.3 0.4 0.3 0.3 0.3 0.3
Aug 24 CITY OF SAINT PAUL: Bruce Vento RT Sep 28 Cherokee Heights RP Jan 26 - Jan 30 May 26 Jun 14 - 15 Jul 4 Jul 14 - 15 Jul 20 Sep 7 Sep 14 Como RP, Zoo & Conservatory SRF All Year All Year	None Nat'l Public Lands Day Winter Carnival Treasure Hunt (5,000 over 5 days) Private picnic Graduation events City sponsored event Private picnic Family gathering Private gathering Church event TOTAL Como Education events/classes including Lil Explorers Music Under Glass/Groovin' Garden	1.0 0.3 0.3 7.2 5.0 0.3 0.4 0.3 0.3 0.3 0.3 411.5 29.4 3.6
Aug 24 CITY OF SAINT PAUL: Bruce Vento RT Sep 28 Cherokee Heights RP Jan 26 - Jan 30 May 26 Jun 14 - 15 Jul 4 Jul 14 - 15 Jul 20 Sep 7 Sep 14 Como RP, Zoo & Conservatory SRF All Year All Year Winter	None Nat'l Public Lands Day Winter Carnival Treasure Hunt (5,000 over 5 days) Private picnic Graduation events City sponsored event Private picnic Family gathering Private gathering Church event TOTAL Como Education events/classes including Lil Explorers Music Under Glass/Groovin' Garden Como Downhill Ski (Enterprise Facility) ski meets & lessons	1.0 0.3 0.3 7.2 5.0 0.3 0.4 0.3 0.3 0.3 0.3 0.3 411.5 29.4 3.6 2.1
Aug 24 CITY OF SAINT PAUL: Bruce Vento RT Sep 28 Cherokee Heights RP Jan 26 - Jan 30 May 26 Jun 14 - 15 Jul 4 Jul 14 - 15 Jul 20 Sep 7 Sep 14 Como RP, Zoo & Conservatory SRF All Year All Year Winter Jan 1	None Nat'l Public Lands Day Winter Carnival Treasure Hunt (5,000 over 5 days) Private picnic Graduation events City sponsored event Private picnic Family gathering Private gathering Church event TOTAL Como Education events/classes including Lil Explorers Music Under Glass/Groovin' Garden Como Downhill Ski (Enterprise Facility) ski meets & lessons Noon Year's Celebration	1.0 0.3 0.3 7.2 5.0 0.3 0.4 0.3 0.3 0.3 0.3 411.5 29.4 3.6 2.1 3.3
Aug 24 CITY OF SAINT PAUL: Bruce Vento RT Sep 28 Cherokee Heights RP Jan 26 - Jan 30 May 26 Jun 14 - 15 Jul 4 Jul 14 - 15 Jul 20 Sep 7 Sep 14 Como RP, Zoo & Conservatory SRF All Year All Year Winter Jan 1 Jan 19 - 21	None Nat'l Public Lands Day Winter Carnival Treasure Hunt (5,000 over 5 days) Private picnic Graduation events City sponsored event Private picnic Family gathering Private gathering Church event TOTAL Como Education events/classes including Lil Explorers Music Under Glass/Groovin' Garden Como Downhill Ski (Enterprise Facility) ski meets & lessons Noon Year's Celebration Arctic Blast	1.0 0.3 0.3 7.2 5.0 0.3 0.4 0.3 0.3 0.3 0.3 411.5 29.4 3.6 2.1 3.3 7.2
Aug 24 CITY OF SAINT PAUL: Bruce Vento RT Sep 28 Cherokee Heights RP Jan 26 - Jan 30 May 26 Jun 14 - 15 Jul 4 Jul 14 - 15 Jul 20 Sep 7 Sep 14 Como RP, Zoo & Conservatory SRF All Year All Year Winter Jan 1 Jan 19 - 21 Jan 25 - 27	None Nat'l Public Lands Day Winter Carnival Treasure Hunt (5,000 over 5 days) Private picnic Graduation events City sponsored event Private picnic Family gathering Private gathering Church event TOTAL Como Education events/classes including Lil Explorers Music Under Glass/Groovin' Garden Como Downhill Ski (Enterprise Facility) ski meets & lessons Noon Year's Celebration Arctic Blast Gotta Go, Gotta Throw	1.0 0.3 0.3 7.2 5.0 0.3 0.4 0.3 0.3 0.3 0.3 411.5 29.4 3.6 2.1 3.3 7.2 1.0
Aug 24 CITY OF SAINT PAUL: Bruce Vento RT Sep 28 Cherokee Heights RP Jan 26 - Jan 30 May 26 Jun 14 - 15 Jul 4 Jul 14 - 15 Jul 20 Sep 7 Sep 14 Como RP, Zoo & Conservatory SRF All Year All Year Winter Jan 1 Jan 19 - 21 Jan 25 - 27 Jan 28 - 29	None Nat'l Public Lands Day Winter Carnival Treasure Hunt (5,000 over 5 days) Private picnic Graduation events City sponsored event Private picnic Family gathering Private gathering Church event TOTAL Como Education events/classes including Lil Explorers Music Under Glass/Groovin' Garden Como Downhill Ski (Enterprise Facility) ski meets & lessons Noon Year's Celebration Arctic Blast Gotta Go, Gotta Throw Winter Carnival Orchid Show	1.0 0.3 0.3 7.2 5.0 0.3 0.4 0.3 0.3 0.3 0.3 411.5 29.4 3.6 2.1 3.3 7.2 1.0 2.6
Aug 24 CITY OF SAINT PAUL: Bruce Vento RT Sep 28 Cherokee Heights RP Jan 26 - Jan 30 May 26 Jun 14 - 15 Jul 4 Jul 14 - 15 Jul 20 Sep 7 Sep 14 Como RP, Zoo & Conservatory SRF All Year All Year Winter Jan 1 Jan 19 - 21 Jan 25 - 27 Jan 28 - 29 Jan 12 - 13	None Nat'l Public Lands Day Winter Carnival Treasure Hunt (5,000 over 5 days) Private picnic Graduation events City sponsored event Private picnic Family gathering Private gathering Church event TOTAL Como Education events/classes including Lil Explorers Music Under Glass/Groovin' Garden Como Downhill Ski (Enterprise Facility) ski meets & lessons Noon Year's Celebration Arctic Blast Gotta Go, Gotta Throw Winter Carnival Orchid Show Winter Flower Show	1.0 0.3 0.3 7.2 5.0 0.3 0.4 0.3 0.3 0.3 0.3 411.5 29.4 3.6 2.1 3.3 7.2 1.0 2.6 4.0
Aug 24 CITY OF SAINT PAUL: Bruce Vento RT Sep 28 Cherokee Heights RP Jan 26 - Jan 30 May 26 Jun 14 - 15 Jul 4 Jul 14 - 15 Jul 20 Sep 7 Sep 14 Como RP, Zoo & Conservatory SRF All Year All Year Winter Jan 1 Jan 19 - 21 Jan 25 - 27 Jan 28 - 29	None Nat'l Public Lands Day Winter Carnival Treasure Hunt (5,000 over 5 days) Private picnic Graduation events City sponsored event Private picnic Family gathering Private gathering Church event TOTAL Como Education events/classes including Lil Explorers Music Under Glass/Groovin' Garden Como Downhill Ski (Enterprise Facility) ski meets & lessons Noon Year's Celebration Arctic Blast Gotta Go, Gotta Throw Winter Carnival Orchid Show	1.0 0.3 0.3 7.2 5.0 0.3 0.4 0.3 0.3 0.3 0.3 411.5 29.4 3.6 2.1 3.3 7.2 1.0 2.6
Aug 24 CITY OF SAINT PAUL: Bruce Vento RT Sep 28 Cherokee Heights RP Jan 26 - Jan 30 May 26 Jun 14 - 15 Jul 4 Jul 14 - 15 Jul 20 Sep 7 Sep 14 Como RP, Zoo & Conservatory SRF All Year Winter Jan 1 Jan 19 - 21 Jan 25 - 27 Jan 28 - 29 Jan 12 - 13 Feb 9	None Nat'l Public Lands Day Winter Carnival Treasure Hunt (5,000 over 5 days) Private picnic Graduation events City sponsored event Private picnic Family gathering Private gathering Church event TOTAL Como Education events/classes including Lil Explorers Music Under Glass/Groovin' Garden Como Downhill Ski (Enterprise Facility) ski meets & lessons Noon Year's Celebration Arctic Blast Gotta Go, Gotta Throw Winter Carnival Orchid Show Winter Flower Show Valentine's 5K	1.0 0.3 0.3 7.2 5.0 0.3 0.4 0.3 0.3 0.3 0.3 0.3 411.5 29.4 3.6 2.1 3.3 7.2 1.0 2.6 4.0 0.3
Aug 24 CITY OF SAINT PAUL: Bruce Vento RT Sep 28 Cherokee Heights RP Jan 26 - Jan 30 May 26 Jun 14 - 15 Jul 4 Jul 14 - 15 Jul 20 Sep 7 Sep 14 Como RP, Zoo & Conservatory SRF All Year All Year Winter Jan 1 Jan 19 - 21 Jan 25 - 27 Jan 28 - 29 Jan 12 - 13 Feb 9 Feb 14	None Nat'l Public Lands Day Winter Carnival Treasure Hunt (5,000 over 5 days) Private picnic Graduation events City sponsored event Private picnic Family gathering Private gathering Church event TOTAL Como Education events/classes including Lil Explorers Music Under Glass/Groovin' Garden Como Downhill Ski (Enterprise Facility) ski meets & lessons Noon Year's Celebration Arctic Blast Gotta Go, Gotta Throw Winter Flower Show Valentine's 5 K Valentine's at Conservatory Rainforest Revel Mn. Parent Camp Fair	1.0 0.3 0.3 7.2 5.0 0.3 0.4 0.3 0.3 0.3 0.3 411.5 29.4 3.6 2.1 3.3 7.2 1.0 2.6 4.0 0.3 0.5
Aug 24 CITY OF SAINT PAUL: Bruce Vento RT Sep 28 Cherokee Heights RP Jan 26 - Jan 30 May 26 Jun 14 - 15 Jul 4 Jul 14 - 15 Jul 20 Sep 7 Sep 14 Como RP, Zoo & Conservatory SRF All Year All Year Winter Jan 1 Jan 19 - 21 Jan 25 - 27 Jan 28 - 29 Jan 12 - 13 Feb 9 Feb 14 Feb 16 - 17 Feb 23 Mar. 17	None Nat'l Public Lands Day Winter Carnival Treasure Hunt (5,000 over 5 days) Private picnic Graduation events City sponsored event Private picnic Family gathering Private gathering Church event TOTAL Como Education events/classes including Lil Explorers Music Under Glass/Groovin' Garden Como Downhill Ski (Enterprise Facility) ski meets & lessons Noon Year's Celebration Arctic Blast Gotta Go, Gotta Throw Winter Carnival Orchid Show Winter Flower Show Valentine's 5K Valentine's 5K Valentine's at Conservatory Rainforest Revel Mn. Parent Camp Fair St. Patrick's Day 5K	1.0 0.3 0.3 7.2 5.0 0.3 0.4 0.3 0.3 0.3 0.3 0.3 411.5 29.4 3.6 2.1 3.3 7.2 1.0 2.6 4.0 0.3 0.5 12.3 1.5 0.5
Aug 24 CITY OF SAINT PAUL: Bruce Vento RT Sep 28 Cherokee Heights RP Jan 26 - Jan 30 May 26 Jun 14 - 15 Jul 4 Jul 14 - 15 Jul 20 Sep 7 Sep 14 Como RP, Zoo & Conservatory SRF All Year All Year Winter Jan 1 Jan 19 - 21 Jan 25 - 27 Jan 28 - 29 Jan 12 - 13 Feb 9 Feb 14 Feb 16 - 17 Feb 23 Mar. 17 Mar 23 - 24	None Nat'l Public Lands Day Winter Carnival Treasure Hunt (5,000 over 5 days) Private picnic Graduation events City sponsored event Private picnic Family gathering Private gathering Church event TOTAL Como Education events/classes including Lil Explorers Music Under Glass/Groovin' Garden Como Downhill Ski (Enterprise Facility) ski meets & lessons Noon Year's Celebration Arctic Blast Gotta Go, Gotta Throw Winter Carnival Orchid Show Winter Flower Show Valentine's 5K Valentine's at Conservatory Rainforest Revel Mn. Parent Camp Fair St. Patrick's Day 5K Spring Fling & Opening Spring Flower Show	1.0 0.3 0.3 7.2 5.0 0.3 0.4 0.3 0.3 0.3 0.3 411.5 29.4 3.6 2.1 3.3 7.2 1.0 2.6 4.0 0.3 0.5 12.3 1.5 0.5
Aug 24 CITY OF SAINT PAUL: Bruce Vento RT Sep 28 Cherokee Heights RP Jan 26 - Jan 30 May 26 Jun 14 - 15 Jul 4 Jul 14 - 15 Jul 20 Sep 7 Sep 14 Como RP, Zoo & Conservatory SRF All Year All Year Winter Jan 1 Jan 19 - 21 Jan 25 - 27 Jan 28 - 29 Jan 12 - 13 Feb 9 Feb 14 Feb 16 - 17 Feb 23 Mar. 17 Mar 23 - 24 Apr 13	None Nat'l Public Lands Day Winter Carnival Treasure Hunt (5,000 over 5 days) Private picnic Graduation events City sponsored event Private picnic Family gathering Private gathering Church event TOTAL Como Education events/classes including Lil Explorers Music Under Glass/Groovin' Garden Como Downhill Ski (Enterprise Facility) ski meets & lessons Noon Year's Celebration Arctic Blast Gotta Go, Gotta Throw Winter Carnival Orchid Show Winter Flower Show Valentine's at Conservatory Rainforest Revel Mn. Parent Camp Fair St. Patrick's Day 5K Spring Fling & Opening Spring Flower Show Ordway Garden Preview	1.0 0.3 0.3 7.2 5.0 0.3 0.4 0.3 0.3 0.3 0.3 0.3 411.5 29.4 3.6 2.1 3.3 7.2 1.0 2.6 4.0 0.3 0.5 12.3 1.5 0.5 15.0 7.9
Aug 24 CITY OF SAINT PAUL: Bruce Vento RT Sep 28 Cherokee Heights RP Jan 26 - Jan 30 May 26 Jun 14 - 15 Jul 4 Jul 14 - 15 Jul 20 Sep 7 Sep 14 Como RP, Zoo & Conservatory SRF All Year All Year Winter Jan 1 Jan 19 - 21 Jan 25 - 27 Jan 28 - 29 Jan 12 - 13 Feb 9 Feb 14 Feb 16 - 17 Feb 23 Mar. 17 Mar 23 - 24 Apr 13 Apr 19 - 21	None Nat'l Public Lands Day Winter Carnival Treasure Hunt (5,000 over 5 days) Private picnic Graduation events City sponsored event Private picnic Family gathering Private gathering Church event TOTAL Como Education events/classes including Lil Explorers Music Under Glass/Groovin' Garden Como Downhill Ski (Enterprise Facility) ski meets & lessons Noon Year's Celebration Arctic Blast Gotta Go, Gotta Throw Winter Carnival Orchid Show Winter Flower Show Valentine's 5K Valentine's at Conservatory Rainforest Revel Mn. Parent Camp Fair St. Patrick's Day 5K Spring Fling & Opening Spring Flower Show Ordway Garden Perview Ordway Garden Perview Ordway Garden Party for the Planet	1.0 0.3 0.3 7.2 5.0 0.3 0.4 0.3 0.3 0.3 0.3 0.3 411.5 29.4 3.6 2.1 3.3 7.2 1.0 2.6 4.0 0.3 0.5 12.3 1.5 0.5 15.0 7.9 20.1
Aug 24 CITY OF SAINT PAUL: Bruce Vento RT Sep 28 Cherokee Heights RP Jan 26 - Jan 30 May 26 Jun 14 - 15 Jul 4 Jul 14 - 15 Jul 20 Sep 7 Sep 14 Como RP, Zoo & Conservatory SRF All Year All Year Winter Jan 1 Jan 19 - 21 Jan 25 - 27 Jan 28 - 29 Jan 12 - 13 Feb 9 Feb 14 Feb 16 - 17 Feb 23 Mar. 17 Mar 23 - 24 Apr 13 Apr 19 - 21 Apr 20	None Nat'l Public Lands Day Winter Carnival Treasure Hunt (5,000 over 5 days) Private picnic Graduation events City sponsored event Private picnic Family gathering Private gathering Church event TOTAL Como Education events/classes including Lil Explorers Music Under Glass/Groovin' Garden Como Downhill Ski (Enterprise Facility) ski meets & lessons Noon Year's Celebration Arctic Blast Gotta Go, Gotta Throw Winter Carnival Orchid Show Winter Flower Show Valentine's at Conservatory Rainforest Revel Mn. Parent Camp Fair St. Patrick's Day 5K Spring Fling & Opening Spring Flower Show Ordway Garden Party for the Planet NARAL Pro-Choice MN Walk/Run	1.0 0.3 0.3 0.3 7.2 5.0 0.3 0.4 0.3 0.3 0.3 0.3 0.3 411.5 29.4 3.6 2.1 3.3 7.2 1.0 2.6 4.0 0.3 0.5 12.3 1.5 0.5 15.0 7.9 20.1 0.3
Aug 24 CITY OF SAINT PAUL: Bruce Vento RT Sep 28 Cherokee Heights RP Jan 26 - Jan 30 May 26 Jun 14 - 15 Jul 4 Jul 14 - 15 Jul 20 Sep 7 Sep 14 Como RP, Zoo & Conservatory SRF All Year All Year Winter Jan 1 Jan 19 - 21 Jan 25 - 27 Jan 28 - 29 Jan 12 - 13 Feb 9 Feb 14 Feb 16 - 17 Feb 23 Mar. 17 Mar 23 - 24 Apr 13 Apr 19 - 21 Apr 20 Apr 27 - 28	None Nat'l Public Lands Day Winter Carnival Treasure Hunt (5,000 over 5 days) Private picnic Graduation events City sponsored event Private picnic Family gathering Private gathering Church event TOTAL Como Education events/classes including Lil Explorers Music Under Glass/Groovin' Garden Como Downhill Ski (Enterprise Facility) ski meets & lessons Noon Year's Celebration Arctic Blast Gotta Go, Gotta Throw Winter Carnival Orchid Show Winter Flower Show Valentine's 5K Valentine's at Conservatory Rainforest Revel Mn. Parent Camp Fair St. Patrick's Day 5K Spring Fling & Opening Spring Flower Show Ordway Garden Preview Ordway Garden Party for the Planet NARAL Pro-Choice MN Walk/Run March for Babies	1.0 0.3 0.3 0.3 0.3 0.4 0.3 0.3 0.3 0.3 0.3 0.3 411.5 29.4 3.6 2.1 3.3 7.2 1.0 2.6 4.0 0.3 0.5 12.3 1.5 0.5 15.0 7.9 20.1 0.3 6.0
Aug 24 CITY OF SAINT PAUL: Bruce Vento RT Sep 28 Cherokee Heights RP Jan 26 - Jan 30 May 26 Jun 14 - 15 Jul 4 Jul 14 - 15 Jul 20 Sep 7 Sep 14 Como RP, Zoo & Conservatory SRF All Year All Year Winter Jan 1 Jan 19 - 21 Jan 25 - 27 Jan 28 - 29 Jan 12 - 13 Feb 9 Feb 14 Feb 16 - 17 Feb 23 Mar. 17 Mar 23 - 24 Apr 13 Apr 19 - 21 Apr 20 Apr 27 - 28 May 5	None Nat'l Public Lands Day Winter Carnival Treasure Hunt (5,000 over 5 days) Private picnic Graduation events City sponsored event Private picnic Family gathering Private gathering Church event TOTAL Como Education events/classes including Lil Explorers Music Under Glass/Groovin' Garden Como Downhill Ski (Enterprise Facility) ski meets & lessons Noon Year's Celebration Arctic Blast Gotta Go, Gotta Throw Winter Carnival Orchid Show Winter Flower Show Valentine's 5K Valentine's at Conservatory Rainforest Revel Mn. Parent Camp Fair St. Patrick's Day 5K Spring Fling & Opening Spring Flower Show Ordway Garden Preview Ordway Garden Party for the Planet NARAL Pro-Choice MN Walk/Run March for Babies Northern Voices Walk/Run	1.0 0.3 0.3 0.3 0.3 0.3 0.3 0.3 0.3 0.3
Aug 24 CITY OF SAINT PAUL: Bruce Vento RT Sep 28 Cherokee Heights RP Jan 26 - Jan 30 May 26 Jun 14 - 15 Jul 4 Jul 14 - 15 Jul 20 Sep 7 Sep 14 Como RP, Zoo & Conservatory SRF All Year All Year Winter Jan 1 Jan 19 - 21 Jan 25 - 27 Jan 28 - 29 Jan 12 - 13 Feb 9 Feb 14 Feb 16 - 17 Feb 23 Mar. 17 Mar 23 - 24 Apr 13 Apr 19 - 21 Apr 20 Apr 27 - 28	None Nat'l Public Lands Day Winter Carnival Treasure Hunt (5,000 over 5 days) Private picnic Graduation events City sponsored event Private picnic Family gathering Private gathering Church event TOTAL Como Education events/classes including Lil Explorers Music Under Glass/Groovin' Garden Como Downhill Ski (Enterprise Facility) ski meets & lessons Noon Year's Celebration Arctic Blast Gotta Go, Gotta Throw Winter Carnival Orchid Show Winter Flower Show Valentine's 5K Valentine's at Conservatory Rainforest Revel Mn. Parent Camp Fair St. Patrick's Day 5K Spring Fling & Opening Spring Flower Show Ordway Garden Preview Ordway Garden Party for the Planet NARAL Pro-Choice MN Walk/Run March for Babies	1.0 0.3 0.3 0.3 0.3 0.4 0.3 0.3 0.3 0.3 0.3 0.3 411.5 29.4 3.6 2.1 3.3 7.2 1.0 2.6 4.0 0.3 0.5 12.3 1.5 0.5 15.0 7.9 20.1 0.3 6.0

Agency/Park Date	Event	Visits (1,000s)
SAINT PAUL: continued		
Como RP, continued		
May 12 - Sep. 1	Music In The Parks	6.8
May 17 - 18	Twin cities Marathon Walk/Run	2.5
May 18 May 25 - 27	Twin Cities Public Television Day at Como Gingerbread Show	10.6 1.2
May 31	South High School	0.3
Jun 1 - 2	Gorilla Forest Preview	23.1
Jun 2	American Lung Assn. Walk/Run	0.3
Jun 3	Dugsi Academy	0.3
Jun 4	Anthony Middle School	0.3
Jun 6	Twin Cities German Emmersion School	0.3
Jun 6 - 9	Gorilla Forest Grand Opening	21.4
Jun 11 - Aug 17 Jun 16 - 17	Como Lakeside Theater Performances Edible Garden Celebration	4.6
Jun 18 - 17 Jun 18	Kowalski's Summer Picnic	16.2 0.3
Jun 20	Dakota Communities Private Event	0.3
Jun 23	Walk/Run	1.1
Jun 24	ARC of Greater Twin Cities Private Gathering	0.3
Jul 5	Hmong Freedon Celebration- Lao Family of MN set-up	2.0
Jul 6	Hmong Freedon Celebration - Lao Family of MN event	43.0
Jul 7	Hmong Freedon Celebration - Lao Family of MN event	45.0
Jul 8	Hmong Freedon Celebration - Lao Family of MN tear-down	2.0
Jul 11 - 21	Rosetown Theater at Como Lakeside Pavilion Piercing Faith Church	2.0
Jul 14 Jul 16	Private Picnic	0.3 0.3
Jul 19	Sunset Affair	0.5
Jul 23	Rein in Sarcoma	0.8
Aug 8	Epilepsy Foundation of MN Walk/Run	1.8
Aug 9	Lancer Catering Private Event	0.3
Aug 18	Japanese Lantern Lighting Festival	6.1
Aug 20	City Employee Cook-Out	0.3
Aug 21	City Employee Cook-Out	0.3
Sept 7 - Nov. 3	Tarantula's Up Close & Live	8.4
Sep 8	Saint Paul Classic Bike Tour (split Hidden Falls-Crosby Farm RP, Indian Mounds RP, Mississippi Gorge RP, Phalen RP, and Dakota County Mississippi River RT) American Foundation for Suicide Prevention	1.0
Sep 15 Sep 21	Camp Odayin Walk/Run	2.0 1.5
Sep 28	Big Brothers / Big Sisters Private Event	1.3
Sep 29	Down Syndrome Association Walk/Run	0.3
Oct 5	UMN NROTC Walk/Run	0.3
Oct 5	MN Parent Education Resource Fair	1.7
Oct 12 - 13	Fall Flower Show	11.5
Oct 19 - 20	Zoo Boo	6.5
Oct 25 - 27	Zoo Boo	10.0
Oct 26 Nov 9 - 11	Halloween Fearless 5K	0.3
Nov 9 - 11 Nov 11 - 17	Orangutan Awareness Ikebana Show	5.5 7.9
Nov 28	Thanksgiving Day 5K	0.5
Dec. 5	Bouquets Wine Tasting	0.5
Dec. 7 - 8	Holiday Flower Show	1.6
Dec 31	Noon Year's Eve	1.5
May - Aug	Music In The Park/Rosetown Theater/Hillcrest Community Theater	24.0
Hidden Falls-Crosby Farm RP	TOTAL	11.7
Aug 17	Night Owl Classic	0.7
7.0g 17	Saint Paul Classic Bike Tour (split Como RP, Indian Mounds RP,	0.7
Sep 8	Mississippi Gorge RP, Phalen RP, and Dakota County Mississippi River	1.0
Sep 29 - Nov 8	RT) Barebones Productions	10.0
Indian Mounds RP	TOTAL	4.5
Jul 4	Fireworks viewing location	3.0
Aug 24	United Endurance Walk/Run Saint Paul Classic Bike Tour (splitComo RP, Hidden Falls-Crosby Farm	0.5
Sep 8	RP, Mississippi Gorge RP, Phalen RP, and Dakota County Mississippi	1.0
Оер о	River RT)	1.0
Lilydale-Harriet Island RP	TOTAL	305.2
All Year	Padelford Park Excursions	96.0
All Year	Wigington Pavilion Private Events	26.0
All Year	Other Private Events	5.5
All Year	Walks/Runs under 1,000 people	2.2
All Year	Music/Movies In The Park	1.3
May 4	Run or Dye	8.0
May 25	Fast & Furry 5K	0.3
Jun 1 - Aug 31	Movies In The Park	0.3
Jun 1 Jun 9	Tour de Cure Walk/Run Crohns and Colitis	0.5 0.5
Juli 9	Croning and Contro	0.5

Agency/Park	Date	Event (Visits (1,000s
SAINT PAUL:			
Lilydale	-Harriet Island RP, continued	MAN On the	4.0
	Jun 14 Jun 14 & 21	MN Opera Star of the North Games - LaCrosse	4.0 1.1
	Jun 21 & 22	Time To Fly	5.0
	Jul 4	Fireworks	30.0
	Jul 19 - 20	Beer Dabbler	3.0
	Aug 3	Inline Marathon	1.5
	Aug 6 - 13	Irish Fair	80.0
	Aug 30 - 31	Women Rock! Marathon	8.0
	Sep 15	Bark & Rec. Day	0.5
	Sep 29 Oct 19	Walk For hope Boo Run	2.0 0.3
	Oct 25 - 26	Monster Dash	17.0
	Nov 3	Chocoholic Frolic	3.5
	Nov 26 - 28	Turkey Trot	4.2
	Nov 30	Ugly Sweater 5K	4.0
	Dec 21	Jumpin' Jack Frost 5K	0.5
Mississ	sinni Cargo BB	TOTAL	20.1
IVIISSISS	sippi Gorge RP Jan 1	Polar Dash Walk/Run (SplitMississippi GorgeMinneapolis & Saint Paul)	28.2 0.6
	Mar 16	Get Lucky Marathon	3.0
	Apr 13	Goldy's Run (SplitMississippi GorgeMinneapolis & Saint Paul)	1.5
		Get In Gear Walk/Run (splitMinnehaha RP & Mississippi GorgeMinneapolis	
	Apr 27	& Saint Paul)	2.0
		National MS Society Walk/Run (splitMinnehaha RP & Mississippi Gorge	
	May 5	Minneapolis & Saint Paul)	4.0
	May 19	Minnesota AIDS Walk (splitMinnehaha RP & Mississippi GorgeMpls & Saint Paul)	3.0
	Jun 12	Nature Valley Grand Prix - Time Trials	1.0
	Juli 12	Lifetime Fitness Walk/Run (splitChain of Lakes RP, Minnehaha Parkway RT,	1.0
	Jul 13	Nokomis-Hiawatha RP, Mississippi Gorge RPMinnapolis)	3.0
	Aug 17	Night Owl Classic	0.8
		YWCA Walk/Run (splitMinnehaha RP, Nokomis-Hiawatha RP, Mississippi Gorge	
	Aug 18	RPMinneapolis)	1.1
	4 00	Susan G. Komen Walk For The Cure (splitChain of Lakes RP, Mississippi Gorge	4.0
	Aug 23	RPMinneaplis)	1.0
	Sep 8	Saint Paul Classic Bike Tour (splitComo, Hidden Falls-Crosby Farm, Indian Mounds, Phalen, and Dakota County Mississippi River RT)	1.0
	Sep 14	Lifetime Fitness Walk/Run	0.4
	Sep 21	Lululemon Walk/Run	1.2
	Sep 22	Anderson Race Mgmt. Walk/Run	2.0
	Oct 5	Twin Cities Marathon - set up	0.2
	Oct 6	Twin Cities Marathon - race day	2.4
Phalen	RP	TOTAL	59.8
i naich	Apr 28	Disabled American Vets Walk/Run	0.5
	May 4	Officer Joe Plant Memorial	0.5
	May 11	Musella Foundation Walk/Run	0.5
	May 18	Friends of FANA Walk/Run	0.3
	May 31 - Jun 1	Ramsey County Watershed District - Waterfest	2.0
	Jun 14	HOPE Community Academy Picnic	0.3
	Jun 20	Music In The Parks	0.3
	Jun 23	Charities Challenge Walk/Run	0.3
	Jul 4 Jul 4	Charities Challenge Walk/Run Music In The Parks	0.3
	Jul 13	Dragon Boat Festival	5.0
	Jul 14	Dragon Boat Festival	5.0
	Jul 18	Music In The Parks	0.3
	Jul 20	DSMA Ethiopian Orthodox Walk/Run	0.4
	Jul 25	Music In The Parks	0.3
	Jul 28	Rockin' East Side 5K Walk/Run	0.3
	Jul 31	Family Fun Day	0.5
	Aug 3	Carpenters Local #32 Picnic	0.4
	Aug 7	Summer Blast Art In The Park	0.3
	Aug 10	Coco's Heart Dog Rescue Walk/Run Private Event	0.3
	Aug 10 Aug 18	Vacation Sports Triathalon	1.0
	Aug 22	Saint Paul Parks & Recreation Event	0.3
	Sep 7	Cure Search Walk/Run	0.5
	Sep 7	Wedding - Private Event	0.3
	•	St. Paul Classic Bike Tour (Split with Como, Hidden Falls-Crosby Farm, Indian	
	Sep 8	Mounds, Mississippi Gorge, and Dakota County Mississippi River RT)	1.0
	Sep 21	Kris Goldade Walk/Run	0.3
	Sep 28	Finding The True Cross Ethiopian Bonfire	1.0
	Sep 29	MMRF 5K Walk/Run	1.0
	Oct 12	ALS Association Walk/Run	1.0
	Nov 26 - Dec 31	Holiday Lights	25.0

Agency/Park SAINT PAUL:		Event	Visits (1,000s)
	I Morgan RT	TOTAL	5.0
Oumao	Aug 9 - 13	Irish Fair	2.5
	Aug 30 - 31	Women Rock! Marathon	1.0
	Oct. 25 - 26	Monster Dash	1.0
	Nov. 28	Turkey Trot	0.5
SCOTT COUN		TOTAL	
Cedar I	Lake Farm RP	TOTAL	7.1
	Year Long	Formal program visits not counted in regular sample and not part of other special events	1.5
	May 4	Vogel Picnic	0.3
	Jul 20	MidSummer Festival	2.5
	Aug 17	Auringer Picnic	0.3
	Sep 14	Geyen Picnic	0.3
	Sep 24	New Prague Cross Country Race	1.0
	Oct 15	New Prague Cross Country Race	1.2
Scott C	County RT	None	-
Spring	Lake RP	TOTAL	3.6
	Winter	Snowmobile trail use	3.6
	S - SCOTT COUNTY:		
Cleary	Lake RP	TOTAL	2.7
	Year Long	Formal program visits not counted in regular sample and not part of other special events	0.3
	Winter	Snowmobile trail use	1.8
	Jan 25	Kids Company Program	0.3
	Aug 3	Dakotah Sport and Fitness Triathlon	0.3
Murphy	y-Hanrehan PR	TOTAL	1.7
	Year Long	Formal program visits not counted in regular sample and not part of other special	0.4
		events	
	Winter	Snowmobile trail use	0.6
	Jul 17	Endless Summer Race	0.4
	Sep 14	Woodsy Race	0.3
	S PARK DISTRICT:	TOTAL	00.5
THREE RIVER Baker I	PR	TOTAL Formal program visits not counted in regular sample and not part of other special	26.5
		TOTAL Formal program visits not counted in regular sample and not part of other special events	26.5 3.8
	PR	Formal program visits not counted in regular sample and not part of other special	
	PR Year Long	Formal program visits not counted in regular sample and not part of other special events	3.8
Baker I	Year Long School Year	Formal program visits not counted in regular sample and not part of other special events School groups at education center	3.8 21.5
Baker I Basset	PR Year Long School Year Winter	Formal program visits not counted in regular sample and not part of other special events School groups at education center Snowmobile trail use	3.8 21.5 1.2
Baker I Basset	PR Year Long School Year Winter t Creek RT	Formal program visits not counted in regular sample and not part of other special events School groups at education center Snowmobile trail use None	3.8 21.5
Baker I Basset	PR Year Long School Year Winter t Creek RT Lake RP	Formal program visits not counted in regular sample and not part of other special events School groups at education center Snowmobile trail use None TOTAL	3.8 21.5 1.2 - 0.5
Baker I Basset	PR Year Long School Year Winter t Creek RT Lake RP Year Long	Formal program visits not counted in regular sample and not part of other special events School groups at education center Snowmobile trail use None TOTAL Formal program visits not counted in regular sample and not part of other special	3.8 21.5 1.2 - 0.5
Baker I Basset Bryant	PR Year Long School Year Winter t Creek RT Lake RP Year Long	Formal program visits not counted in regular sample and not part of other special events School groups at education center Snowmobile trail use None TOTAL Formal program visits not counted in regular sample and not part of other special events	3.8 21.5 1.2 - 0.5 0.5
Baker I Basset Bryant	PR Year Long School Year Winter t Creek RT Lake RP Year Long PR	Formal program visits not counted in regular sample and not part of other special events School groups at education center Snowmobile trail use None TOTAL Formal program visits not counted in regular sample and not part of other special events TOTAL Formal program visits not counted in regular sample and not part of other special events	3.8 21.5 1.2 - 0.5 0.5
Baker I Basset Bryant	PR Year Long School Year Winter t Creek RT Lake RP Year Long PR Year Long School Year	Formal program visits not counted in regular sample and not part of other special events School groups at education center Snowmobile trail use None TOTAL Formal program visits not counted in regular sample and not part of other special events TOTAL Formal program visits not counted in regular sample and not part of other special events School groups at education center	3.8 21.5 1.2 - 0.5 0.5 18.5 6.3 9.7
Baker I Basset Bryant	Year Long School Year Winter t Creek RT Lake RP Year Long PR Year Long School Year Winter	Formal program visits not counted in regular sample and not part of other special events School groups at education center Snowmobile trail use None TOTAL Formal program visits not counted in regular sample and not part of other special events TOTAL Formal program visits not counted in regular sample and not part of other special events School groups at education center Snowmobile trail use	3.8 21.5 1.2 - 0.5 0.5 18.5 6.3 9.7 1.7
Baker I Basset Bryant	Year Long School Year Winter t Creek RT Lake RP Year Long PR Year Long School Year Winter Mar 29	Formal program visits not counted in regular sample and not part of other special events School groups at education center Snowmobile trail use None TOTAL Formal program visits not counted in regular sample and not part of other special events TOTAL Formal program visits not counted in regular sample and not part of other special events School groups at education center Snowmobile trail use Spring Eggstravaganza	3.8 21.5 1.2 - 0.5 0.5 18.5 6.3 9.7 1.7 0.4
Baker I Basset Bryant	Year Long School Year Winter t Creek RT Lake RP Year Long PR Year Long School Year Winter	Formal program visits not counted in regular sample and not part of other special events School groups at education center Snowmobile trail use None TOTAL Formal program visits not counted in regular sample and not part of other special events TOTAL Formal program visits not counted in regular sample and not part of other special events School groups at education center Snowmobile trail use	3.8 21.5 1.2 - 0.5 0.5 18.5 6.3 9.7 1.7
Basset Bryant Carver	Year Long School Year Winter t Creek RT Lake RP Year Long PR Year Long School Year Winter Mar 29	Formal program visits not counted in regular sample and not part of other special events School groups at education center Snowmobile trail use None TOTAL Formal program visits not counted in regular sample and not part of other special events TOTAL Formal program visits not counted in regular sample and not part of other special events School groups at education center Snowmobile trail use Spring Eggstravaganza	3.8 21.5 1.2 - 0.5 0.5 18.5 6.3 9.7 1.7 0.4
Basset Bryant Carver	PR Year Long School Year Winter t Creek RT Lake RP Year Long PR Year Long School Year Winter Mar 29 Mar 30	Formal program visits not counted in regular sample and not part of other special events School groups at education center Snowmobile trail use None TOTAL Formal program visits not counted in regular sample and not part of other special events TOTAL Formal program visits not counted in regular sample and not part of other special events School groups at education center Snowmobile trail use Spring Eggstravaganza Spring Eggstravaganza	3.8 21.5 1.2 - 0.5 0.5 18.5 6.3 9.7 1.7 0.4
Basset Bryant Carver	PR Year Long School Year Winter t Creek RT Lake RP Year Long PR Year Long School Year Winter Mar 29 Mar 30 Lake RT	Formal program visits not counted in regular sample and not part of other special events School groups at education center Snowmobile trail use None TOTAL Formal program visits not counted in regular sample and not part of other special events TOTAL Formal program visits not counted in regular sample and not part of other special events School groups at education center Snowmobile trail use Spring Eggstravaganza Spring Eggstravaganza None	3.8 21.5 1.2 - 0.5 0.5 18.5 6.3 9.7 1.7 0.4 0.4
Basset Bryant Carver	PR Year Long School Year Winter t Creek RT Lake RP Year Long PR Year Long School Year Winter Mar 29 Mar 30 Lake RT French RP	Formal program visits not counted in regular sample and not part of other special events School groups at education center Snowmobile trail use None TOTAL Formal program visits not counted in regular sample and not part of other special events TOTAL Formal program visits not counted in regular sample and not part of other special events School groups at education center Snowmobile trail use Spring Eggstravaganza Spring Eggstravaganza None TOTAL Formal program visits not counted in regular sample and not part of other special events	3.8 21.5 1.2 - 0.5 0.5 18.5 6.3 9.7 1.7 0.4 0.4 - 7.2
Basset Bryant Carver	PR Year Long School Year Winter t Creek RT Lake RP Year Long PR Year Long School Year Winter Mar 29 Mar 30 Lake RT French RP Year Long Sep 14	Formal program visits not counted in regular sample and not part of other special events School groups at education center Snowmobile trail use None TOTAL Formal program visits not counted in regular sample and not part of other special events TOTAL Formal program visits not counted in regular sample and not part of other special events School groups at education center Snowmobile trail use Spring Eggstravaganza Spring Eggstravaganza None TOTAL Formal program visits not counted in regular sample and not part of other special events School groups at education center Snowmobile trail use Spring Eggstravaganza Spring Eggstravaganza Lone Formal program visits not counted in regular sample and not part of other special events Lupus Foundation Race	3.8 21.5 1.2 - 0.5 0.5 18.5 6.3 9.7 1.7 0.4 0.4 - 7.2 5.0 0.3
Basset Bryant Carver	PR Year Long School Year Winter t Creek RT Lake RP Year Long PR Year Long School Year Winter Mar 29 Mar 30 Lake RT French RP Year Long Sep 14 Sep 30	Formal program visits not counted in regular sample and not part of other special events School groups at education center Snowmobile trail use None TOTAL Formal program visits not counted in regular sample and not part of other special events TOTAL Formal program visits not counted in regular sample and not part of other special events School groups at education center Snowmobile trail use Spring Eggstravaganza Spring Eggstravaganza None TOTAL Formal program visits not counted in regular sample and not part of other special events Lupus Foundation Race Wayzata Middle School Program	3.8 21.5 1.2 - 0.5 0.5 18.5 6.3 9.7 1.7 0.4 0.4 - 7.2 5.0 0.3 1.0
Basset Bryant Carver	PR Year Long School Year Winter t Creek RT Lake RP Year Long PR Year Long School Year Winter Mar 29 Mar 30 Lake RT French RP Year Long Sep 14 Sep 30 Oct 3	Formal program visits not counted in regular sample and not part of other special events School groups at education center Snowmobile trail use None TOTAL Formal program visits not counted in regular sample and not part of other special events TOTAL Formal program visits not counted in regular sample and not part of other special events School groups at education center Snowmobile trail use Spring Eggstravaganza Spring Eggstravaganza None TOTAL Formal program visits not counted in regular sample and not part of other special events Lupus Foundation Race Wayzata Middle School Program Wayzata East Program	3.8 21.5 1.2 - 0.5 0.5 18.5 6.3 9.7 1.7 0.4 0.4 - 7.2 5.0 0.3 1.0 0.3
Basset Bryant Carver	PR Year Long School Year Winter t Creek RT Lake RP Year Long PR Year Long School Year Winter Mar 29 Mar 30 Lake RT French RP Year Long Sep 14 Sep 30	Formal program visits not counted in regular sample and not part of other special events School groups at education center Snowmobile trail use None TOTAL Formal program visits not counted in regular sample and not part of other special events TOTAL Formal program visits not counted in regular sample and not part of other special events School groups at education center Snowmobile trail use Spring Eggstravaganza Spring Eggstravaganza None TOTAL Formal program visits not counted in regular sample and not part of other special events Lupus Foundation Race Wayzata Middle School Program	3.8 21.5 1.2 - 0.5 0.5 18.5 6.3 9.7 1.7 0.4 0.4 - 7.2 5.0 0.3 1.0 0.3 0.3
Basset Bryant Carver Cedar I	PR Year Long School Year Winter t Creek RT Lake RP Year Long PR Year Long School Year Winter Mar 29 Mar 30 Lake RT French RP Year Long Sep 14 Sep 30 Oct 3 Oct 4 Oct 12	Formal program visits not counted in regular sample and not part of other special events School groups at education center Snowmobile trail use None TOTAL Formal program visits not counted in regular sample and not part of other special events TOTAL Formal program visits not counted in regular sample and not part of other special events School groups at education center Snowmobile trail use Spring Eggstravaganza Spring Eggstravaganza Spring Eggstravaganza None TOTAL Formal program visits not counted in regular sample and not part of other special events Lupus Foundation Race Wayzata Middle School Program Wayzata East Program Wayzata East Program Congenital Heart Walk	3.8 21.5 1.2 - 0.5 0.5 18.5 6.3 9.7 1.7 0.4 0.4 - 7.2 5.0 0.3 1.0 0.3 0.3 0.3 0.3
Basset Bryant Carver Cedar I	PR Year Long School Year Winter t Creek RT Lake RP Year Long PR Year Long School Year Winter Mar 29 Mar 30 Lake RT French RP Year Long Sep 14 Sep 30 Oct 3 Oct 4 Oct 12 Rapids Dam RP	Formal program visits not counted in regular sample and not part of other special events School groups at education center Snowmobile trail use None TOTAL Formal program visits not counted in regular sample and not part of other special events TOTAL Formal program visits not counted in regular sample and not part of other special events School groups at education center Snowmobile trail use Spring Eggstravaganza Spring Eggstravaganza None TOTAL Formal program visits not counted in regular sample and not part of other special events Lupus Foundation Race Wayzata Middle School Program Wayzata East Program Congenital Heart Walk TOTAL	3.8 21.5 1.2 - 0.5 0.5 18.5 6.3 9.7 1.7 0.4 0.4 - 7.2 5.0 0.3 1.0 0.3 0.3 0.3 4.9
Basset Bryant Carver Cedar I	PR Year Long School Year Winter t Creek RT Lake RP Year Long PR Year Long School Year Winter Mar 29 Mar 30 Lake RT French RP Year Long Sep 14 Sep 30 Oct 3 Oct 4 Oct 12	Formal program visits not counted in regular sample and not part of other special events School groups at education center Snowmobile trail use None TOTAL Formal program visits not counted in regular sample and not part of other special events TOTAL Formal program visits not counted in regular sample and not part of other special events School groups at education center Snowmobile trail use Spring Eggstravaganza Spring Eggstravaganza Spring Eggstravaganza None TOTAL Formal program visits not counted in regular sample and not part of other special events Lupus Foundation Race Wayzata Middle School Program Wayzata East Program Congenital Heart Walk TOTAL Formal program visits not counted in regular sample and not part of other special	3.8 21.5 1.2 - 0.5 0.5 18.5 6.3 9.7 1.7 0.4 0.4 - 7.2 5.0 0.3 1.0 0.3 0.3 0.3 4.9
Basset Bryant Carver Cedar I	PR Year Long School Year Winter t Creek RT Lake RP Year Long PR Year Long School Year Winter Mar 29 Mar 30 Lake RT French RP Year Long Sep 14 Sep 30 Oct 3 Oct 4 Oct 12 Rapids Dam RP	Formal program visits not counted in regular sample and not part of other special events School groups at education center Snowmobile trail use None TOTAL Formal program visits not counted in regular sample and not part of other special events TOTAL Formal program visits not counted in regular sample and not part of other special events School groups at education center Snowmobile trail use Spring Eggstravaganza Spring Eggstravaganza None TOTAL Formal program visits not counted in regular sample and not part of other special events Lupus Foundation Race Wayzata Middle School Program Wayzata East Program Congenital Heart Walk TOTAL	3.8 21.5 1.2 0.5 0.5 18.5 6.3 9.7 1.7 0.4 0.4 - 7.2 5.0 0.3 1.0 0.3 0.3 0.3 0.3
Basset Bryant Carver Cedar I Clifton	PR Year Long School Year Winter t Creek RT Lake RP Year Long PR Year Long School Year Winter Mar 29 Mar 30 Lake RT French RP Year Long Sep 14 Sep 30 Oct 3 Oct 4 Oct 12 Rapids Dam RP Year Long School Year	Formal program visits not counted in regular sample and not part of other special events School groups at education center Snowmobile trail use None TOTAL Formal program visits not counted in regular sample and not part of other special events TOTAL Formal program visits not counted in regular sample and not part of other special events School groups at education center Snowmobile trail use Spring Eggstravaganza Spring Eggstravaganza None TOTAL Formal program visits not counted in regular sample and not part of other special events Lupus Foundation Race Wayzata Middle School Program Wayzata East Program Wayzata East Program Congenital Heart Walk TOTAL Formal program visits not counted in regular sample and not part of other special events School groups @ education center	3.8 21.5 1.2 - 0.5 0.5 18.5 6.3 9.7 1.7 0.4 0.4 - 7.2 5.0 0.3 1.0 0.3 0.3 0.3 0.3 4.9 0.6 4.3
Basset Bryant Carver Cedar I Clifton	PR Year Long School Year Winter t Creek RT Lake RP Year Long PR Year Long School Year Winter Mar 29 Mar 30 Lake RT French RP Year Long Sep 14 Sep 30 Oct 3 Oct 4 Oct 12 Rapids Dam RP Year Long	Formal program visits not counted in regular sample and not part of other special events School groups at education center Snowmobile trail use None TOTAL Formal program visits not counted in regular sample and not part of other special events TOTAL Formal program visits not counted in regular sample and not part of other special events School groups at education center Snowmobile trail use Spring Eggstravaganza Spring Eggstravaganza Spring Eggstravaganza None TOTAL Formal program visits not counted in regular sample and not part of other special events Lupus Foundation Race Wayzata Middle School Program Wayzata East Program Congenital Heart Walk TOTAL Formal program visits not counted in regular sample and not part of other special events	3.8 21.5 1.2 - 0.5 0.5 18.5 6.3 9.7 1.7 0.4 0.4 - 7.2 5.0 0.3 1.0 0.3 0.3 0.3 0.3 0.3

		Visits
Agency/Park Date	Event	(1,000s)
THREE RIVERS PARK DISTRICT: cor Dakota Rail RT	None	4.2
Jan 26	Moonlight Trail Night	1.0
Aug 3	Tour De Tonka	2.7
Sep 15	Park Nicollet Foundation	0.5
Eagle Lake RP	None	-
Elm Creek PR	TOTAL	139.0
Year Long	Formal program visits not counted in regular sample and not part of other special events	10.6
School Year	School groups at education center	8.3
Winter	Winter Recreation Area (manufactured snow area)	112.9
Winter	Snowmobile trail use	1.5
Mar 29	Eggstravaganza Charitable Housewives Race	0.8
May 12 Jun 8	Parnassus Prep Picnic	0.3 0.4
Jun 30	IUOE Local 49 Picnic	0.4
Jul 11	Saint Jude Medical Picnic	0.4
Jul 12	Osseo Marching Band Picnic	0.3
Aug 4	Grace Fellowship Picnic	0.3
Aug 18	O'Reilly Auto Parts Picnic	0.3
Sep 7	Parnassus Prep Picnic	0.3
Sep 21	Caribou Coffee Picnic	0.3
Oct 12	Autumn Woods Classic	1.3
Oct 19	Johnson Nature Center Rental	0.3
Oct 26	Little Folks Halloween	0.4
Fish Lake RP	None	2.1
Feb 2	Special Olympics Event	1.5
Year Long	Formal program visits not counted in regular sample and not part of other special events	0.6
Gale Woods Farm	TOTAL	28.9
Year Long	Formal program visits not counted in regular sample and not part of other special	6.6
	events	
School Year	School groups at education center	12.1
Apr 27	Spring Into Farming	0.4
May 31	Esters Wedding Getty Wedding	0.3
Jul 20 Aug 17	Breakfast on the Farm	0.5
Aug 19	ISD 277 Cross Country Race	0.3
Sep 4	Hopkins Invite Cross Country Race	4.0
Sep 17	ISD 277 Cross Country Race	0.3
Sep 29	Celbrate the Harvest	0.3
Oct 10	Lake Conference Cross Country Race	2.1
Oct 23	Section 6 Cross Country Race	1.7
Hyland Lake PR	TOTAL	200.2
Year Long	Formal program visits not counted in regular sample and not part of other special	8.1
	events	
School Year	School groups at education center	10.0
Winter	Winter Recreation Area (manufactured snow area)	176.6
Apr 20	Trail Mix	0.8
May 4	Raptor Release	1.8
May 7	Cottage Grove 6th Grade Program Cottage Grove 6th Grade Program	0.4
May 8 Jun 8	Scleroderma Foundation Walk	0.4 0.3
Jun 23	Minnesota Majestic Disc Golf Tournament	0.5
Aug 15	Towers-Watson Company Picnic	0.3
Oct 5	Fall Color Chairlift Rides	0.4
Dec 13	Lake Conference Cross Country Ski Race	0.5
Lake Independence RT	None	-
Lake Minnetonka RP	TOTAL	2.0
Year Long	Formal program visits not counted in regular sample and not part of other special	0.6
C	events	
Winter Lake Minnetonka Islands	Snowmobile trail use None	1.4
	NOTE	-
Lake Minnetonka LRT RT	TOTAL	5.1
May 5	Lake Minnetonka Half Marathon Tour De Tonka	1.8
Aug 3		2.7 0.6
Sep 7	Apple of the Lake 5k	0.0

Agend	cy/Park Date	Event	Visits (1,000s)
THRE	E RIVERS PARK DISTRICT: continued		
	Lake Rebecca PR	TOTAL	6.3
	Winter	Snowmobile trail use	1.0
	May 19	Laestadian Lutheran Picnic	0.5
	Jun 8	Liberty Triathlon	0.6
	Jul 6	Strot Wedding	0.4
	Jul 13	Local 539 Pipefitters Picnic	0.3
	Jul 13	Redeemer Bible Church Picnic	0.3
	Jul 27	Kroc Picnic	0.4
	Jul 27	Moua Picnic	0.5
	Aug 11	Living Word Church Picnic	2.0
	Oct 12	Nicholson Picnic	0.3
	TI - I I' ODE	TOTAL	
	The Landing SRF	TOTAL	19.2
	Year Long	Formal program visits not counted in regular sample and not part of other special	4.8
	0-11 /	events	0.0
	School Year Jul 4	School groups at park Independence Day 1889	8.6
	Jul 7	Friends of the Mississippi River Event	0.4 0.3
	Jul 20	Minnesota River Arts Festival	1.6
	Jul 21	Minnesota River Arts Festival	1.4
	Oct 8	ISD 720 Cross Country Race	0.9
	Oct 19	Old Fashioned Trick or Treat	0.6
	Dec 21	Folkways of the Holidays	0.6
	50021	· ommajo or are riolidajo	0.0
	Luce Line RT	None	_
	Medicine Lake RT	TOTAL	2.0
	May 11	Maple Grove Half Marathon	1.5
	Nov 1	Boston Scientific	0.5
	Minnesota River Bluffs LRT RT	TOTAL	2.7
	Aug 3	Tour De Tonka	2.7
	Nine Mile Creek RT	None	-
	Name to the Contract CDE	Mana	
	Noerenberg Gardens SRF	None	-
	North Cedar Lake LRT RT	None	_
	North Mississippi RP	TOTAL	10.1
	Year Long	Formal program visits not counted in regular sample and not part of other special	3.1
		events	
	School Year	School groups at education center	7.0
	Northeast Diagonal RT	None	-
	Rush Creek RT	None	_
	radii diddi ii		
	Shingle Creek RT	None	-
	Silverwood SRF	TOTAL	16.7
	Year Long	Formal program visits not counted in regular sample and not part of other special	5.5
		events	
	School Year	School groups at education center	2.6
	Jan 5	Vander Lugt/Hicks Wedding	0.3
	Mar 9	Carda/Entinger Wedding	0.3
	Mar 23	Silverwood Egg Hunt	0.5
	Apr 7	Gates/Hanson Wedding MN Waldorf School Fundraiser	0.3
	Apr 20		0.5
	Apr 20	Wilson Wedding	0.3
	May 22 Jun 22	Gallery Opening Wielde Party	0.9 0.3
	Jun 29	Hammel/Fiedler Wedding	0.3
	Aug 18	Summer Concert	0.3
	Aug 16 Aug 31	Xaphakdy/Thammavong Wedding	0.4
	Sep 13	Murtaugh Wedding	0.3
	Sep 21	Field Trip!	2.2
	Sep 29	Wedding Fair	0.4
	Oct 3	Taste of the First Tee	0.3
	Oct 10	Outward Bound Event	0.3
	Oct 27	Eastside Co-Op Event	0.3
	Dec 14	Candy Cane Hunt	0.4
	Twin Lakes RT	None	-

Agency/Park Date	Event	Visits (1,000s)
WASHINGTON COUNTY:		
Big Marine Park Reserve	TOTAL	0.6
May 18	ALS Bike Trek	0.6
Cottage Grove Ravine RP	TOTAL	1.5
Winter	Snowmobile Use	1.5
Hardwood Creek RT	TOTAL	18.0
Winter	Snowmobile Use	15.0
Jun 9	MS 150	3.0
Lake Elmo PR	TOTAL	11.5
Winter	Snowmobile use	1.5
May 11	Oakdale Duathlon	0.5
Jun 1	Family Festival	0.3
Jun 8	Hmong Family	0.4
Jun 15	Hmong Family	0.4
Jun 23	Hmong Family	0.4
Aug 3	NWIRA Championship Regatta	1.0
Aug 4	NWIRA Championship Regatta	0.8
Aug 6	Hmong Family	0.4
Aug 18	Hmong Family	0.5
Aug 24	Hmong Family	0.6
Aug 31	Hmong Family	0.4
Sep 30	Long Yang	1.0
Sep 10	Bluegrass Festival	3.5
Pine Point Park RP	TOTAL	4.5
May 11	Bike MS Sam's Club TC Ride	1.0
Apr 28	MN Ironman Bicycle Ride	3.5
Square Lake SRF	TOTAL	3.1
May 4	Cinco de Mayo Race	0.5
Jul 2	Race to Stillwater	1.5
Sep 7	Triathlon	0.5
Sep 8	Triathlon	0.3
Sep 21	Jon Francis Foundation Run	0.3
St. Croix Bluffs RP	TOTAL	4.4
May 19	Apple Blossom Run	0.6
Jun 2	Yang Family	0.3
Jul 13	Rosckes	0.4
Jul 27	Vang Family	0.3
Aug 10	Thao Family	0.3
Aug 17	Ceridian Annual Picnic	0.5
Aug 24	Yang Family	0.4
Sep 5	Cross Country Meet	0.7
Sep 10	Cross Country Meet	0.5
Oct 15	Cross Country Meet	0.4

Table 3: Comparison of 2012 and 2013 visitation

Agency	2012	2013	# change	% change
	(1,000's)	(1,000's)	(1,000's)	
Anoka	3,152.0	3,178.2	26.2	0.8%
Bloomington	715.1	742.2	27.1	3.8%
Carver	582.6	614.7	32.1	5.5%
Dakota	1,034.0	1,038.0	4.0	0.4%
Minneapolis	15,223.9	15,976.6	752.7	4.9%
Ramsey	4,291.5	4,657.2	365.7	8.5%
Saint Paul	9,710.5	9,455.6	(254.9)	-2.6%
Scott County 1	290.0	358.9	68.9	23.8%
Three Rivers (Hennepin Co.)	8,995.1	9,390.4	395.3	4.4%
Three Rivers (Scott County)	328.5	325.6	(2.9)	-0.9%
Washington	1,520.7	1,567.6	46.9	3.1%
Total	45,843.8	47,304.8	1,461.0	3.2%

Notes:

Table 4: Comparison of 2012 and 2013 park vs. trail visitation

	2012	2012 2013		% change	% of all visits in 2013
	(1,000's)	(1,000's)	(1,000's)		
Trail Visits 1	11,322.3	12,465.5	1,143.2	10.1%	26.4%
Park/Reserve/SRF Visits	34,521.5	34,839.4	317.9	0.9%	73.6%
Total Visits	45,843.8	47,304.8	1,461.0	3.2%	100.0%

Notes:

Values are rounded.

If Mississippi Gorge, Minneapolis Chain of Lakes, and Anoka County Riverfront RP trail visits are included in the regional trail total, 39.8% (18.9 million) of all visits are trail visits.

¹ Scott County opened Spring Lake Regional Park in 2013.

¹ About 80% of all visits to the Minneapolis Chain of Lakes and Anoka County Riverfront RP are trail visits. Mississippi Gorge Regional Park is also more similar to a parkway with a regional trail than a regional park. However, the above trail totals do not include those trail visits.

Table 5: Most-visited regional parks and trails - 2013

				Cumulative
			2013	percent of
Rank by			Visitation	total
visits	Park/trail	Agency	(1,000's)	visitation
1	Minneapolis Chain-of-Lakes RP	Minneapolis	5,094.4	10.8%
2	Como RP, Zoo & Conservatory SRF	Saint Paul	4,476.1	20.2%
3	Mississippi Gorge RP	Minneapolis/Saint Paul	2,568.3	25.7%
4	Central Mississippi Riverfront RP	Minneapolis	2,012.4	29.9%
5	Phalen-Keller RP	Saint Paul/Ramsey County	1,613.6	33.3%
6	Hyland-Bush-Anderson Lakes PR	Bloomington/Three Rivers	1,532.7	36.6%
7	Minnehaha RP	Minneapolis	1,504.5	39.7%
8	Nokomis-Hiawatha RP	Minneapolis	1,466.8	42.8%
9	Minnehaha RT	Minneapolis	1,250.6	45.5%
10	Lilydale-Harriet Island-Cherokee Hts. RP	Saint Paul	1,130.7	47.9%
11	Battle Creek/Indian Mounds RP	Ramsey County/Saint Paul	1,106.5	50.2%
12	Cedar Lake /Cedar Lake LRT RT	Minneapolis/Three Rivers	1,027.3	52.4%
13	Elm Creek PR	Three Rivers	983.0	54.5%
14	Grass-Vadnais-Snail Lake RP	Ramsey County Ramsey	746.3	56.0%
15	Bruce Vento	County/Saint Paul	675.5	57.5%
16	Victory Memorial Parkway RT	Minneapolis	659.0	58.9%
17	Bunker Hills RP	Anoka County	612.7	60.2%
18	Kenilworth RT	Minneapolis	590.3	61.4%
19	Lebanon Hills RP	Dakota County	538.0	62.5%
20	Clifton French RP	Three Rivers	537.5	63.7%
	Total		30,126.2	
	Percent of 2013 Visitation		63.7%	

Note: Totals rounded.

Table 6: Urban parks visitation - 2013

	2013 Visitation
Agency	(1,000's)
Minneapolis Parks Total	15,976.6
Saint Paul Parks Total	9,455.6
Urban Total	25,432.1
Urban Percentage of 2013 visitation	53.8%

Note: Totals rounded.

Table 7: Como visitation - park and zoo/conservatory

	2013 Visitation	2013
Park Unit	(1,000's)	%
Como Zoo & Conservatory SRF 1	3,545.0	79.2%
Como Park (non-zoo/conservatory visits)	931.0	20.8%
Como Total	4,476.1	100%

Notes:

Totals rounded.

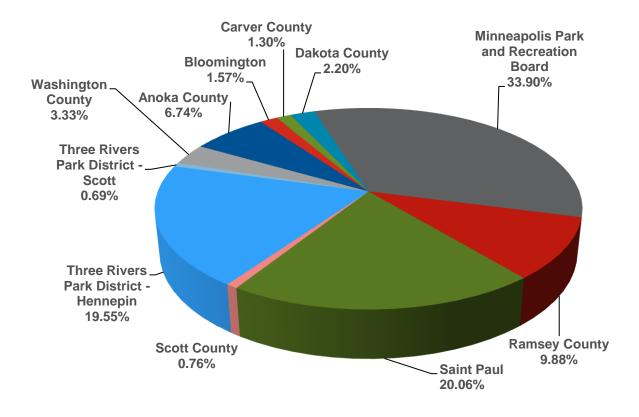
¹ Como Zoo & Conservatory Special Recreation Feature estimates are based on visitor interviews conducted in 2008 . That data indicated that 79.2% of all Como visitors were <u>primarily</u> visiting the Zoo and Conservatory.

Table 8: Visitation estimates by agency for operations and maintenance funding formula purposes - 2013

	2013 Visitation	Percentage of
Agency	(1,000's)	total 1
Anoka County	3,178.2	6.74%
Bloomington	742.2	1.57%
Carver County	614.7	1.30%
Dakota County	1,038.0	2.20%
Minneapolis Park and Recreation Board	15,976.6	33.90%
Ramsey County	4,657.2	9.88%
Saint Paul	9,455.6	20.06%
Scott County	358.9	0.76%
Three Rivers Park District - Hennepin ²	9,213.8	19.55%
Three Rivers Park District - Scott	325.6	0.69%
Washington County	1,567.6	3.33%
TOTAL	47,128.2	100.00%

Notes:

2013 Percentage of total visitation by agency



¹ Percentages are given to the second decimal point for use in the O&M funding formula.

² O&M visitation estimates do not include enterprise facility visitation (downhill skiing at Hyland-Bush-Anderson Lakes PR).

Table 9: Regional Parks System units sample counted 2013

Regi	onal Parks	Park Agency	Rea	ional Trails	Park Agency
1	Anoka County Riverfront RP	Anoka County	1	Bunker Hills-Chain of Lakes RT	Anoka County
2	Bunker Hills RP	Anoka County	2	Central Anoka RT	Anoka County
3	Lake George RP	Anoka County	3	Coon Creek RT	Anoka County
4	Martin-Island-Linwood Lakes RP	Anoka County	4	East Anoka County RT	Anoka County
5	Mississippi West RP	Anoka County	5	Mississippi River RT (Anoka Co)	Anoka County
6	Rum River RP	Anoka County	6	Rice Creek North RT	Anoka County/Ramsey County
7	Coon Rapids Dam RP	Anoka County/Three Rivers	7	Rice Creek West RT	Anoka County/Ramsey County
8	Baylor RP	Carver County	8	Rum River RT	Anoka County
9	Lake Minnewashta RP	Carver County	9	Dakota Rail RT	Carver County/Three Rivers
10	Lake Waconia RP	Carver County	10	Minnesota River Bluffs LRT RT	Carver County/Three Rivers
11	Lake Byllesby RP	Dakota County	11	Big Rivers RT	Dakota County
12	Lebanon Hills RP	Dakota County	12	Mississippi River RT (Dakota Co)	Dakota County
13	Central Mississippi Riverfront RP	Minneapolis Park & Rec Board	13	North Urban RT	Dakota County
14	Minneapolis Chain-of-Lakes RP	Minneapolis Park & Rec Board	14	Cedar Lake RT	Minneapolis Park & Rec Board
15	Minnehaha RP	Minneapolis Park & Rec Board	15	Columbia Parkway RT	Minneapolis Park & Rec Board
16	Nokomis-Hiawatha RP	Minneapolis Park & Rec Board	16	Kenilworth RT	Minneapolis Park & Rec Board
17	Theodore Wirth RP	Minneapolis Park & Rec Board	17	Luce Line RT	Minneapolis/Three Rivers
18	Mississippi Gorge RP	Minneapolis/Saint Paul	18	Minnehaha Parkway RT	Minneapolis Park & Rec Board
19	North Mississippi RP	Minneapolis/Three Rivers	19	Northeast Diagonal RT	Minneapolis/Three Rivers
20	Bald Eagle-Otter Lake RP	Ramsey County	20	Ridgeway Parkway RT	Minneapolis Park & Rec Board
21	Long Lake RP	Ramsey County	21	St. Anthony Parkway RT	Minneapolis Park & Rec Board
22	Snail Lake (Grass-Vadnais-Snail) RP	Ramsey County	22	Victory Memorial Parkway RT	Minneapolis Park & Rec Board
23	Tony Schmidt RP	Ramsey County	23	Birch Lake RT	Ramsey County
24	Battle Creek & Indian Mounds RP	Ramsey County/ Paul Saint Paul	24	Highway 96 RT	Ramsey County
25	Como RP	Saint Paul	25	Trout Brook RT	Ramsey County
26	Hidden Falls-Crosby Farm RP	Saint Paul	26	Bruce Vento RT	Ramsey County/Saint Paul
27	Lilydale-Harriet Island & Cherokee Heights RP	Saint Paul/Ramsey County	27	Samuel Morgan RT	St. Paul
28	Phalen-Keller RP	Scott County	28	Scott County RT	Scott County
29	Cedar Lake Farm RP	Scott County	29	Bassett Creek RT	Three Rivers Park District
30	Spring Lake RP	Three Rivers Park District	30	Cedar Lake LRT RT	Three Rivers Park District
31	Bryant Lake RP	Three Rivers Fair District	31	Lake Independence RT	Three Rivers Park District
32	Clifton E. French RP	Three Rivers Park District	32	Lake Minnetonka LRT RT	Three Rivers Park District
33	Eagle Lake RP	Three Rivers Park District	33	Medicine Lake RT	Three Rivers Park District
34	Fish Lake RP	Three Rivers Park District	34	Nine Mile Creek RT	Three Rivers Park District
35	Lake Minnetonka Islands RP	Three Rivers Park District	35	North Cedar Lake RT	Three Rivers Park District
36	Lake Minnetonka RP	Three Rivers Park District	36	Rush Creek RT	Three Rivers Park District
37	Cleary Lake RP	Three Rivers (Scott County)	37	Shingle Creek RT	Three Rivers Park District
38	Cottage Grove Ravine RP	Washington County	38	Twin Lakes RT	Three Rivers Park District
39	Pine Point RP	Washington County	39	Hardwood Creek RT	Washington County
40	St. Croix Bluffs RP	Washington County	00	Tidiawood Orook IVI	Washington County
10	or oron plane in	Washington Sounty			
Park	Reserves		Spe	cial Recreation Features	
1	Rice Creek Chain-of-Lakes PR	Anoka County	1	Como Conservatory	St. Paul
2	Miesville Ravine PR	Dakota County	2	Como Zoo	St. Paul
3	Spring Lake PR	Dakota County	3	Gale Woods	Three Rivers Park District
4	Baker PR	Three Rivers Park District	4	The Landing	Three Rivers Park District
5	Carver PR	Three Rivers Park District	5	Noerenberg Gardens SRF	Three Rivers Park District
6	Crow-Hassan PR	Three Rivers Park District	6	Silverwood SRF	Three Rivers Park District
7	Elm Creek PR	Three Rivers Park District	7	Square Lake SRF	Washington County
8	Lake Rebecca PR	Three Rivers Park District	'	- 1-210 -210 -11	
9	Hyland-Bush-Anderson Lakes PR	Three Rivers/Bloomington	98	TOTAL UNITS	
10	Murphy-Hanrehan PR	Three Rivers (Scott County)	30		
11	Big Marine PR	Washington County			
12	Lake Elmo PR	Washington County			

Table 10: Comparison of estimated visits from 2007 to 2013

	Visits in 1,000s per year									
	2007	2008	2009	2010	2011	2012	2013			
Anoka County	2,943.8	3,269.6	3,280.7	3,269.6	3,380.8	3,152.0	3,178.2			
Bloomington	450.8	526.8	512.6	610.4	789.4	715.1	742.2			
Carver County	271.2	265.0	265.5	307.3	443.9	582.6	614.7			
Dakota County	795.0	879.6	929.8	932.9	1,047.8	1,034.0	1,038.0			
Minneapolis	13,404.4	15,442.4	14,113.0	14,768.1	15,098.8	15,223.9	15,976.6			
Ramsey County	3,265.9	3,286.2	3,057.3	3,714.3	4,014.7	4,291.5	4,657.2			
Saint Paul	7,196.1	6,649.7	7,229.5	7,628.2	8,552.6	9,710.5	9,455.6			
Scott County	90.2	259.9	255.1	313.5	319.6	290.0	358.9			
Three Rivers	5,883.9	6,472.6	6,865.8	7,646.7	8,619.3	8,995.1	9,390.4			
Three Rivers (Scott	0E0 C	202.0	202.0	202.2	245.5	220.5	225.0			
County) Washington County	258.6 1,003.8	302.0 1,158.4	292.0 1,261.2	282.3 1,394.3	345.5 1,498.8	328.5 1,520.7	325.6 1,567.6			
REGIONAL TOTALS	35,563.7	38,512.2	38,062.5	40,867.6	44,111.2	45,843.9	47,304.8			
% annual increase	-	8.3%	-1.2%	7.4%	7.9%	3.9%	3.2%			

Notes:

¹ Visitation estimates for 2006-2007 were adjusted to reflect the seasonal multipliers from the *Metropolitan Council Regional Parks and Trails Survey 2008* so that estimates are comparable across all years. Therefore, the estimates shown in Table 10 <u>will not correspond</u> to the published annual use estimates for 2006-2007.

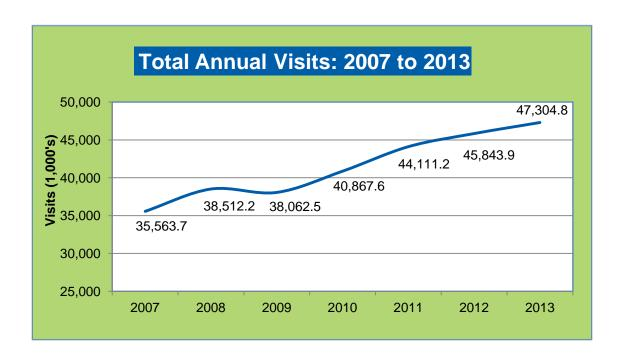


Table 11: Top activities in the Regional Parks System - 2013

	% of park activity	# of park activity	% of trail activity	# of trail activity	Total # of activity	
Activity	occasions ¹	occasions	occasions	occasions	occasions	% of total visits
		1,000's		1,000's	1,000's	
Walking/hiking	21%	7,316	30%	3,740	11,056	23%
Biking	10%	3,484	45%	5,609	9,093	19%
Swimming ³	16%	5,574	2%	249	5,824	12%
Picnicking	10%	3,484	0%	-	3,484	7%
Relaxing ²	9%	3,136	2%	249	3,385	7%
Jogging/running	5%	1,742	10%	1,247	2,989	6%
Playground use 3	7%	2,439	1%	125	2,563	5%
Dog-walking	5%	1,742	7%	873	2,615	6%
Sunbathing ³	6%	2,090	1%	125	2,215	5%
Fishing ³	6%	2,021	1%	125	2,145	5%
Boating	4%	1,394	0%	-	1,394	3%
Zoo visits (Como)	4%	1,394	0%	-	1,394	3%
In-line skating	2%	697	4%	499	1,195	3%
Camping	2%	697	0%	-	697	1%

	Regional Parks	Regional Trails	System-wide
2013 system-wide			
visits (in 1,000's of			
visits)	34,839.4	12,465.5	47,304.8
% of 2013 visits	74%	26%	100%

Notes:

¹ Data on activity patterns of regional park and trail visitors was collected in 2008 and published in the *Metropolitan Council Regional Parks and Trails Survey 2008*. The activity patterns were applied to the 2008 visit estimate to generate this table. Visitors could do more than one activity during their visit to a regional park or trail. Each time they participated in an activity, it was considered an activity occasion. Therefore, the total number of activity occasions is greater than the actual number of visits.

² "Relaxing" was a general activity on a list of activities that park visitors used to indicate what they did during their park visit. This activity was not specifically defined.

³ For trail visits, survey respondents indicated that the trails were providing access to these activities. For example, 2% of trail visits provided access to swimming and 1% of trail visits provided access to fishing.

Table 12: Visitor origin by agency - 2013¹

		-	Number and percent of visits from people who live in the following agency jurisdictions: (in 1,000s)											
Agency	Total visits (1,000s)	Anoka County	Bloomington	Carver County	Dakota County	Minneapolis	Ramsey County	Saint Paul	Scott County	Three Rivers (Hennepin)	Washington County	Greater MN	Out of state	Outside of US
ANOKA COUNTY														
Total Visitation Visitation by Percentage	3,178.2 6.7%	1,803.1 56.7%	7.9 0.2%	4.0 0.1%	31.7 1.0%	130.8 4.1%	626.1 19.7%	75.3 2.4%	4.0 0.1%	225.9 7.1%	55.5 1.7%	138.7 4.4%	75.3 2.4%	0.0%
BLOOMINGTON	,													
Total Visitation	742.2	5.7	404.3	7.6	36.1	49.4	5.7	19.0	39.9	136.7	3.8	7.6	24.7	1.9
Visitation by Percentage	1.6%	0.8%	54.5%	1.0%	4.9%	6.6%	0.8%	2.6%	5.4%	18.4%	0.5%	1.0%	3.3%	0.3%
CARVER COUNTY														
Total Visitation	614.7	4.8	9.5	293.1	31.7	17.4	1.6	3.2	31.7	125.2	1.6	84.0	11.1	-
Visitation by Percentage	1.3%	0.8%	1.5%	47.7%	5.2%	2.8%	0.3%	0.5%	5.2%	20.4%	0.3%	13.7%	1.8%	0.0%
DAKOTA COUNTY	4 000 0	7.0	20.2	0.5	000.0	57.0	00.0	4400	40.0	20.0	04.0	44.0	040	
Total Visitation	1,038.0 2.2%	7.6 0.7%	20.3 2.0%	2.5 0.2%	668.3 64.4%	57.2 5.5%	20.3 2.0%	116.9 11.3%	10.2 1.0%	36.8 3.5%	21.6 2.1%	41.9 4.0%	34.3 3.3%	0.0%
Visitation by Percentage MINNEAPOLIS PARK & REC BOARD	2.2%	0.7%	2.0%	0.2%	04.4%	5.5%	2.0%	11.3%	1.0%	3.5%	2.1%	4.0%	3.3%	0.0%
Total Visitation	15.976.6	333.6	352.2	37.1	407.8	8,340.4	370.7	797.0	74.1	4.411.2	74.1	129.7	611.6	37.1
Visitation by Percentage	33.8%	2.1%	2.2%	0.2%	2.6%		2.3%	5.0%	0.5%	27.6%	0.5%	0.8%	3.8%	_
RAMSEY COUNTY	33.0 /0	2.170	2.2/0	0.2 /0	2.070	J2.2 /0	2.5 /6	3.070	0.576	27.070	0.576	0.076	3.0 /6	0.270
Total Visitation	4,657.2	440.1	5.9	5.9	53.5	83.3	2,498.1	1,052.8	_	113.0	243.9	53.5	101.1	5.9
Visitation by Percentage	9.8%	9.5%	0.1%	0.1%	1.1%	1.8%	53.6%	22.6%	0.0%	2.4%	5.2%	1.1%	2.2%	
SAINT PAUL	0.070	0.070	0.170	0.170	11.170	1.070	301070	22.070	0.070	2.170	0.270	11.170	2.270	0.170
Total Visitation	9,455.6	282.6	47.1	23.6	847.8	683.0	730.1	4,769.0	47.1	447.5	694.7	317.9	518.1	47.1
Visitation by Percentage	20.0%	3.0%	0.5%	0.2%	9.0%	7.2%	7.7%	50.4%	0.5%	4.7%	7.3%	3.4%	5.5%	
SCOTT COUNTY / THREE RIVERS														
Total Visitation	684.5	-	10.2	4.5	132.6	6.8	1.1	2.3	473.7	18.1	2.3	21.5	10.2	1.1
Visitation by Percentage	1.4%	0.0%	1.5%	0.7%	19.4%	1.0%	0.2%	0.3%	69.2%	2.6%	0.3%	3.1%	1.5%	0.2%
THREE RIVERS PARK DISTRICT														
Total Visitation	9,390.4	577.1	215.2	459.7	117.4	1,007.5	88.0	78.3	156.5	5,898.3	39.1	528.2	195.6	29.3
Visitation by Percentage	19.9%	6.1%	2.3%	4.9%	1.3%	10.7%	0.9%	0.8%	1.7%	62.8%	0.4%	5.6%	2.1%	0.3%
WASHINGTON COUNTY														
Total Visitation	1,567.6	91.2	5.9	-	65.4	27.7	138.7	132.8	4.0	33.7	879.9	93.1	93.1	2.0
Visitation by Percentage	3.3%	5.8%	0.4%	0.0%	4.2%	1.8%	8.8%	8.5%	0.3%		56.1%	5.9%	5.9%	
TOTAL VISITATION	47,304.8	3,545.8	1,078.6	838.0	2,392.2	10,403.4	4,480.5	7,046.4	841.1	11,446.3	2,016.5	1,416.3	1,675.2	124.5
TOTAL VISITATION by PERCENTAGE	100.0%	7.5%	2.3%	1.8%	5.1%	22.0%	9.5%	14.9%	1.8%	24.2%	4.3%	3.0%	3.5%	0.3%

NOTES:

All visits are listed in units of 1,000.

Local visits are defined as visits to a park by visitors who reside in that park agency's jurisdiction. Local visits for each agency are in bold and are highlighted.

¹ Visitor origin data is from the *Metropolitan Council Regional Parks and Trails Survey 2008*. Percentages were adjusted to disregard "unknown" visitor origin and therefore may differ slightly from the survey report.

Three Rivers Park District owns and operates two regional parks in Scott County. The amounts shown in this table reflect visits to park and trail units located in Scott County regardless of managing entity.

Table 13: Local and non-local visits by agency - 2013

		Number and percent of visits from people who live in the following agency jurisdictions: (in 1,000s)				
	Total visits		Non-Local Visits			
Agency	(1,000s)	Local Visits	Regional	Greater MN	Out of state	Outside of US
ANOKA COUNTY						
Total Visitation	3,178.22	1,803.1	1,161.1	138.7	75.3	_
Visitation by Percentage	6.7%	56.7%	36.5%	4.4%	2.4%	0.0%
BLOOMINGTON						
Total Visitation	742.18	404.3	303.7	7.6	24.7	1.9
Visitation by Percentage	1.6%	54.5%	40.9%	1.0%	3.3%	0.3%
CARVER COUNTY						
Total Visitation	614.70	293.1	226.55	84.0	11.1	-
Visitation by Percentage	1.3%	47.7%	36.9%	13.7%	1.8%	0.0%
DAKOTA COUNTY						
Total Visitation	1,037.99	668.3	293.5	41.9	34.3	-
Visitation by Percentage	2.2%	64.4%	28.3%	4.0%	3.3%	0.0%
MINNEAPOLIS PARK & RECREATION BOARD						
Total Visitation	15,976.56	8,340.4	6,857.7	129.7	611.6	37.1
Visitation by Percentage	33.8%	52.2%	42.9%	0.8%	3.8%	0.2%
RAMSEY COUNTY						
Total Visitation	4,657.17	2,498.1	1,998.5	53.5	101.1	5.9
Visitation by Percentage	9.8%	53.6%	42.9%	1.1%	2.2%	0.1%
SAINT PAUL						
Total Visitation	9,455.56	4,769.0	3,803.4	317.9	518.1	47.1
Visitation by Percentage	20.0%	50.4%	40.2%	3.4%	5.5%	0.5%
SCOTT COUNTY / THREE RIVERS				_		
Total Visitation	684.52	473.7	177.9	21.5	10.2	1.1
Visitation by Percentage	1.4%	69.2%	26.0%	3.1%	1.5%	0.2%
THREE RIVERS PARK DISTRICT		F 005 5	0.705.5		46-5	
Total Visitation	9,390.36	5,898.3	2,738.9	528.2	195.6	29.3
Visitation by Percentage	19.9%	62.8%	29.2%	5.6%	2.1%	0.3%
WASHINGTON COUNTY	4 507 50	070.0	400.4	00.4	00.4	2.2
Total Visitation	1,567.58	879.9	499.4	93.1	93.1	2.0
Visitation by Percentage	3.3%	56.1%	31.9%	5.9%	5.9%	0.1%
TOTAL VISITATION	47,304.8	26,028.3	18,060.6	1,416.3	1,675.2	124.5
TOTAL VISITATION by PERCENTAGE	100.0%	55.0%	38.2%	3.0%	3.5%	0.3%

NOTES:

All visits are listed in units of 1,000.

Local visits are defined as visits to a park by visitors who reside in that park agency's jurisdiction. Local visits for each agency are in bold and are highlighted.

Visitor origin data is from the *Metropolitan Council Regional Parks and Trails Survey 2008.* Percentages were adjusted to disregard "unknown" visitor origin and therefore may differ slightly from the survey report.

Acknowledgements

The Metropolitan Regional Parks System is owned and operated by 10 city, county, or special park districts. Each agency is responsible for conducting the annual counts for their respective Regional Parks System units. The 2013 annual use estimate counts amounted to over 4,200 staff hours across the 10 agencies, along with significant time dedicated to staff training and oversight. Without the help of the 10 agencies, the annual use estimate would not be possible. The agencies and their count supervisors are as follows:

Anoka County—Cindy Bornetun
City of Bloomington—Mark Morris
Carver County—Sam Pertz
Dakota County—Doug Gross
Minneapolis Park and Recreation Board—Ginger Cannon
Ramsey County—Jennifer Fink
City of Saint Paul—Cindy Morrison and Eric Thompson
Scott County—Patricia Freeman and Thomas Mercier
Three Rivers Park District—Thomas Mercier
Washington County—Lori Freeman



390 Robert North Saint Paul, MN 55101-1805

651.602.1000 TTY 651.291.0904 public.info@metc.state.mn.us metrocouncil.org

Follow us on: twitter.com/metcouncilnews facebook.com/MetropolitanCouncil youtube.com/MetropolitanCouncil