

Status Report On the Implementation of Mitigation Measures – CCLRT Construction-Related Business Impacts

December 2012



Prepared by
The Central Corridor Project Office
On behalf of
The Metropolitan Council

Contents

1.0	Purpose	2
1.1	Mitigation Activities to Assist Central Corridor Businesses	2
2.0	Activities Reported	5
2.1	Construction-related Calls, Complaints and Responses	5
2.2	Public Outreach and Communication Activities	6
2.3	Funds Spent to Assist Businesses during Construction	7
The	following is a summary of monthly activities related to the programs summarized in Tables 1 and above.	
	2.3.1 Parking Assistance:	
	2.3.2 Business Assistance Programs:	
	2.3.4 Promoting Business Access:	
	2.3.5 Construction Contract:	
	2.3.6 Project Communications:	.15
2.4	Requests for Business Assistance and Response	.15
2.5	Business Openings / Closings / Relocations	.16
3.0	Frequently Asked Questions	.16
3.1	How do I request a translated summary of this report?	.16
3.2	How can I report a construction-related problem?	.17
3.3	How can I get information on business assistance during construction?	.17
3.4	How can I comment on the project?	.17
3.5	Where do I get information about job opportunities	.18
3.6	How can the public get construction information?	.18

Attachments

Attachment A	Summary of Monthly Complaints / Response / Resolution
Attachment B1	Summary of Past Monthly Meetings
Attachment B2	Summary of Upcoming Monthly Meetings
Attachment C	Business Support Fund Status Report
Attachment D	U7 and NDC Living Cities Interim Report
Attachment E	U7 FY2012 End of Year Report
Attachment F	Business Marketing Program Progress Report
Attachment G	Outreach Coordinators

1.0 Purpose

This Report summarizes how the Metropolitan Council and other partner agencies worked during the month of December to minimize impacts from Central Corridor LRT (CCLRT) construction to local businesses. This monthly report is a requirement of the Federal Transit Administration (FTA). The requirement is described in the Finding of No Significant Impacts (FONSI), which FTA issued following publication of the April 2011 Supplemental Environmental Assessment of Construction-Related Potential Impacts on Business Revenues (Business Impacts SEA).

- 1. Construction-related complaints and responses
- 2. Public outreach and communication activities
- 3. Funds spent to assist businesses during construction
- 4. Requests for business assistance and responses
- 5. Number of business openings / closings / relocations

1.1 Mitigation Activities to Assist Central Corridor Businesses

Mitigation activities to assist businesses during construction were summarized in the Business Impacts SEA and form the basis of reporting for items #3 and #4 above, as required by the FTA's FONSI. These activities focus on: (1) minimizing the impacts of construction activities; (2) communications with corridor businesses and the community regarding construction activities; (3) promotional and marketing activities to encourage customers to shop at businesses during construction; (4) technical assistance to businesses during construction; (5) financial assistance to businesses losing nearby on-street parking, and; (6) general financial assistance to small businesses affected by construction activities.

Business assistance activities are summarized in Tables 1 and 2 below.

Table 1: Attachment A to the CCLRT Business Impacts SEA FONSI – Summary Table of Mitigation Measures and Financial Commitments

Mitigation Measures		Financial Commitment	Responsible Agency	Contact Information
Construction Contract	Construction Access Plan	\$200,000	Metropolitan Council	Robin Caufman Robin.caufman@metc.state.mn.us 651-602-1457
(see Section 2.3.5)	Contractor Incentive Program	\$850,000	Metropolitan Council	Robin Caufman Robin.caufman@metc.state.mn.us 651-602-1457
Project Communications	Community Outreach Coordinators	\$4,000,000	Metropolitan Council	Robin Caufman Robin.caufman@metc.state.mn.us 651-602-1457
(see Section 2.3.6)	Construction Communication Plan (Special Signage)	\$200,000	Metropolitan Council	Robin Caufman Robin.caufman@metc.state.mn.us 651-602-1457

Mitigation	Measures	Financial Commitment	Responsible Agency	Contact Information
Parking Assistance	Neighborhood Commercial Parking Program	\$2,100,000	City of St. Paul	Craig Blakely Craig.blakely@ci.stpaul.mn.us 651-266-6697
(see Section 2.3.1)	Alley Improvements Program	\$350,000	City of St. Paul	Craig Blakely Craig.blakely@ci.stpaul.mn.us 651-266-6697
	Business Support Fund	\$4,000,000	City of St. Paul	Nancy Homans Nancy.homans@ci.stpaul.mn.us 651-266-8568
	Business Improvement / Expansion Assistance	\$700,000 ⁽¹⁾	Neighborhood Development Center	Isabel Chanslor ichanslor@ndc-mn.org 651-379-8431
	Business Resources Collaborative	\$315,000 ⁽⁵⁾	N/A	Jonathan Sage-Martinson jonathan@funderscollaborative.org 651-280-2384
Business Assistance Programs (see Section	University Avenue Business Preparation Collaborative	\$1,075,000 ⁽²⁾	N/A	Isabel.Chanslor ichanslor@ndc-mn.org 651-379-8431
2.3.2)	Great Streets and Business Association Assistance Program	\$210,000	City of Minneapolis	Emily Stern Emily.stern@ci.minneapolils.mn.us 612-673-5191
	Other	\$7,670	N/A	Jonathan Sage-Martinson jonathan@funderscollaborative.org 651-280-2384
	Business Marketing Program ⁽⁴⁾	\$1,200,000	Metropolitan Council	Anne Taylor anne.taylor@metc.state.mn.us 651-602-1449
University Avenue / Cedar Riverside Betterments	Improved Street Lighting / Street Amenities	\$1,000,000 ⁽³⁾	City of St. Paul / Metropolitan Council	Kathryn O'Brien kathryn.obrien@metc.state.mn.us 651-602-1927

Mitigation Measures		Financial Commitment	Responsible Agency	Contact Information
(see Section 2.3.3)	Business Façade Improvements	\$150,000	City of Minneapolis	Emily Stern Emily.stern@ci.minneapolils.mn.us 612-673-5191
Promoting Business Access	Additional Business Signage	\$50,000	Metropolitan Council	Robin Caufman Robin.caufman@metc.state.mn.us 651-602-1457
(see Section 2.3.4)	Cooperative Advertising and Transit Fare Passes	\$250,000	Metro Transit	Robin Caufman Robin.caufman@metc.state.mn.us 651-602-1457
	TOTAL	\$16,657,670		

This amount reflects a decrease of \$150,000 from the amount reported in the Business Impacts SEA. This decrease reflects the actual amount dedicated in Living Cities funds to this effort.

This amount reflects an increase of \$400,000 from the amount reported in the Business Impacts SEA. This increase reflects an additional commitment of \$200,000 in funding from the Central Corridor Funders Collaborative supporting business marketing and support efforts in 2011 and another \$200,000 commitment in 2012.

(3) This amount reflects an increase of \$350,000 from the amount reported in the Business Impacts SEA. This increase reflects the actual amount dedicated to this effort.

This amount was approved September 28, 2011 by the Metropolitan Council to be used to retain a consultant to provide marketing assistance to Central Corridor businesses.

This amount reflects an increase of \$75,000 from the amount reported in the Business Impacts SEA. This increase reflects additional funds committed by the Central Corridor Funders Collaborative for marketing efforts from November 2011 to March 2012.

Table 2: Attachment A to the CCLRT Business Impacts SEA FONSI – Mitigation Measures: Staffing and Contract Commitments (Non-Direct Financial Commitments)

Mitigation Measures		Responsible Agency
Construction Contract	Special Events Plans	Metropolitan Council/Contractor
Construction Contract	Best Management Practices (BMPs)	Metropolitan Council/Contractor
	Contractor Community Relations Leader	Contractor
Project Communications	Construction Communication Plan	Metropolitan Council
	Construction Information Packet	Metropolitan Council
	Construction Signage	Metropolitan Council/Contractor
Parking Assistance	Construction Employee Parking Plan	Metropolitan Council/Contractor

This Report will be updated by the Metropolitan Council monthly throughout construction. The construction period is currently scheduled to be completed in 2013.

2.0 Activities Reported

2.1 Construction-related Calls, Complaints and Responses

Attachment A to this Report is a summary of construction and other calls and complaints received during the month of December and their response / resolution. During this month, a total of 38 complaints, comments or questions were received by Central Corridor Project Office staff (see Figure 1). This compares to a total of 78 in the month of November. A majority of calls and e-mails were responded to within 24-hours. Nearly all issues were responded to within one week.

- Calls/complaints received in the month of December concerned some of the following:
 - o Miscellaneous concerns about landscaping, noise, and various snow removal issues
 - o Complaints about traffic interruptions to utilities, property incidents, and safety/security issues;
 - Fewer complaints about construction, parking, pedestrian signage and access, and vehicle access; and,
 - o Inquiries bus routes and detours during construction;

Figure 1 is a summary, sorted by subject, of construction-related calls and e-mails received from April 2011 to December 2012.

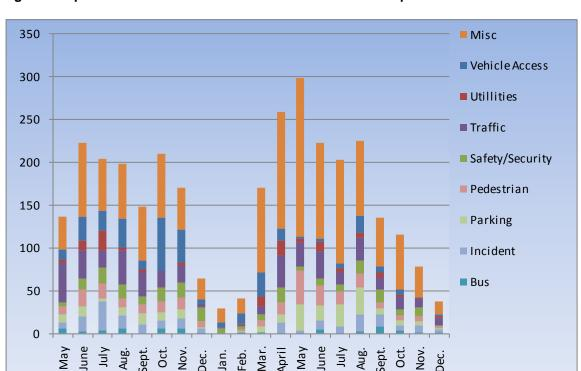


Figure 1: April 2011 - December 2012 Construction Hotline Complaints Received

2.2 Public Outreach and Communication Activities

During the month of December, the following major outreach activities took place.

<u>Construction Updates:</u> Construction updates, including maps of construction activities, were published weekly for the following areas:

- Downtown St. Paul
- University Avenue Capitol Area to Hamline
- University Avenue Hamline to Emerald
- Minneapolis Prospect Park; University of Minnesota East and West Bank

All current construction updates can be viewed at www.centralcorridor.org. In December, over 8,000 hits were recorded of users visiting the CCLRT Web site.

<u>News Releases:</u> The November-December issue of Making Tracks was issued in December, along with three news releases or news advisories regarding the:

- the end of major construction,
- availability of the Supplemental DEIS, and
- announcement of \$1.2 billion in development along the corridor.

All current news releases can be viewed at www.centralcorridor.org

<u>Transit Rider Alerts</u>: A link has been established on the home page of Metro Transit alerting riders of

Central Corridor transit services affected by construction to detours and other information. http://metrotransit.org/rail-construction.aspx

<u>GovDelivery</u>: GovDelivery is a listserv that CCLRT Outreach and Communications staff began using in May 2012 to update people on project news, including construction activities. It currently has over 9,194 contacts to which information project information is sent. Previously, the Outreach and Communications staff used a ConstantContact listserv to serve this function.

<u>Social Media</u>: CCLRT Outreach and Communications Staff uses Twitter to send press releases, newsletters, and weekly construction updates to the public. At the end of December @cclrt had over 2,052 followers.



Lunch On The Avenue at Bangkok Thai Deli's new location

<u>December Public Meetings / Events:</u> Almost 16 meetings / events took place in December, with an

estimated total attendance of nearly 300 people. These included Lunch on the Avenue events, Go Green Line promotion activities, construction communications meetings, and quarterly construction contractor evaluation meetings, See Attachment B1 for a list of all meetings held in December.

<u>Upcoming Public Meetings / Events:</u> A list of upcoming meetings scheduled for the month of January is included as Attachment B2. Many of the meetings listed are open to the public. More details are available by contacting the Outreach Coordinator identified in Attachment B2.

2.3 Funds Spent to Assist Businesses during Construction

The following is a summary of monthly activities related to the programs summarized in Tables 1 and 2 above.

2.3.1 Parking Assistance:

Neighborhood Commercial Parking Program: The City of St. Paul is funding and administering a program to address parking loss during and after CCLRT construction. The program provides forgivable loans to individual businesses and property owners to improve off-street parking resources. The limit for each loan is \$25,000, unless the parking is shared, in which case the amount can be more. Figure 2, below, depicts the locations where parking lot improvements have been or are being made.

Figure 2 - Parking Lot Improvement Locations

Significant Activities:

To date, the City of St. Paul HRA has approved over \$1.6 million in funding for 24 parking improvement projects.

- As of December 18, 2012 the following parking improvement projects have been completed under this program.
 - o 345 University Metro Social Services
 - o 353 University Ha Tien Market
 - o 377 University May's Market
 - 575 University Unidale Insurance
 - 672 University A1 Vacuum and Shuang Her Grocery (SE corner of St. Albans and University)
 - o 860-866 University Victoria Best Steak House and East-West Beauty Salon
 - 904-908 University Thong's Auto Repair and The Williams Store
 - o 933 University Safety Care
 - o 979 University Shear Pleasure Hair Salon
 - 1133 to 1141 University Twin Cities Monument, Realty Matrix Apartments, and Kimble Chiropractic
 - o 1159 University The Vietnam Center
 - 1556-60 Sherburne NE block of Snelling and University
 - 1647 University Hammond Awards
 - 1685 University Milbern Clothing
 - o 2119 University Subway parking lot
 - o 2447 University Design Press
 - The following projects are planned for completion by the end of 2013.
 - o 389 to 397 University Apartment building and Anh's Hair Salon
 - o 498 Arundel a remote lot for 441 University
 - 633 University Spectrum Staffing (NW corner Dale and University)
 - o 739 University Trung Nam
 - o 850-854 University Tai Hoa BBQ
 - NW block of Snelling and University shared parking between Axman and Turf Club
 - The following approved projects have dropped out of the program.
 - o 750 University Cambodian Employment
 - o 1449 University Hair Salons

Alley Improvements Program: The City of St. Paul has dedicated \$350,000 in their Capital Improvement Budget to improve alleys adjacent to the Central Corridor.

Significant Activities:

- All of the committed funds (a total of \$350,000) were obligated in the City of St. Paul's Capital Improvements Budget (CIB) to complete this program. Additionally, Met Council contributed \$282,000 in 2012 to pave 14 alleyways. All improvements have been completed.
 - o Lexington to Oxford (north side of University)
 - Victoria to Avon (south side of University)
 - o Avon to Grotto (north side of University)
 - o Grotto to St. Albans (bet. Thomas & Lafond)
 - o Grotto to St. Albans (north side of University)
 - o St. Albans to Dale (north side of University)
 - o MacKubin to Arundel (bet. Edmund & Thomas)
 - Arundel to Western (north side of University)
 - St. Albans to Dale (added as part of a parking improvement project)
 - o Arundel to Western (north side of University)
 - o Fry to Snelling (north side of University)
 - Snelling to Asbury (north side of University)
 - o Pascal to Albert (north side of University)
 - o Aldine Street to Fry Street (north side of University)
 - o Asbury Street to Simpson Street (north side of University)
 - o Simpson Street to Pascal Street (north side of University)
 - Griggs Street to Dunlap Street (north side of University)
 - o Chatsworth Street to Milton Street (south side of University)
 - Chatsworth Street to Milton Street (north side of University)
 - o Virginia Street to Farrington Street (south side of University)
 - o Farrington Street to Galtier Street (south side of University)
 - o Galtier Street to Marion Street (south side of University)

Construction Employee Parking Plan: Central Corridor LRT construction contracts require contractors to minimize use of available on-street parking by developing an employee parking plan.

Significant Activities:

A construction employee parking plan has been developed, submitted, and approved by CCPO staff for the Civil East (St. Paul) and Civil West (Minneapolis) construction contracts. Enforcement of contractor parking requirements is part of the duties of CCPO construction inspectors. Any complaints received from the public regarding contractor parking are immediately responded to by CCPO outreach staff.

2.3.2 Business Assistance Programs:

Business Support Fund: The Business Support Fund program provides no-interest forgivable loans to small businesses (gross annual sales less than \$2 million) that experience construction-related loss of sales.

Significant Activities:

Twenty-four loans to businesses, totaling \$314,892, were approved in December 2012. Thirteen of the loans approved were to businesses that had not received a loan previously. Eleven were to businesses that were able to document additional losses so that their loans reached the \$20,000 maximum. One application has been held pending additional information. A total of \$2,692,015 has been disbursed since 2011, and 65% of the total loans made have gone to businesses that were owned by persons of color. (See Attachment C for a depiction of funds disbursed.)

Business Support Fund -				Percent		
Financial Activities	Allocation	Approvals	Balance	Remaining		
Minneapolis						
Cedar Riverside	\$289,825	\$289,825	\$0	0%		
Stadium Village	\$221,994	\$240,000	(\$18,006)	0%		
Prospect Park	\$345,324	\$225,287	\$120,037	35%		
Minneapolis Total	\$857,143	\$755,112	\$102,031	12%		
Business Support Fund - Financial Activities	Allocation	Approvals	Balance	Percent Remaining		
	Saint Pau	ıl				
Emerald to Hampden						
(North Side of University Avenue)	\$169,616	\$111,497	\$58,119	34%		
Emerald to Hampden						
(South Side of University Avenue)	\$514,149	\$85,183	\$428,966	83%		
Hampden to Aldine						
(North Side of University Avenue)	\$524,750	\$128,013	\$396,737	76%		
Hampden to Aldine						
(South Side of University Avenue)	\$180,217	\$207,933	(\$27,716)	0%		
Aldine to Syndicate						
(North Side of University Avenue)	\$222,621	\$248,118	(\$25,497)	0%		
Aldine to Syndicate						
(South Side of University Avenue)	\$270,326	\$65,918	\$204,408	76%		
Syndicate to Lexington						
(North Side of University Avenue)	\$63,079	\$70,911	(\$7,832)	0%		
Syndicate to Lexington						
(South Side of University Avenue)	\$14,557	\$0	\$14,557	100%		
Lexington to Dale						
(North Side of University Avenue)	\$169,827	\$191,848	(\$22,021)	0%		
Lexington to Dale						
(South Side of University Avenue)	\$203,793	\$220,262	(\$16,469)	0%		
Dale to Rice						
(North Side of University Avenue)	\$150,418	\$338,122	(\$187,704)	0%		
Dale to Rice						
(South Side of University Avenue)	\$373,620	\$127,412	\$246,208	66%		
Lowertown St. Paul	\$95,409	\$141,686	(\$46,277)	0%		
St. Paul Total	\$2,952,381	\$1,936,903	\$1,015,479	34%		
Grand Total	\$3,809,525	\$2,692,015	\$1,117,510	29%		

Business Improvement / Expansion Assistance: The Business Improvement / Expansion Assistance program includes \$700,000 available in loan, grant, and Program Related Investment (PRI) funds to assist targeted businesses with significant growth opportunities and/or that are in a position to buy or improve their own buildings with the goal of reinforcing the importance of locally- and minority-owned businesses to the Central Corridor. This program will be administered by the Neighborhood Development Center (NDC).

Significant Activities:

The following loans have been approved under this program:



- May's Building, 377 University Avenue: \$50,000 expansion loan and \$60,000 façade grant.
- A-1 Vacuum Cleaner, 666 University Avenue: \$50,000 expansion loan and \$10,000 façade grant.
- X-Treme Beauty Salon, 500 N. Dale Street: \$20,000 expansion loan.
- Ha Tien Grocery Store, 353 University Avenue: \$200,000 expansion loan and \$30,000 façade grant.

See Attachment D for a 2012 mid-year report from the NDC on these programs.

2012 Financial Activities:	Amount
Living Cities Small Business Expansion loans	\$320,000
Business façade improvement for small businesses	\$109,247
Loan Loss Reserve Fund that supports Program Related Investment loan for building owners and business expansion	\$150,000
NDC's administrative costs	\$33,250
Total	\$612,497

Business Resources Collaborative (BRC): The Business Resources Collaborative (BRC) is an informal coalition that provides support and technical assistance to businesses affected by the Central Corridor LRT Project. The BRC has received \$315,000 in grants in support of its operations. The BRC provides the following services to businesses along the Central Corridor:

- o Provide business consulting and technical assistance (e.g., business and real estate development loan assistance; parking; energy efficiency programs; advocacy, information and referrals).
- o Provide and maintain a business resource/information clearinghouse (http://www.readyforrail.net).
- Provide a grassroots "buy local" marketing campaign to help provide customers to Central Corridor businesses during project construction.

Financial Activities:	Amount
Creation and facilitation of Central Corridor Business Resources Collaborative. (June 2009)	\$15,000
Creation of the Central Corridor Funders Collaborative Corridor-wide business development strategy, announcement of the strategy, creation of an evaluation framework, and facilitation for 2010. (Feb. 2010)	\$90,000
Grassroots buy local marketing plan. (Nov. 2010)	\$50,000
City of St. Paul funding to Midway Chamber of Commerce to assist in business marketing efforts (paid to Nemer Fieger).	\$75,000
Central Corridor Funders Collaborative funding to Midway Chamber of Commerce to assist in Business Marketing Efforts	\$75,000
Total	\$305,000

University Avenue Business Preparation Collaborative (U7): The University Avenue Business Preparation Collaborative (U7) was created by community development organizations to provide marketing support, on-site business consulting, resource center and planning center, small business workshops, grants for marketing and façade improvements, microlending and financing support to small businesses along the Central Corridor. All funds reported in the Business Impacts SEA for this activity have been disbursed.

Significant Activities:

Since 2009, U7 staff and the BRC have provided over 7,600 hours of one-on-one assistance to more than 130 Central Corridor businesses.

See Attachment E for the U7's Fiscal Year 2012 report on activities.

Financial Activities	Amount
Program to help small through training, technical assistance, and financing. (Jan 2009)	\$200,000
Program to help small business through training, technical assistance, and financing. (Feb. 2010)	\$100,000
Program to help small businesses through training, technical assistance, and financing.(Sept. 2010)	\$100,000
Program to help small businesses through training, technical assistance, and financing. (April 2011)	\$200,000
Bigelow Foundation (\$50,000 in 2009 and \$75,000 in 2010) to prepare small businesses for Central Corridor LRT construction.	\$125,000
St. Paul Foundation (\$75,000 in 2009 and \$75,000 in 2010) to prepare small businesses for Central Corridor LRT construction.	\$150,000
Program to help small businesses through training, technical assistance, and financing. (April 2012)	\$200,000
Total	\$1,075,000

Great Streets and Business Association Assistance Program: The City of Minneapolis will contribute a total of \$210,000 for business technical and marketing support.

In December, \$4,000 disbursed to the West Bank Business Association for outreach, advocacy and construction mitigation efforts with West Bank businesses.

Financial Activities (Minneapolis along University Ave, Cedar Riverside):	Amount
Business Association Assistance Program	\$20,500
Great Streets Business District Support Grants	\$149,750
City Business Finance Assistance to the African Development Center	\$40,000
Total	\$210,250

Other Business Assistance: The "Other" category in Table 1 consists of funding commitments from the Central Corridor Funders Collaborative (CCFC). All funds reported in the Business Impacts SEA for this activity have been disbursed.

Financial Activities	Amount
Central Corridor Partnership to support public presentations from Bill Knowles (business mitigation consultant)	\$3,000
Asian Economic Development Association to support consultation / presentations by Thao Tran (business mitigation consultant).	\$4,670
Total	\$7,670

Business Marketing Program: On September 28, 2011, the Metropolitan Council approved the use of \$1.2 million in Central Corridor LRT project contingency funding for use to market businesses during project construction. The program will focus on increasing awareness of the diversity of businesses in the Central Corridor area of St. Paul and Minneapolis, increase customer traffic, and minimize lost business revenues.

Significant Activities:

MOD and Co. has been contracted to conduct the marketing program on behalf of the Metropolitan Council. See Attachment F for a report of activities conducted as part of the business marketing campaign in the month of December.

Financial Activities	Amount
Marketing Agency Contract Fees	\$483,989
Administrative Costs	\$14,000
Total	\$497,989

2.3.3 University Avenue / Cedar-Riverside Betterments:

Improved Street Lighting / Street Amenities: The City of St. Paul has contributed additional funds to the project in the amount of \$1,000,000 to include street lighting, colored paving, and other amenities within the public right of way, to enhance the pedestrian character of University Avenue and downtown business districts.

Significant Activities:

These improvements were implemented concurrently with CCLRT construction, and were funded using CCLRT contingency funds. The improvements were made as part of CCLRT construction and are complete as of December 31, 2012.

Business Façade Improvement Financing: The City of Minneapolis has committed \$150,000 for business façade-improvement matching grants to businesses along the project corridor.

Significant Activities:

To date, the City of Minneapolis has expended \$69,530 for the Great Streets Façade Improvement Program in Central Corridor business districts. During December, there were no activities to report for this program.

2.3.4 Promoting Business Access:

Additional Business Signage: The Metropolitan Council will employ movable variable message signs during construction to assist travelers in accessing businesses in response to frequent changes in construction activities. A total of \$50,000 will be allocated by the Metropolitan Council for this additional business signage.

Significant Activities:

All funds (\$50,000) in this category have been expended to purchase the variable message signs.

In December, the variable message signs were stored for the winter. They will be used in 2013 as needed during the CCLRT Systems construction.

Cooperative Advertising and Transit Fare Passes: Metro Transit will provide \$250,000 in marketing support in the form of cooperative advertising and fare passes to businesses for distribution to customers.

Significant Activities:

To date, a total of \$164,762 has been expended on the following activities:

- Go To Passes for U7 Business Support Staff: In 2011, four Go To Passes with two months fare (totaling \$567) were provided to U7 to support their outreach efforts to Central Corridor businesses by providing transportation to interns going door-to-door to talk about available loan programs and related workshops.
- <u>Development / Deployment of Metro Transit Bus Side Ads (2011)</u>: A total of six Metro Transit buses were used to promote patronage of Central Corridor businesses during year one of construction. These ads ran from May through November 2011. From July to December 2012, a total of 30 Metro Transit buses are being used to promote Central Corridor businesses (total for 2011 and 2012 is \$163,555).
- Go To Passes for Go Green Saturday Promotion: On November 24, 2012, Metro Transit offered free
 passes for 320 rides (\$640 value) to shop along the Central Corridor as part of the Go Green
 Saturday event.

2.3.5 Construction Contract:

Construction Access Plans: Construction contracts (Civil East – St. Paul, and Civil West – Minneapolis) include \$200,000 for construction access plans. Businesses will be notified of any changes to access at least two weeks prior to the start of construction.

Significant Activities: Outreach efforts and other contracting activities related to maintaining access were significantly completed in November 2012, as civil construction activities are scheduled to conclude at the end of 2012.

Contractor Incentive Program: A contractor incentive program is being provided for the two major construction contracts (Civil East – St. Paul and Civil West – Minneapolis). This program is intended to encourage effective communication and cooperation between the contractor, businesses and residents. A Construction Communication Committee ("CCC") composed of business owners, residents, and other stakeholders will be created for each outreach sector identified in contract documents. The CCC will meet every two weeks to vote on identified evaluation criteria measuring contractor efforts to minimize construction-related impacts and award quarterly incentives to contractors demonstrating compliance with these measures. The construction contracts include an \$850,000 allowance (project-wide total) for the contractor incentive program.

Significant Activities:

To date, seven evaluations have taken place by CCC's for the Civil East and Civil West construction contracts. The table below summarizes, by contract by Quarter, the Contractor Incentive funds available and the amount the CCC voted to award, based on Contractor performance.

	Civil East		Civil West	
	Funds Available	Funds Awarded	Funds Available	Funds Awarded
2010 – Quarter 4	\$50,000	\$46,920 (94 percent of total)	\$10,000	\$9,920 (99 percent of total)
2011 – Quarter 1	\$40,000	\$30,993 (77 percent of total)	\$20,000	\$20,000 (100 percent of total)
2011 – Quarter 2	\$60,000	\$25,085 (42 percent of total)	\$25,000	\$18,891 (75 percent of total)
2011 – Quarter 3	\$70,000	\$23,200 (33 percent of total)	\$25,000	\$20,000 (80 percent of total)
2011 – Quarter 4	\$70,000	\$27,500 (39 percent of total)	\$25,000	\$18,150 (73 percent of total)
2012 – Quarter 1	\$50,000	\$40,000 (80 percent of total)	\$20,000	\$16,327 (82 percent of total)

2012 – Quarter 3	\$70,000	\$45,500 (60 percent of total)	\$25,000	\$21,250 (85 percent of total)
Total (to date)	\$470,000	\$273,398 (58 percent of total)	\$175,000	\$145,788 (83 percent of total)

2.3.6 Project Communications:

Construction Communication Plan (Special Signage): Construction signage will include "Open for Business" signage and other information alerting drivers and pedestrians to construction impacts or other relevant information (e.g., available parking, alternative access, etc.). Approximately four signs will be required per block of construction, and signs will be in place until substantial completion of construction of the surface elements of the project.

Significant Activities:

Construction signage is in place in areas where Civil East (St. Paul) and Civil West (Minneapolis) construction activities are ongoing.

Community Outreach Coordinators: Community Outreach Coordinators will be provided by the Metropolitan Council throughout project construction. The Community Outreach Coordinators act as a liaison between the public and local businesses, including minority-owned businesses, and project contractors. Community Outreach Coordinators are available to answer questions and direct specific construction related concerns back to project contractors and the Metropolitan Council. The Metropolitan Council has dedicated \$4,000,000 to this effort, which includes salary and benefits for a fully staffed Central Corridor Outreach and Communications Team for the four years of project construction from 2010 through 2013. See Attachment G for a display of current Outreach staff and their contact information.

2.4 Requests for Business Assistance and Response

Several of the programs summarized in Section 3 involve direct assistance to businesses in the forms of loans, grants, or other direct assistance. Programs that are managed in this way are listed below, along with information on the number of requests to receive assistance from these programs.

<u>Neighborhood Commercial Parking Program (City of St. Paul)</u>: To date, a total of 50 applications have been received by the City of St. Paul and 24 projects have applied and two voluntarily dropped out of the program. The City has closed the application process for this program.

<u>Business Support Fund</u>: To date, a total of 195 loans been approved by the City of St. Paul. A total of 14 applications for loans were not funded, as reported below:

- One of the applicant businesses closed prior to the loan being disbursed.
- Six were not eligible as they actually demonstrated business revenues that increased from periods
 prior to construction. Two of the six later reapplied with additional demonstrated losses and the
 applications were then deemed eligible and approved.
- Two were not eligible as they were not retail establishments.
- Two were not eligible as they were outside the established geographic area for qualified applicants.

- One did not meet minimum required time for being in business on the corridor (one-year minimum).
- One was the subject of an adverse action taken by the City of St. Paul and was evicted by the landlord before the loan application was processed
- One was not eligible because the previous year's sales exceeded \$2 million.

(See Attachment C for a visual depiction of the status of funds approved.)

<u>Business Improvement / Expansion Assistance</u>: Loans have been made to four businesses along the Central Corridor, as reported in Section 2.3.2 of this report.

<u>Business Façade Improvement Financing (City of Minneapolis)</u>: To date, 22 applications have been received to access funds administered through this program with 19 applications approved and/or funded (one additional application was submitted and then later withdrawn).

2.5 Business Openings / Closings / Relocations

The following update on number of Central Corridor business openings, closings, and relocations uses data gathered by CCPO Outreach staff. Outreach staff maintains an inventory of Central Corridor businesses, which provides a comprehensive contact database. This inventory is a list of street-level business establishments that are found along the Central Corridor alignment from the West Bank area of Minneapolis to downtown St. Paul.



The information in the following table reflects known business openings, closings and relocations on the Central Corridor for the month of December.

Change in Central Corridor Businesses						
(December 1, 2012 to December 31, 2012)						
Business Openings 5						
Business Closings	2					
Business Relocations off Corridor 0						
Business Relocations on Corridor	2					

3.0 Frequently Asked Questions

3.1 How do I request a translated summary of this report?

Please contact the Central Corridor Public Outreach and Communications Team for assistance:

Central Corridor email: centralcorridor@metc.state.mn.us

Hotline: 651-602-1404

Requesting a Spanish Summary of Report:

¿Cómo puedo solicitar un resumen traducido de este informe?

Por favor comuníquese con el *Equipo de Corredor Central Publico de Alcance y Comunicación (*Central Corridor Public Outreach and Communications Team) para asistencia.

Correo electrónico del Equipo de Corredor Central: centralcorridor@metc.state.mn.us Línea de ayuda: (651) 602-1404

Requesting a Vietnamese Summary of Report:

Làm thế nào để yêu cầu một bản tóm tắt dịch của báo cáo này?

Xin vui lòng liên hệ với Central Corridor Public Outreach and Communications Team để được hỗ trợ:Central Corridor email: centralcorridor@metc.state.mn.us

Hotline: 651-602-1404

Requesting a Somali Summary of Report:

Sideen u dalbadaa warbixintaan kooban oo la fasiray?

Fadlan la soo xiriir Central Corridor caawimada dadweeynaha iyo kooxda farriinta dadweeynaha u qaabilsan.

Central Corridor Eemeylkoodu waa: centralcorridor@metc.state.mn.us

Teleefoonka: 651 602 1404

Requesting a Hmong Summary of Report:

Yuav ua li cas thiaj li thov tau daim ntawv txhais ua lus Hmoob txog cov xov xwm no?

Yog koj xav tau kev pab, thov hu los yog sau ntawv rau tom cov Koos Haum (Central Corridor Public Outreach and Communications Team).

Sau ntawv rau: centralcorridor@metc.state.mn.us

Xov Tooj: 651-602-1404

3.2 How can I report a construction-related problem?

To report problems that arise during construction, call the 24-hour hotline at 651-602-1404.

3.3 How can I get information on business assistance during construction?

"Ready for Rail" is a great source for information on programs to assist Central Corridor businesses during construction and can be found at http://www.readyforrail.net/ or by calling 651-280-2384.

3.4 How can I comment on the project?

The outreach program provides many avenues for people to submit comments and concerns. The outreach team forwards your comments and concerns to the engineers.

Central Corridor email: centralcorridor@metc.state.mn.us

Phone line: 651-602-1645

Attend a public meeting. See the Central Corridor meetings page at www.centralcorridor.org

3.5 Where do I get information about job opportunities

The Met Council and Central Corridor Funders Collaborative created www.lrtworks.org for job seekers to register their qualifications.

3.6 How can the public get construction information?

Details about construction will be available at www.centralcorridor.org and the public will be notified in advance about work, including detours and road closures. Project outreach coordinators began surveying business and property owners in the spring of 2008 for details on their points of access to help engineers design the line and plan construction.

Attachment A Summary of Monthly Complaints / Response

Category	Description	Response	Responded Within 24 Hours	Responded Within 1 Week	Date Received	Date Responded
	VIL WEST = 12 CIVIL EAST = 26		24 Hours	willin i week		
Bus = 2 Bus	Bus Shelters	Dan responded by email with bus shelter	X		12.17.2012	12.18.2012
Bus	Buses on Wash Ave/UofM Campus?	Dan responded by email. No date on the return of buses to Washington Avenue at this time.		Х	12.28.2012	01.02.2013
Incidents = 3		buses to washington Avenue at this time.				
Incidents	Pickup Damage				12.03.2012	
Incidents	Broken Window - Hubbard Broadcasting				12.12.2012	
Incidents	Loose bricks - 440 Univ		X		12.19.2012	12.19.2012
Misc = 15						
Misc	Leaf Clean-up - 12th Street, Jackson to Robert	Nkongo responded via email 12/3. Resolved 12/4.	X		12.03.2012	12.03.2012
Misc	Walk lowered 4" - Best Steak House	Nkongo responded to caller; issue resolved by 12/13.	X		12.03.2012	12.03.2012
Misc	Great Brakes Landscaping Area		X		12.03.2012	
Misc	Noise Issue - 1849 Washington Ave S	Dan responded by phone; information provided. No overnight work scheduled at this time.	X		12.03.2012	12.03.2012
Misc	Hiawatha Bike Trail Open?	Dan responded by email. Bike path remains closed in 2013 for construction	Х		12.03.2012	12.04.2012
Misc	691 Robert Sidewalk & Landscaping	Jason Jaworski responded to caller; no sidewalk extension anticipated.	X		12.04.2012	12.04.2012
Misc	Tracks Cleared of Snow - Fire Department	Laura Baenen responded to caller; snow cleared.	X		12.09.2012	12.09.2012
Misc	Platform out of place - 308 Prince	Spoke with caller via phone	X		12.12.2012	12.12.2012
Misc	Driving over snow bank - UofM Landscape Arch	Issue was addressed at the Civil West and Systems progress meetings.	X		12.13.2012	12.13.2012
Misc	Poor tree	Joy responded by email. CCPO will review and determine solution.		X	12.14.2012	12.17.2012
Misc	Leak new areaway - A-1 Vacuum	Sent through damage process.	X		12.17.2012	12.17.2012
Misc	Snow & Ice Removal - Driggs & Univ	Michelle responded to caller; concern forwarded to MT facilities.	X		12.17.2012	12.17.2012
Misc	Electrician vehicles blocking lane - EB Univ @ Victoria	Walsh reported vehicles were corporate vehicles, authorized to park there.	X		12.18.2012	12.18.2012
Misc	Start/Stop & Metrodome Collapse etc.	Dan responded by phone, information provided.	X		12.21.2012	12.21.2012
Misc	No Shelter to protect against elements - Univ Ave				12.30.2012	
Parking = 1						
Parking	Parking @ 2829 Univ area	Dan responded by phone; directions provided.	X		12.18.2012	12.18.2012
Pedestrian = 3						
Pedestrian	Ped Audio Sign not working - Univ & Fairview	Nkongo responded to caller; signal pole to be fixed with change order.	X		12.03.2012	12.03.2012
Pedestrian	Wheelchair Access Removed - 858 Univ		X		12.12.2012	12.12.2012
Pedestrian	Snow Removal from Walkways - UofM	Dan responded by email. CCPO will have a		X	12.14.2012	12.18.2012

Safety Security =	Safety Security = 1									
Safety Security	y Ped Ramp Collapsed - The Points Responded to caller by phone X		12.09.2012	12.09.2012						
Traffic = 8	raffic = 8									
Traffic	Exit to Regions open?	Michelle called back 12/03 and provided requested information.	X		12.03.2012	12.03.2012				
Traffic	Cars traveling wrong way to Parking Ramp - Cedar & 6th	Walsh responded by telephone	Х		12.03.2012	12.03.2012				
Traffic	Keep Right Sign Down - 899 N Dale				12.04.2012					
Traffic	Lane Blocked - Carl Bolander Pick-up - Univ & Virginia	Caller did not request call back; Walsh looked into, issue resolved.	X		12.04.2012	12.04.2012				
Traffic	Berry & Univ barrels	Michelle responded to caller; Walsh removed barrels.	X		12.12.2012	12.12.2012				
Traffic	Street Lights - Victoria to Gratto				12.13.2012	12.13.2012				
Traffic	Traffic detection - 12th & Cedar	Issue forwarded to City of St. Paul.	X		12.17.2012	12.17.2012				
Traffic	Sign Restricting Driveway - 1246 Univ Ave				12.31.2012					
Utilities = 2										
Utilities	Electric - 397 Univ	Shoua responded to caller; Xcel was experiencing a power outage.	X		12.13.2012	12.13.2012				
Utilities	10-5 Power Loss Damage - 842 Vandalia	Shoua asking Dave Madigan for response		Х	12.28.2012	01.03.2013				
Vehicle Access =	3									
Vehicle Access	World Trade Tower Ramp - Cedar bt 7th & Exchange	Responded by telephone.	Х		12.05.2012	12.05.2012				
Vehicle Access	7th Shut Down w/o Notice	Spoke with caller by phone.	Χ		12.05.2012	12.05.2012				
Vehicle Access	Road Closed to UoM Hospital?	Dan responded by phone, left voicemail with information and call back number	X		12.17.2012	12.18.2012				

Attachment B1 Summary of Past Monthly Meetings (December 2012)

December 2012

1. Metropolitan Council initiated public meetings/events								
Date	Start Time	Meeting location and address	Group/Host	Topic/Purpose of Meeting	Stakeholder Attendees	Attendees Expected	Project Contact & Phone #	

2. Projec	ct partner i	nitiated meetings/even	ts				
Date	Start Time	Meeting location and address	Group/Host	Topic/Purpose of Meeting	Stakeholder Attendees*	Attendees Expected	Project Contact & Phone #
12/7/12	11:00AM	Caffe Biaggio, 2356 University Avenue W, St. Paul, MN	Midway Chamber of Commerce	Go Green Line Fridays		30	Centralcorridor
12/13/12	12:00 PM	Fasika, 510 North Snelling Avenue, St. Paul, MN 55104	Midway Chamber of Commerce	Lunch on the Avenue		30	Centralcorridor
12/14/12	11:00 AM	Flamingo Restaurant, 490 N Syndicate Street, St. Paul, MN	Midway Chamber of Commerce	Go Green Line Fridays		30	Centralcorridor
12/20/12	2:30 PM	540 Fairview Avenue North, St. Paul, MN 55104 Conference Room 2&3, Second Floor	Robin Caufman	DBE/AA Joint Oversight Committee Meeting		30	Cagaoan, Sandie
12/21/12	11:00 AM	Bangkok Thai Deli, 333 University Avenue West, St. Paul, MN	Midway Chamber of Commerce	Go Green Line Fridays		30	Centralcorridor
12/27/12	12:00 PM	Bangkok Thai Deli, 333 University Avenue West, St. Paul, MN 55103	Midway Chamber of Commerce	Lunch on the Avenue		30	Centralcorridor
12/28/12	11:00 AM	Hoa Bien Vietnamese Restaurant, 1105 University Avenue W, St. Paul, MN	Midway Chamber of Commerce	Go Green Line Fridays		30	Centralcorridor

Page 1 of 3 or information about a specific meeting, contact the identified outreach coordinator:

Nkongo Cigolo (651) 602-1559 Dana Happel (651) 602-1954 Dan Pfeiffer (651) 602-1952 Michelle Webb (651) 602-1485

Jessica Hill (651) 602-1840

Shoua Lee (651) 602-1014

December 2012

3. Meetin	gs with Sta	keholders					
Date	Start Time	Meeting location and address	Group/Host	Topic/Purpose of Meeting	Stakeholder Attendees*	Attendees Expected	Project Contact & Phone #
12/4/12	10:00 AM	Best Steak House, 860 University Avenue West, Saint Paul, MN 55104	Nkongo Cigolo	Meeting with Best Steak House to Review Sidewalk Complaints/Damages	Best Steak House- Corridor Business	6	Cigolo, Nkongo
12/6/12	10:00 AM	Dinnaken Properties, 900 Washington Avenue SE, Minneapolis, MN 55414	ССРО	East Bank Construction Communication Committee	CCPO, AMJV, Committee Members	15	Pfeiffer, Daniel
12/10/12	11:30 AM	Profile Event Center, 2630 Unversity Avenue SE, Minneapolis, MN 55414	ССРО	Prospect Park Construction Communication Committee	CCPO, AMJV, Committee Members	20	Pfeiffer, Daniel
12/13/12	11:15 AM	480 Cedar Street, St. Paul, MN 55101	MPR	Construction update with MPR	MPR management	5	Happel, Dana
12/14/12	1:30 PM	Community Centers, St Paul, MN	ССРО	Deliver flyers for Supplemental Draft Environmental Impact Statement			Webb, Michelle
12/17/12	12:00 PM	ASANDC and DCC, 774 University Avenue West and 1080 University Avenue West, St Paul, MN	ССРО	Deliver SDEIS and public hearing flyers		5	Webb, Michelle
12/18/12	3:00 PM	CCPO-Open-Office	Thao Nguyen	Interview with Thao Nguyen	Thao Nguyen	3	Webb, Michelle
12/20/12	2:00 PM	Commons Hotel, 615 Washington Avenue SE, Minneapolis, MN 55454	Stadium Village Commercial Association	Stadium Village Commercial Association- December Social	Association Members, Community Members, CCPO	30	Pfeiffer, Daniel

Page 2 of 3 or information about a specific meeting, contact the identified outreach coordinator:

Nkongo Cigolo (651) 602-1559 Dana Happel (651) 602-1954 Dan Pfeiffer (651) 602-1952 Michelle Webb (651) 602-1485

Jessica Hill (651) 602-1840

Shoua Lee (651) 602-1014

December 2012

3. Meetin	. Meetings with Stakeholders									
Date	Start Time	Meeting location and address	Group/Host	Topic/Purpose of Meeting	Stakeholder Attendees*	Attendees Expected	Project Contact & Phone #			
12/27/12	11:15 AM	480 Cedar Street, St. Paul, MN 55101	MPR	Construction update with MPR	MPR management	5	Happel, Dana			

Page 3 of 3 or information about a specific meeting, contact the identified outreach coordinator:

Attachment B2 Summary of Upcoming Monthly Meetings

(January 2013)

January 2013

Date	Start Time	Meeting location and address	Group/Host	Topic/Purpose of Meeting	Stakeholder Attendees	Attendees Expected	Project Contact & Phone #
1/10/13	8:00 AM	Model Cities, 839 University Avenue W., Saint Paul, MN 55104	Central Corridor Light Rail Project	Supplemental Environmental Impact Statement Public Hearing	Stakeholders-All	50	Cigolo, Nkongo
1/10/13	6:00 PM	Goodwill Easter Seals, 553 North Fairview Avenue, Saint Paul, MN 55104	Central Corridor Light Rail Project	Supplemental Environmental Impact Statement Public Hearing	Stakeholders-All	50	Cigolo, Nkongo

2. Proje	2. Project partner initiated meetings/events									
Date	Start Time	Meeting location and address	Group/Host	Topic/Purpose of Meeting	Stakeholder Attendees*	Attendees Expected	Project Contact & Phone #			
1/4/13	11:00 AM	Bun Mi Sandwiches, Stadium Village, 604 Washington Avenue SE, Mpls, MN	Midway Chamber of Commerce	Go Green Line Fridays		30	Centralcorridor			
1/10/13	12:01 PM	Keys Cafe, 767 Raymond Avenue, St. Paul, MN 55114	Midway Chamber of Commerce	Lunch on the Avenue		30	Centralcorridor			

3. Meetings with Stakeholders											
Date	Start Time	Meeting location and address	Group/Host	Topic/Purpose of Meeting	Stakeholder Attendees*	Attendees Expected	Project Contact & Phone #				
1/7/13	11:30 AM	Profile Event Center, 2630 Unversity Avenue SE, Minneapolis, MN 55414	ССРО	Prospect Park Construction Communication Committee	CCPO, AMJV, Committee Members	20	Pfeiffer, Daniel				

Page 1 of 2 or information about a specific meeting, contact the identified outreach coordinator:

January 2013

3. Meetings with Stakeholders											
Date	Start Time	Meeting location and address	Group/Host	Topic/Purpose of Meeting	Stakeholder Attendees*	Attendees Expected	Project Contact & Phone #				
1/10/13	10:15 AM	Saint Paul Area Chamber of Commerce, 401 Robert Street, Board Room, St. Paul, MN 55101	ССРО	Quartely Contractor Evaluation Meeting	Construction Communication Committee	10	Happel, Dana				
1/10/13	2:00 PM	Grace University Lutheran Church, 324 Harvard Street SE, Minneapolis, MN 55414	ССРО	East Bank Construction Communication Committee	CCPO, AMJV, Committee Members	15	Pfeiffer, Daniel				

Page 2 of 2 or information about a specific meeting, contact the identified outreach coordinator:

Attachment C CCLRT Business Support Fund Status Report December 2012

CCLRT Business Support Fund December 2012 Status Report



\$289,825 Cedar-Riverside
North and South

\$221,994 Stadium Village

\$345,324 Prospect Park

\$169,616 \$514,149 Emerald-Hampden South

\$524,750 Hampden -Aldine North \$180,217 Hampden - Aldine South

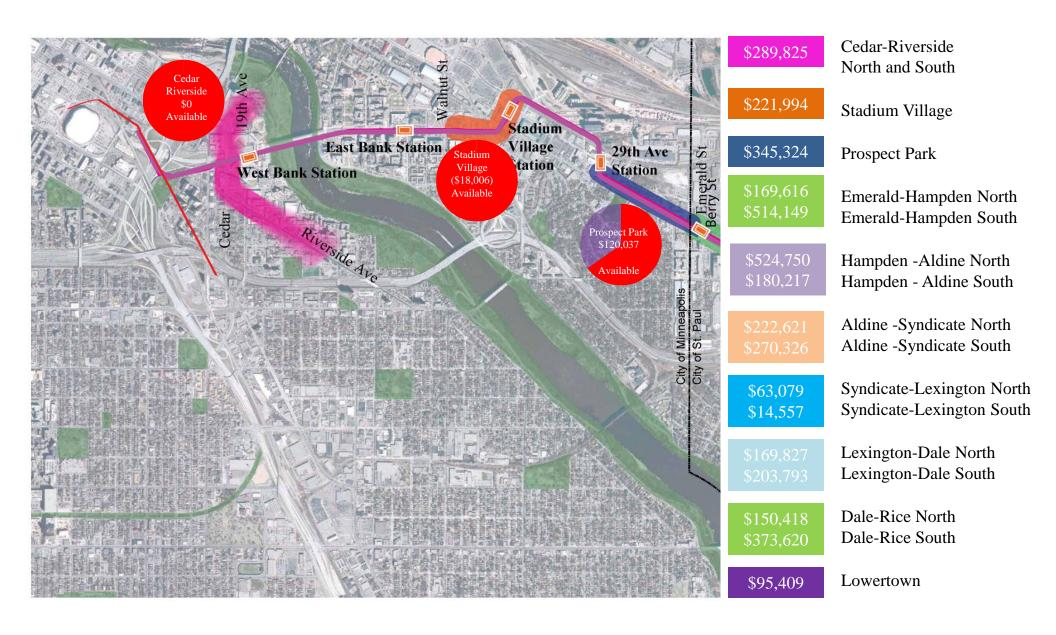
\$222,621 Aldine -Syndicate North \$270,326 Aldine -Syndicate South

\$63,079 Syndicate-Lexington North \$14,557 Syndicate-Lexington South

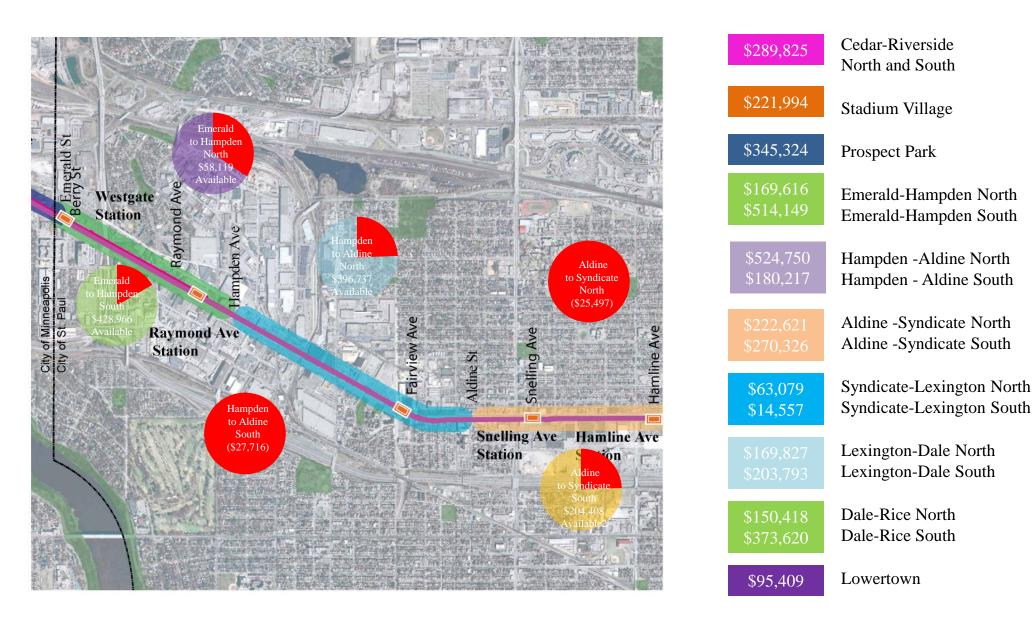
\$169,827 Lexington-Dale North \$203,793 Lexington-Dale South

\$150,418 Dale-Rice North \$373,620 Dale-Rice South

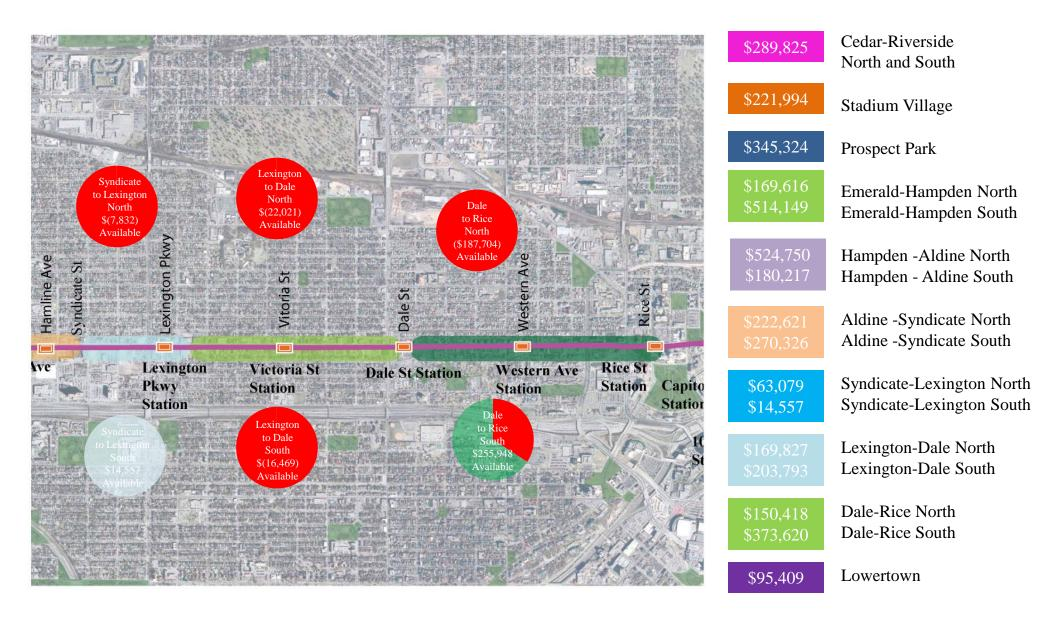
\$95,409 Lowertown



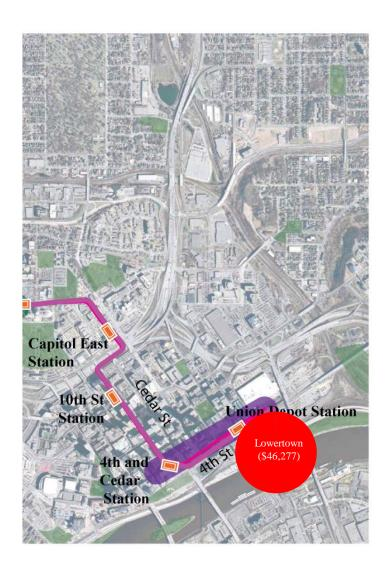
CCLRT Business Support Fund December 2012 Status Report



CCLRT Business Support Fund December 2012 Status Report



CCLRT Business Support Fund December 2012 Status Report



Cedar-Riverside \$289,825 North and South \$221,994 Stadium Village \$345,324 Prospect Park Emerald-Hampden North Emerald-Hampden South \$524,750 Hampden -Aldine North Hampden - Aldine South Aldine -Syndicate North Aldine -Syndicate South Syndicate-Lexington North \$63,079 Syndicate-Lexington South \$14,557 Lexington-Dale North Lexington-Dale South Dale-Rice North Dale-Rice South Lowertown \$95,409

Attachment D U7 and NDC Corridors of Opportunity Report

Corridors of Opportunity Policy Board DATE: 10.24.12 ITEM #:

ITEM: Projects funded with Corridors of Opportunity loan resources

SUBMITTED BY/STAFF CONTACT: Mary Kay Bailey, The Saint Paul Foundation

PURPOSE AND ACTION REQUESTED: The purpose of this item is to inform the Policy Board of several loans that have been approved or closed by our lending partners (Neighborhood Development Center (NDC); LISC, Family Housing Fund, and Twin Cities Community Land Bank). No action requested.

BACKGROUND: Through Living Cities, our region has received \$10 million in commercial debt and \$3 million in Program Related Investments (PRIs) which are low interest loans for a charitable purpose. These funds are being used in the following ways:

Small Business Loan Fund

NDC is deploying \$700,000 of PRI to support to businesses along University Avenue to:

- a) Buy their buildings in order to secure building ownership in advance of future land value appreciation
- b) Make improvements to and/or grow the business for the purposes of:
 - i. Making visual enhancements that showcase the long-term potential for small, local, often minority or immigrant-owned businesses to anchor sites along the Central Corridor.
 - ii. Invest in the business so that it may expand and bring additional jobs to the Central Corridor.

Affordable Housing/Transit Oriented Development Loan Fund

A \$14.3 million pool comprised of \$10 million of commercial debt (managed by LISC) and \$4.3 million in PRIs (\$2.3 million from Living Cities and an additional \$2 million from the Family Housing Fund) supports affordable housing preservation and development and new mixed use TOD projects along Central, Hiawatha, and Southwest LRT corridors.

SMALL BUSINESS LOANS - APPROVED

May's Building, 377 University Avenue

May's Building was built in 1920 and has three floors with a total 18,542 finished sq ft. There are five store fronts on the main level with the remaining units on the second floor. Tenants include May's Market, Thai Café, Liberty Tax, Hmong American Partnership/Asian Economic Development Association, University Home Health, a massage and a hair salon.

Corridors of Opportunity Policy Board DATE: 10.24.12 ITEM #:

The building is located at the intersection of Western and University Avenues (Western Avenue Green Line station) and is across from the historic Old Home building and a few

blocks west of The State Capitol. The purpose of the loan is to improve and increase the value of the property. The owner will add new signage, paint, doors, windows, lighting, awning to the south and west sides of the building. The improvements to the building will reflect the vision of



the Little Mekong District.

NDC is providing a \$50,000 COO loan and \$60,000 façade grant. In addition, the City of Saint Paul awarded May's Building a \$20,000 parking lot improvement grant.

A-1 Vacuum Cleaner & Appliance Co., Inc, 666 University Avenue

A-1 Vacuum Cleaner & Appliance Company is a family owned business that has been located on University Avenue since 1952. The building is near the Dale Street Green Line station. Loan funds will be used to replace the HVAC system, refinish the roof, add new front entry doors, signage, awning and lighting to the north and west end of the building, and install a



new garage door with a conveyor belt in the rear to support shipping and receiving.

Corridors of Opportunity Policy Board DATE: 10.24.12 ITEM #:

City of Saint Paul recently resurfaced and landscaped the surround areas of the parking lot that is being shared by A-1 Vacuum and Shuang Hur grocery. NDC is providing a \$10,000 façade grant and a \$50,000 loan.

X-Treme Beauty Salon, 500 North Dale Street

X-Treme Beauty Salon is moving into a 1,225 sq ft space at the Frogtown Square development at the Dale Street Green Line station. This salon will complement the Grooming House barber shop which caters predominantly to men. X-Treme Beauty Salon will rent the stations to independent



contractors. \$20,000 of NDC loan funds will be used to support the build out of the space



Ha Tien Grocery Store, 353 University Avenue

The Ha Tien grocery is an 8,000 sq. foot grocery and deli located in an architecturally distinctive building at 353 University Avenue near the Western Avenue Central Corridor LRT station. Funds will be used to renovate and redesign the store for better navigation, aisle spacing and an overall positive customer experience as well as purchase new energy efficient equipment and HVAC systems. This project is also in the Little Mekong District. NDC is looking to make a \$200,000 loan to the owner and a \$30,000 façade grant.



Attachment E U7 FY2012 End of Year Report

U7 FY2012 End of Year Report

University Avenue Business Preparation Collaborative (U7)

FY2012

The report covers the U7 Project's accomplishments between April 1, 2011 to March 31, 2012. The U7 Project is support by the Central Corridors Funders Collaborative, The F.R. Bigelow Foundation, The Saint Paul Foundation and Living Cities.

Members of the U7 Collaborative: African Economic Development Solutions, Aurora St. Anthony NDC, Greater Frogtown CDC, Metropolitan Consortium of Community Developers, Neighborhood Development Center and Sparc.

Overview of U7 Project FY2012 Accomplishments

In the last 12 months there has been a large focus by U7 on conducting forgivable loan outreach and provide bookkeeping and accounting services to 51 business in the first major area of light-rail construction along University Avenue, Segment 1. In addition, U7 continued to provide its full menu of services to an additional 100+ small businesses from Syndicate to Rice Street, Lowertown and Dowtown St. Paul.

Within the Segment 1 area, U7 Staff, consultants, interns and volunteers worked one-on-one with 51 small business owners; 25 of which successfully applied for the Ready for Rail Forgivable Loan. U7 provided extensive services and resources to those 51 business owners, totaling 1548.8 hours of technical assistance, material production and coaching. Specific examples include assistance with bookkeeping, accounting, cash-flow projections, preparing financial statements, legal, logo development, branding, interior design, window signage, pre-façade improvement work, city issues, construction issues, marketing, social media, securing catering opportunities for restaurants, assisting with forgivable loan applications, media press and promotions. In addition, U7 staff engaged several businesses in the Discover the Central Corridor marketing efforts, promoting a coupon book, loyalty cards and other events.

For the remainder of the Central Corridor in St. Paul, U7 served over 100 businesses with is full menu of services, which in FY2012 included better Web 2.0 services such as social media outlets and a greatly improved website product, and improved marketing services.

In total, the U7 Project provided a total of 3,177 hours of technical assistance, guidance, coaching and consulting to St. Paul business along the corridor.

U7 Project 12 Month Accomplishments

From April 1, 2011 to March 31, 2012, the U7 Staff, NDC staff and NDC Consultants provided one-on-one technical assistance to a total of 160+ clients (which does not include Rondo Library BRC numbers served). Below is the breakdown of results - showing the variety and intensity of business support services and resources being provided to small business owners by the U7 Project staff, U7 Volunteers, U7 Interns, NDC Staff, and NDC/U7 Consultants.

<u>Rondo Library NDC Workshops:</u> There were approximately **50 workshops** provided with over **300 entrepreneurs** in attendance. Workshop topics included: creative marketing techniques, customer services, demographics now, internet marketing, understanding basic accounting and a special workshop especially focused on University Avenue businesses – Surviving and Thriving in Tough Times.

<u>One-on-One Technical Assistance:</u> U7 Staff, NDC Staff and NDC Consultants provided 3720.5 hours of technical assistance to 160+ businesses and entrepreneurs on University Avenue (TA hours include the hours provided by the U7 Graphic Designer

and the U7 Project Manager). The no-cost to low-cost services provided to small businesses included:

- a) General Business Management
- b) Marketing and Market Research
- c) Financial Health Consultations; Cash flow projections
- d) Record-Keeping and Accounting and Training
- e) Business Planning and Research
- f) Retail, Grocery and Salon Business Management
- g) Computer Training
- h) Assistance with contractors and bids
- i) Creation of data management systems; inventory list, customer contact list, point of sales systems
- j) Industry and Demographic/Market Analysis
- k) Training in Web 2.0 and website content management.

<u>Results Driven Marketing:</u> Since April 1, 2011, the U7 design staff, design interns, and design consultants combined have created **28 logos**, **53 business cards**, **15 websites** and **200+ other design or interactive marketing pieces** for University Avenue small business owners.

- a) Creation of Website and Web 2.0 presence
- b) Marketing plan assistance
- c) Social media presence
- d) Direct marketing to customers
- e) Creation of brand identity systems, and other print and web based materials

<u>Financial Health Consultations:</u> To date, **42 University Avenue businesses participated in an intense financial health consultations** performed by U7 Small Business Consultants and U7 Consultants. The services provided have been mainly assisting owners with cash flow analysis, inventory, tracking of sales, forecasting and putting savings plans in place.

<u>U7 and NDC Loan Activity:</u> Since April 1, 2011, 11 Loans have been approved and closed to University Avenue businesses, with the total amount financed being \$186,394. The loan applications received have been much greater, however not all applicants move to the approval process. For those applications that are not "ready" for financing the applicants are provided with technical assistance, training and one-on-one consultation to strengthen the applicants request.

<u>Matching Marketing Grants:</u> The total dollars required to launch the small business marketing matching grant program is yet to be retained; however, U7 staff have provided **56+ matching grants to 36 small businesses**. The grants were used to offset the cost of printing, signage costs, and marketing activities. The marketing grants are 50% of the total cost of a project. The maximum a business can receive for a production job is \$200 dollars.

<u>Matching Façade Grants:</u> The total dollars required to launch the small business façade matching have been retained; the Façade Improvement Committee approved five façade grants in FY2012.

Entrepreneurship Training: One avenue of the work that has been a bright spot for NDC and U7 is the work of the U7 staff in getting University Avenue businesses enrolled in the NDC Entrepreneurship Training Class. Two more U7 Clients (Xtreme Beauty, Unidale Tax,), are due to graduate from the spring course. U7 staff and NDC staff are very excited about existing business owners becoming NDC graduates and fully engaging in the process.

<u>Marketing of the U7 Project</u>: The U7 Project designed effective marketing web and printed materials, created and launched the U7 website (universityseven.org); and were mentioned in 16 press articles, news stories and has increased in social media presence in FY2012. The U7 staff also presented information about U7 for several audiences and at many events that include:

- a) University Avenue Business Association Events
- b) Asian Economic Development Association Events
- c) District 7 meetings
- d) Business Resources Collaborative meetings and events
- e) Living Cities meetings
- f) 8 Tours of the Central Corridor for funders, non-profits and conferences
- g) Several presentations to local non-profit groups that serve local businesses and homeowners

U7 by the Numbers

The following two tables quickly provide an update on U7 performance to date. The first table [Table 1] lists out the project management activities NDC, the Host Organization, and the U7 Partners have accomplished thus far, according to the goals/task listed in the FY2012 U7 Work Plan. The second table [Table 2] demonstrates U7's status on the small business services provided along with noting FY2012 intended goals per activity. We believe each table provides the full picture of U7 accomplishments to date.

Table 1

Table 1 U7 Year 3 Project Development Activities	U7 Goals per Activity April 1, 2011 to March 31, 2012 12 Months	12 month Results April 1, 2011 to March 31, 2012
Management of Project Structures, Programs and Administrative Procedures	Coordinate quarterly U7 Board Meetings (agenda/minutes)	Established & On going
	Secure Interns (Graphic Design, Database, Web, and Financial Health Specialists)	Established & On going
	Yearly Monitor & Update U7 Work Plan	Established & On going
	Monitor & Oversight of U7 Project Budget	Established & On going
	Develop and Distribute U7 Marketing Materials	Established & On going
	Establish regular U7 Staff Meeting schedule (weekly workorders)	Established & On going
	Establish Networks o Business Resource Collaborative o FRAN o Met-Council o City of St. Paul o Corridors of Opportunity Senior Staff Membership o Corridors of Opportunity Policy Board Membership o Asian Economic Development Association o Starling Project o World Cultural Heritage District o Little Mekong District o Irrigate o Corridor-wide Marketing efforts	Established & On going
	Create and implement strategies to attract FREE press	On-goingm- over 16 various mentions in press/news stories
	Create and Distribute Legislative Materials (handouts)	No longer relevant
	Conduction outreach and providing Ready for Rail Packets to University Ave. small businesses	Completed and conducting follow-ups
	Coordinate regular U7 Leadership Team meeting monthly	No longer necessary

Establishing a Façade Matching Grant	On-going
program that is a 4:1match in partnership	011-90119
with U7 Member Organizations	

Table 2

U7 Year 3 FY2012 Small Business Support & Resource Activities	U7 Year 3 Goals per Activity FY2012 April 1 to March 31, 2012 12 Month Goals	U7 Year 3 Accomplishments FY2012 April 1, 2011 to March 31, 2012 12 month Results
Loans to Small Businesses	Goal: 30 loans worked on with 20 loans approved and closed	11 Loans Approved and Closed in 2012 25 Loans Approved and Closed since April 1, 2009 Total amount of Loan dollars provided in 2012 \$186.394 Total amount of Loan dollars provided since April 1, 2009 \$455,224
Matching Grants to Small Businesses	Goal: 20 marketing matching grants provided Goal: 5 matching façade grants provided	56 marketing grants provided for a total of \$3,900 5 additional façade grants approved for FY2013 completion.
One-on-One Technical Assistance (TA)	Goal: Provide base-level one-on- one TA to100 small businesses Goal: Provide Professional one- one one TA to100 businesses The yearly goal for one-on-one technical assistance directly to	161 business and entrepreneurs provided with base level TA FY2012 87 business provided with Professional-level TA (Results Driven Marketing) for FY2010 (to date) Since April 1, 2009 – 131 Total Clients Served (includes BRC numbers) FY2012 Total: 3720.5 of TA hours provided Since April 1, 2009 – Total of 7620.9 of TA hours

Small Workshops	Business	. 30	O Workshops provided with OO entrepreneurs in ttendance
		14	nce April 1, 2009 to present 40 workshops conducted with 16 attendees
Business Center	Resource	utilize the BRC workshops It er vis	nce BRC opened June 2009 has assisted 39 ntrepreneurs- with over 62 sits and 80.5 hours of echnical assistance provided. he BRC was not in full peration in FY2012

Attachment F Business Marketing Program Progress Report

Central Corridor/Green Line Business Marketing Progress Report from Mod and Company December 2012

Branding, Creative Development, Media

- Continued business feature advertising campaign including
 - Digi billboards: 2 boards, 15 businesses (these are on 2 week rotations now & we usually have 7-8 businesses/rotation)
 - o Poster billboard (on University & Transfer Rd): promoting holiday shopping on the Green Line
 - o Bus sides: 35 'units', 8 businesses
- Ads in Asian American Press (2), Nguoi Viet (2), Park Bugle, 2 City Pages inserts, Northeaster, The Villager, The Voice, Downtown Voice, Hmong Times, Community Reporter, Where Magazine.
- Profiled & photographed 79 businesses as of 12/31/12, up 5 from last update.
- Radio station sponsor: LOVE 105, an all holiday music station during the month of December, was
 co-sponsored by 'On the Green Line' giving us commercials, sponsor mentions by DJs & online
 presence on the station's website
- Go Green Friday: maybe mention that we have been promoting different lunch locations each Friday, full list on the website

Public Relations, Traditional Media Outreach, Content and Messaging

- Created summary article of Green Line marketing communications, to-date, for Central Corridor Funders Collaborative newsletter: http://www.funderscollaborative.org/CCFC_News/green-line-business-marketing-campaign-positive-start
- Follow-up media relations outreach for Go Green Saturday
- Announced/distributed new Green Line Visitors' Guide to news media
- Announced/promoted Mayor Chris Coleman holiday tour of Green Line businesses
- Created billboard ad copy and LOVE 105 promo copy
- Ongoing outreach to media regularly covering Green Line/Central Corridor

Social Media

- 2,667 Likes (2,506 Likes as of Dec. 31, 2012; up 6% from Nov.)
- Demographic trends female: 64% vs. 34%
- Page views: 880 (down from 2,276 in Nov.)
- Unique visitors: 466 (down from 1,043 in Nov.)
- Most popular posts (Reach; other than sponsored stories)
 - Great news from the Met Council! (1,065 impressions)
 - TOMORROW: Join us for Go Green Fridays at Flamingo Restaurant (898 impressions)
 - Who's ready for lunch? Head over to Flamingo Restaurant... (729 impressions)

Facebook ads

- The Wienery (sponsored story targeting Mpls/St Paul)
 - o 385 likes
 - o 35 comments
 - o 1 share
 - o 387,914 impressions
 - o 1,439 clicks
 - o .371% click-thru rate
 - o \$.21 Average amount per click
 - o Total spend: \$300
 - o Page likes: 68
- Succotash (sponsored story targeting Mpls/St Paul)
 - o 177 likes
 - o 19 comments
 - o 1 share
 - o 620,442 impressions
 - o 767 clicks
 - o .124% click-thru rate
 - o \$.39 average amount per click
 - o Total spend: \$300
 - o Page likes: 42
 - Ngon Bistro (sponsored story targeting Mpls/St Paul)
 - o 523 likes
 - o 40 comments
 - o 12 shares
 - o 457,296 impressions
 - o 1,093 clicks
 - o .239% click-thru rate
 - \$.27 average amount per click
 - o Total spend: \$300
 - o Page likes: 73

Attachment G Outreach Coordinators



Updated: January 2013

Minneapolis - Downtown to Emerald

New Stations: West Bank, East Bank, Stadium Village, Prospect Park

St. Paul - Emerald to I-94

Stations: Westgate, Raymond Ave, Fairview Ave, Snelling Ave, Hamline Ave, Lexington Pkwy, Victoria St, Dale St, Western Ave, Capitol/Rice, Robert St

Downtown St. Paul - I-94 to Lowertown

Stations: 10th St, Central, Union Depot



Jessica Hill

Minneapolis

(651) 602-1840 Jessica.Hill@MetroTransit.org



Nkongo Cigolo

St. Paul University Ave/Capitol Area

(651) 602-1559 Nkongo.Cigolo@MetroTransit.org



Dana Happel

Downtown St. Paul

(651) 602-1954 Dana. Happel@MetroTransit.org

